

Buletin Statistik Perdagangan Luar Negeri  
*Foreign Trade Statistical Bulletin*

## **EKSPOR /EXPORTS**

ISSN : 0216-5775

No. Publikasi / *Publication Number* : 06110.

Katalog BPS / *BPS Catalogue*: 8202002

Ukuran Buku / *Book Size* : 21 Cm X 29 Cm

Jumlah Halaman / *Total Pages* : 149 Halaman / *Pages*

Naskah / *Manuscript* :

Bagian Statistik Ekspor

*Export Statistics Division*

Gambar Kulit / *Cover Design* :

Bagian Statistik Ekspor

*Export Statistics Division*

Diterbitkan oleh / *Published by* :

Badan Pusat Statistik, Jakarta - Indonesia

*CBS, Indonesia*

Dicetak oleh / *Printed by* :

CV Marshadito Intan Prima

Boleh dikutip dengan menyebut sumbernya

*May be cited with reference to the source*

<https://www.bps.go.id>

## KATA PENGANTAR

Buletin Statistik Perdagangan Luar Negeri Ekspor yang diterbitkan secara bulanan memuat data ekspor menurut sektor, Perkembangan ekspor komoditi pertanian, Perkembangan ekspor komoditi industri, Perkembangan ekspor komoditi pertambangan dan Perkembangan ekspor Indonesia menurut komoditi dan negara tujuan secara kumulatif dari Januari sampai bulan berjalan.

Buletin ini juga menyajikan ulasan singkat tentang perbandingan, pertumbuhan dan peranan serta data pokok yang cukup menonjol atau yang mengalami perubahan yang signifikan. Diharapkan dengan adanya informasi semacam ini, para pengguna data ekspor dapat melihat dan mengikuti perkembangan ekspor secara garis besar.

Kepada para pengguna data, saran dan kritik yang bersifat konstruktif demi penyempurnaan publikasi ini, sangat diharapkan. Dengan demikian usaha BPS untuk meningkatkan pelayanan dan pemasyarakatan statistik (khususnya data Statistik Ekspor) dapat dilaksanakan secara baik dan berkesinambungan.

Jakarta, November 2009  
BADAN PUSAT STATISTIK  
KEPALA,

**DR. Rusman Heriawan**

NIP. 340003999

## **ISI / CONTENT**

Halaman / Page

Kata Pengantar / <i>Preface</i> .....	iii
Isi / <i>Content</i> .....	iv
Ringkasan / <i>Highlight</i> .....	v - xiv

### **Jilid / Volume**

Tabel 1. Ringkasan Perkembangan Ekspor Indonesia .....	1
Tabel 2. Perkembangan Ekspor Komoditi Pertanian .....	1
Tabel 3. Perkembangan Ekspor Komoditi Industri .....	2
Tabel 4. Perkembangan Ekspor Komoditi Pertambangan .....	4
Tabel 5. Perkembangan Ekspor Indonesia Menurut Komoditi dan Negara Tujuan .....	5


## RINGKASAN

Ekspor Indonesia pada periode Januari - Agustus 2009 mencapai nilai US\$ 70 301,3 juta dengan volume 221 291,8 ribu ton, yang terdiri dari US\$ 10 316,9 juta hasil ekspor minyak dan gas bumi dan US\$ 59 984,4 juta hasil ekspor komoditi non migas.

Dibandingkan periode yang sama tahun 2008, nilai ekspor turun US\$ 25 089,8 juta, karena adanya penurunan ekspor non migas senilai US\$ 13 474,0 juta, dan dari kelompok migas juga mengalami penurunan sebesar US\$ 11 615,8 juta atau

turun 52,96 persen dibanding periode yang sama tahun sebelumnya. Dengan demikian, diperlihatkan bahwa penerimaan dari sektor migas masih bisa diharapkan, karena perkembangan harga di pasaran internasional menunjukkan perkembangan yang fluktuatif. Bulan Agustus 2009 harga minyak mentah Indonesia US\$ 72,47 per barelnya, turun sebesar US\$ 43,09 per barel dibandingkan bulan Agustus 2008.

Grafik 1 : PERBANDINGAN NILAI EKSPOR INDONESIA PADA JANUARI-AGUSTUS 2008 & 2009

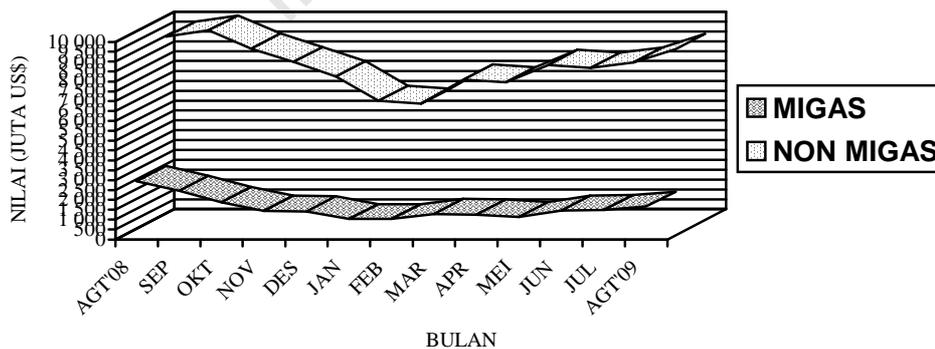


Pada Grafik 1 ditampilkan perbandingan nilai ekspor selama Periode Januari - Agustus 2008 dan 2009. Sedangkan trend perkembangannya dari bulan Agustus 2008 sampai dengan Agustus 2009 disajikan pada Grafik 2, 3, dan 4. Nilai ekspor kelompok migas pada Januari - Agustus 2008 senilai US\$ 21 932,7 juta yang terdiri dari minyak mentah, hasil minyak dan gas masing-masing senilai US\$ 9 880,0 juta, US\$ 2 556,5 juta, dan US\$ 9 496,2 juta. Sedangkan pada Januari - Agustus 2009

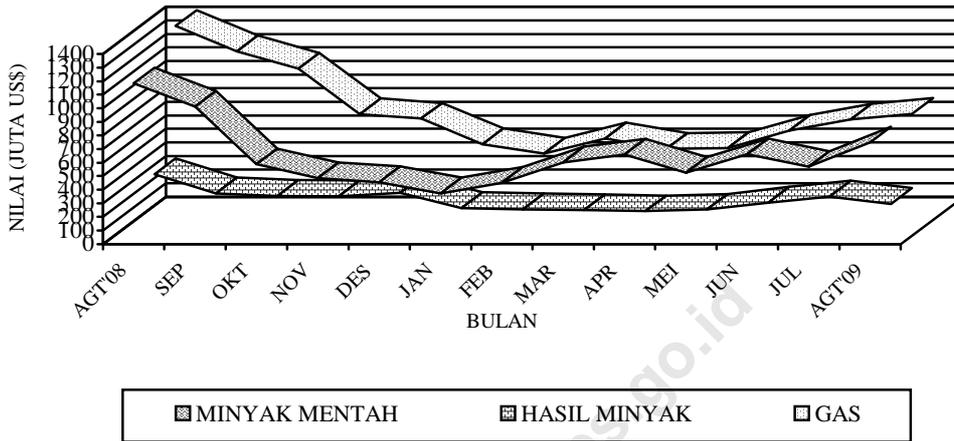
nilai untuk kelompok migas masing-masing sebesar US\$ 4 589,0 juta, US\$ 1 284,0 juta dan US\$ 4 443,9 juta.

Nilai ekspor untuk kelompok non migas yang terdiri dari hasil pertanian, industri serta hasil tambang dan lainnya pada bulan Januari - Agustus 2008 masing-masing US\$ 3 066,7 juta, US\$ 60 831,4 juta, dan US\$ 9 560,4 juta. Sementara itu pada periode Januari - Agustus 2009 masing-masing mencapai US\$ 2 774,5 juta, US\$ 45 566,3 juta, dan US\$ 11 643,7 juta.

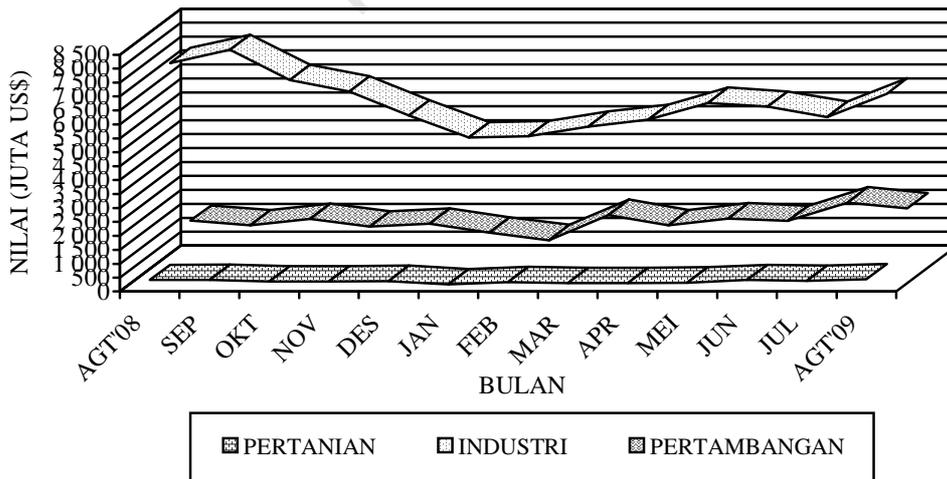
**Grafik 2 : PERKEMBANGAN NILAI EKSPOR MIGAS DAN NON MIGAS SELAMA AGUSTUS 2008 SAMPAI DENGAN AGUSTUS 2009**



**Grafik 3 : PERKEMBANGAN NILAI EKSPOR KOMODITI MIGAS  
SELAMA AGUSTUS 2008 SAMPAI DENGAN AGUSTUS 2009**



**Grafik 4 : PERKEMBANGAN NILAI EKSPOR KOMODITI NON MIGAS  
SELAMA AGUSTUS 2008 SAMPAI DENGAN AGUSTUS 2009**



**Tabel A. RINGKASAN EKSPOR NON MIGAS INDONESIA  
(JUTA US\$)**

<b>Tahun dan Bulan</b>	<b>Hasil sektor pertanian</b>	<b>Hasil sektor industri</b>	<b>Hasil sektor tambang</b>	<b>Total</b>
<b>[1]</b>	<b>[2]</b>	<b>[3]</b>	<b>[4]</b>	<b>[6]</b>
2007				
Juli	368,1	6 655,7	1 189,6	8 213,3
Agustus	336,4	6 516,0	887,9	7 740,3
September	344,9	6 202,8	889,8	7 437,5
Oktober	285,3	7 030,7	1 003,0	8 318,9
November	371,5	6 504,8	860,7	7 737,0
Desember	372,5	7 205,7	846,7	8 425,0
2008				
Januari	318,8	7 609,5	1 019,5	8 947,7
Februari	306,5	6 930,2	927,6	8 164,5
Maret	334,0	7 870,6	1 037,1	9 241,7
April	376,5	6 861,3	1 202,8	8 440,5
Mei	404,2	8 041,7	1 238,9	9 684,7
Juni	459,2	8 162,3	1 201,9	9 823,5
Juli	450,2	7 707,8	1 487,2	9 645,3
Agustus	417,3	7 647,9	1 445,3	9 510,5
September	423,0	8 118,6	1 280,1	9 821,7
Oktober	358,4	7 038,7	1 507,3	8 904,4
November	359,8	6 631,2	1 229,2	8 220,1
Desember	376,7	5 773,7	1 339,2	7 489,6
2009				
Januari	261,6	4 977,6	1 015,3	6 254,6
Februari	339,5	5 022,4	748,0	6 109,8
Maret	307,8	5 373,4	1 651,9	7 333,2
April	307,7	5 614,4	1 278,0	7 200,0
Mei	322,3	6 220,5	1 529,2	8 072,1
Juni	413,2	6 081,5	1 434,7	7 929,3
Juli	379,0	5 720,3	2 096,0	8 195,3
Agustus	443,4	6 556,2	1 890,6	8 890,1

Dipandang dari negara tujuan ekspor (Tabel B), pada bulan Agustus 2009 kelompok migas yang ditujukan ke kawasan Asia Timur dan Asia Selatan & Tenggara masing-masing sebesar US\$ 1 136,2 juta dan sebesar US\$ 335,8 juta memperlihatkan penurunan dibanding tahun 2008. Negara yang memperlihatkan penurunan ekspor kelompok migas adalah Jepang dengan persentase penurunan sebesar 51,15 persen, Cina dengan persentase penurunan sebesar

55,67 persen dan Singapura dengan persentase penurunan sebesar 70,92 persen, sedangkan negara yang memperlihatkan peningkatan dibanding tahun 2008 adalah Muangthai dan Malaysia dengan persentase peningkatan sebesar 195,31 persen dan 272,84 persen. Dari Tabel B juga terlihat bahwa ekspor komoditi migas pada bulan Agustus 2009 menunjukkan penurunan menjadi US\$ 1 653,6 juta.

**Tabel B : Perkembangan Ekspor Migas & Non Migas Indonesia Menurut Negara Tujuan, Agustus 2008 & Agustus 2009 (Juta US\$)**

Kawasan Negara Ekspor	Migas			Non Migas		
	Agustus 2008	Agustus 2009	Perubahan (%)	Agustus 2008	Agustus 2009	Perubahan (%)
• <b>Asia Timur</b>	2 241,7	1 136,2	-49,31	2 793,5	2 730,9	-2,24
- Jepang	1 367,5	668,0	-51,15	1 289,8	1 031,8	-20,00
- China	486,5	215,7	-55,67	659,4	797,7	20,98
• <b>Asia Selatan &amp; Tenggara</b>	365,0	335,8	-8,00	2 846,5	2 719,6	-4,46
- Muangthai	44,1	130,3	195,31	309,0	251,1	-18,74
- Singapura	280,8	81,6	-70,92	869,4	662,1	-23,84
- Philipina	0,7	0,3	-64,35	201,8	189,1	-6,31
- Malaysia	31,7	118,0	272,84	524,0	536,8	2,44
• <b>Asia Barat</b>	3,2	0,0	-100,00	515,7	353,7	-31,41
• <b>Afrika</b>	0,0	0,0	-	285,1	285,6	0,18
• <b>Australia &amp; Oseania</b>	221,1	129,5	-41,43	271,6	168,3	-38,03
• <b>Amerika Utara</b>	85,8	48,6	-43,38	1 155,4	995,2	-13,86
- Amerika Serikat	85,8	48,6	-43,38	1 092,5	941,1	-13,86
• <b>Amerika Tengah &amp; Selatan</b>	0,0	0,0	-	224,5	232,3	3,47
• <b>Eropa Barat</b>	39,5	3,5	-91,04	1 212,8	1 291,1	6,46
• <b>Eropa Timur</b>	0,1	0,0	-100,00	205,5	113,5	-44,78
<b>Total Ekspor</b>	<b>2 956,3</b>	<b>1 653,6</b>	<b>-44,06</b>	<b>9 510,5</b>	<b>8 890,1</b>	<b>-6,52</b>

Pada kelompok non migas nilai ekspor juga mengalami penurunan hingga mencapai US\$ 8 890,1 juta.

Pada tabel 1 disajikan ekspor menurut sektor. Disini terlihat bahwa perolehan devisa terbesar pada periode Januari - Agustus 2009 berasal dari sektor industri dengan nilai US\$ 45 566,3 juta atau sekitar 64,82 persen dari total ekspor, sedangkan pada periode Januari - Agustus 2008 juga berasal dari sektor industri dengan nilai US\$ 60 831,4 juta atau sekitar 63,77 persen dari total ekspor. Dibandingkan periode yang sama tahun sebelumnya, sektor industri mengalami penurunan 25,09 persen.

Pada tabel 2 disajikan perkembangan ekspor komoditi hasil pertanian, selama periode Januari - Agustus 2009, komoditi andalan sektor pertanian antara lain biji coklat dengan nilai US\$ 636,8 juta (22,95 persen); kopi dengan nilai US\$ 573,1 juta (20,66 persen); udang segar/beku dengan nilai US\$ 517,7 juta (18,66 persen); ikan dan lain-lain dengan nilai US\$ 405,1 juta (14,60 persen); rempah-rempah dengan nilai US\$ 148,1 juta (5,34 persen); teh dengan nilai US\$ 94,5 juta (3,41 persen); buah-buahan dengan nilai US\$ 75,3 juta (2,71 persen); tembakau dengan nilai US\$ 69,4 juta (2,50 persen); bahan nabati lainnya dengan nilai US\$ 54,9 juta (1,98 persen);

sayur-sayuran dengan nilai US\$ 26,0 juta (0,94 persen).

Pada tabel 3 disajikan perkembangan ekspor komoditi hasil industri, selama periode Januari - Agustus 2009, komoditi andalan sektor industri antara lain minyak nabati dengan nilai US\$ 6 859,9 juta (15,05 persen); tekstil dengan nilai US\$ 6 235,6 juta (13,68 persen); alat listrik, ukur, fotografi, dll dengan nilai US\$ 5 284,3 juta (11,60 persen); barang dari logam tidak mulia dengan nilai US\$ 3 968,6 juta (8,71 persen); karet alam olahan dengan nilai US\$ 2 923,4 juta (6,42 persen); kertas dan barang dari kertas dengan nilai US\$ 2 171,5 juta (4,77 persen); makanan olahan dengan nilai US\$ 1 841,5 juta (4,04 persen); kayu olahan dengan nilai US\$ 1 412,6 juta (3,10 persen); bahan kimia dengan nilai US\$ 1 146,6 juta (2,52 persen); meubel dan bagian-bagiannya dengan nilai US\$ 1 094,7 juta (2,40 persen).

Pada tabel 4 disajikan perkembangan ekspor komoditi hasil pertambangan, selama periode Januari - Agustus 2009, komoditi andalan sektor pertambangan antara lain batu bara dengan nilai US\$ 8 196,8 juta (70,40 persen) dan biji tembaga dengan nilai US\$ 3 033,8 juta (26,06 persen). Ekspor batu bara mengalami peningkatan 26,56 persen dibanding periode yang sama tahun

sebelumnya, demikian juga biji tembaga mengalami peningkatan 34,69 persen dibanding periode yang sama tahun sebelumnya.

Perkembangan ekspor Indonesia menurut komoditi dan negara tujuan yang disajikan pada Tabel 5, memperlihatkan bahwa ekspor selama ini lebih banyak bertumpu pada 15 komoditi utama, (ringkasan disajikan pada Tabel C yang diurut menurut nilai ekspor). Lima belas komoditi tersebut pada periode Januari - Agustus 2009 menyumbang sekitar 64,05 persen dari ekspor non migas.

Batu bara mempunyai nilai US\$ 8 196,8 juta, naik US\$ 1 720,0 juta dari tahun lalu, komoditi ini menyumbang sekitar 13,66 persen ekspor non migas nasional pada periode Januari - Agustus 2009. Nilai ekspor barang dari minyak kelapa sawit selama periode Januari - Agustus 2009 turun US\$ 2 541,7 juta menjadi US\$ 5 943,9 juta.

Pada periode Januari - Agustus 2009 nilai ekspor pakaian jadi sebesar US\$ 3 935,1 juta, yang turun dibanding tahun lalu sebesar US\$ 203,1 juta atau turun sekitar 4,91 persen. Komoditi biji tembaga diekspor dengan nilai US\$ 3 033,8 juta atau 5,06 persen, alat listrik diekspor dengan nilai

US\$ 2 832,9 juta atau sekitar 4,72 persen dari perolehan devisa non migas.

Selama periode Januari - Agustus 2009, kertas dan barang dari kertas nilai ekspornya mencapai US\$ 2 171,5 juta, sedangkan tahun sebelumnya senilai US\$ 2 624,0 juta, atau terjadi penurunan sekitar US\$ 452,5 juta (17,25 persen). Audio visual nilai ekspornya naik US\$ 424,5 juta (24,48 persen) menjadi US\$ 2 158,4 juta.

Perolehan devisa dari pada periode Januari - Agustus 2009 crumb rubber diekspor dengan nilai US\$ 1 770,2 juta atau sekitar 2,95 persen dari kelompok non migas. pada periode Januari - Agustus 2009 tekstil lainnya diekspor dengan nilai US\$ 1 524,2 juta, sedangkan tahun sebelumnya US\$ 1 896,3 juta.

Besi/baja nilai ekspornya turun US\$ 834,4 juta menjadi US\$ 1 338,2 juta. Sedangkan nilai ekspor tembaga dalam periode Januari - Agustus 2009 turun 23,20 persen menjadi US\$ 1 235,9 juta. Alas kaki (kulit, karet dan kanvas) nilai ekspornya turun US\$ 75,0 juta menjadi US\$ 1 182,5 juta. Damar tiruan bahan plastik nilai ekspornya turun US\$ 320,4 juta menjadi US\$ 1 142,9 juta. Barang dari karet nilai ekspornya naik US\$ 18,0 juta menjadi US\$ 1 031,9 juta. Meubel dan bagian-bagiannya dari bahan lainnya nilai

eksportnya turun US\$ 195,7 juta menjadi US\$ 923,1 juta.

**Tabel C : Ekspor Utama Barang Bukan Migas  
Periode Januari - Agustus, 2008 dan 2009**

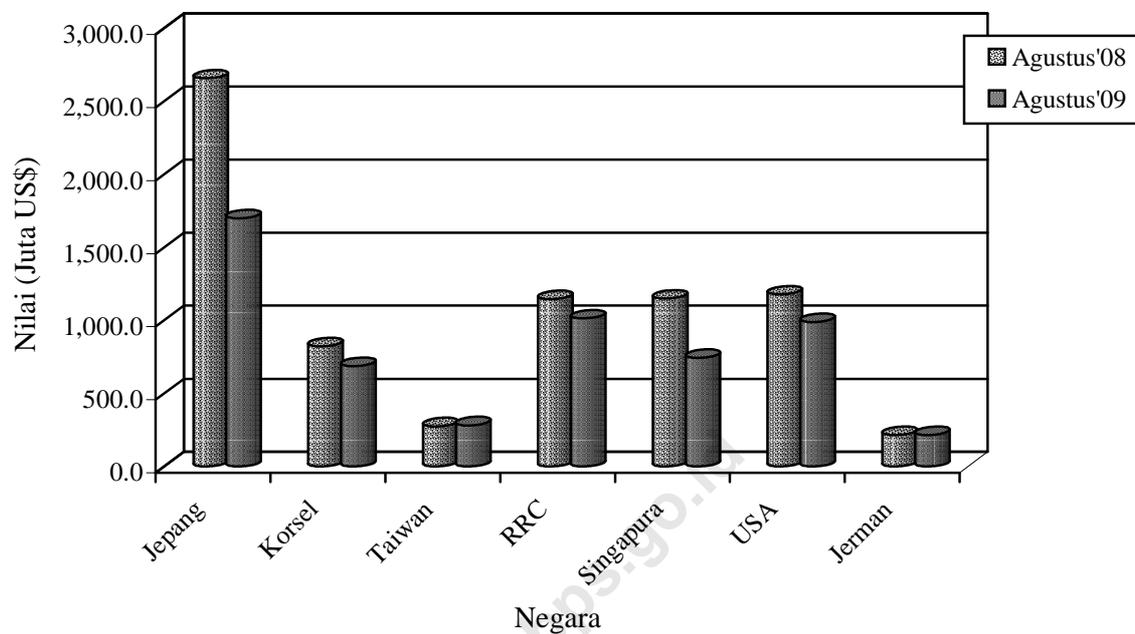
HS	Nilai FOB (Juta US\$)		Perubahan		% Peran 2009 (Terhadap Non Migas)
	2008	2009	Absolut	Persen	
Batu Bara	6 476,9	8 196,8	1 720,0	26,56	13,66
Minyak kelapa sawit	8 485,6	5 943,9	-2 541,7	-29,95	9,91
Pakaian Jadi	4 138,2	3 935,1	-203,1	-4,91	6,56
Biji Tembaga	2 252,5	3 033,8	781,3	34,69	5,06
Alat Listrik	3 439,2	2 832,9	-606,3	-17,63	4,72
Kertas dan barang dari Kertas	2 624,0	2 171,5	-452,5	-17,25	3,62
Audio Visual	1 733,9	2 158,4	424,5	24,48	3,60
Crumb Rubber	3 995,9	1 770,2	-2 225,6	-55,70	2,95
Textil lainnya	1 896,3	1 524,2	-372,1	-19,62	2,54
Besi/baja	2 172,7	1 338,2	-834,4	-38,41	2,23
Tembaga)	1 609,3	1 235,9	-373,3	-23,20	2,06
Alas Kaki (Kulit,Karet dan Kanvas	1 257,5	1 182,5	-75,0	-5,97	1,97
Damar Tiruan, Bahan Plastik	1 463,3	1 142,9	-320,4	-21,89	1,91
Barang dari karet	1 013,9	1 031,9	18,0	1,77	1,72
Meubel dan bagian-bagiannya dari bahan lainnya	1 118,8	923,1	-195,7	-17,49	1,54
<b>Total Komoditi Utama</b>	<b>43 677,8</b>	<b>38 421,4</b>	<b>-5 256,5</b>	<b>-12,03</b>	<b>64,05</b>

Nilai ekspor periode Januari - Agustus 2009, menurut negara kelompok ekonomi, ke kelompok negara APEC adalah yang terbesar yaitu mencapai 70,91 persen dari total ekspor yaitu US\$ 49 851,4 juta, ke ASEAN sebesar US\$ 14 076,3 juta dan ke NAFTA sebesar US\$ 7 520,6 juta. Sementara nilai ekspor ke Uni Eropa sebesar 12,23 persen (US\$ 8 596,2 juta) dan ke Timur Tengah sebesar 3,69 persen (US\$ 2 592,9 juta). Ditinjau dari perkembangannya, nilai ekspor ke negara-negara APEC turun 28,97 persen dibanding keadaan tahun 2008 yang diikuti oleh penurunan ekspor menuju Jepang sebesar 41,69 persen, menuju ASEAN sebesar 26,39 persen, menuju NAFTA sebesar 21,72 persen dan ke Korea Selatan turun sebesar 34,77 persen

Nilai ekspor periode Januari - Agustus 2009, menuju tujuh negara tujuan utama yaitu Jepang, Korea Selatan, Taiwan, RR China, Singapura, Amerika dan Jerman mencapai sebesar US\$ 38 708,8 juta atau sekitar 55,06 persen dari total ekspor. Dibandingkan periode tahun sebelumnya nilai ini turun US\$ 17 741,6 juta atau sekitar 31,43 persen.

Selain tujuh negara tujuan utama di atas, negara tujuan yang membeli produk nasional di atas US\$ 100 juta pada bulan Agustus 2009 antara lain Hongkong, Malaysia dan Australia masing-masing dengan nilai US\$ 179,8 juta, US\$ 654,8 juta dan US\$ 260,2 juta. Sedangkan dari kawasan Eropa antara lain ke Belanda dan Inggris masing-masing dengan nilai US\$ 330,4 juta dan US\$ 130,1 juta.

**Grafik 5: EKSPOR INDONESIA MENURUT NEGARA TUJUAN UTAMA BULAN AGUSTUS 2008 & 2009**



Perbandingan nilai ekspor bulan Agustus 2008 dan 2009 ke beberapa negara tertentu disajikan pada Grafik 5.

TABEL 1. RINGKASAN PERKEMBANGAN EKSPOR INDONESIA

JENIS BARANG	BERAT BERSIH (RIBU TON)		PERUB	NILAI FOB (JUTA US \$)		PERUB
	JAN-AGT 2008	JAN-AGT 2009	%	JAN-AGT 2008	JAN-AGT 2009	%
	(1)	(2)	(3)	(4)	(5)	(6)
<b>Total Ekspor</b>	<b>245,033.8</b>	<b>221,291.8</b>	<b>-9.69</b>	<b>95,391.1</b>	<b>70,301.3</b>	<b>-26.30</b>
<b>MIGAS</b>	<b>30,600.7</b>	<b>27,846.5</b>	<b>-9.00</b>	<b>21,932.7</b>	<b>10,316.9</b>	<b>-52.96</b>
MINYAK MENTAH	12,300.6	11,803.0	-4.05	9,880.0	4,589.0	-53.55
HASIL MINYAK	4,497.5	3,384.8	-24.74	2,556.5	1,284.0	-49.78
GAS ALAM	13,802.6	12,658.7	-8.29	9,496.2	4,443.9	-53.20
<b>NON MIGAS</b>	<b>214,433.1</b>	<b>193,445.3</b>	<b>-9.79</b>	<b>73,458.4</b>	<b>59,984.4</b>	<b>-18.34</b>
HASIL PERTANIAN	1,655.9	1,748.2	5.57	3,066.7	2,774.5	-9.53
HASIL INDUSTRI	42,069.3	35,820.0	-14.85	60,831.4	45,566.3	-25.09
HASIL TAMBANG	170,706.1	155,875.6	-8.69	9,553.5	11,637.4	21.81
LAINNYA	1.8	1.5	-14.28	6.9	6.3	-8.91

TABEL 2. PERKEMBANGAN EKSPOR KOMODITI HASIL PERTANIAN

JENIS BARANG	BERAT BERSIH (TON)		PERUB	NILAI FOB (RIBU US \$)		PERUB
	JAN-AGT 2008	JAN-AGT 2009	%	JAN-AGT 2008	JAN-AGT 2009	%
	(1)	(2)	(3)	(4)	(5)	(6)
<b>TOTAL PERTANIAN</b>	<b>1,655,944</b>	<b>1,748,171</b>	<b>5.57</b>	<b>3,066,704</b>	<b>2,774,503</b>	<b>-9.53</b>
KARET ALAM	7,097	7,482	5.43	12,145	9,169	-24.51
KOPI	302,900	359,083	18.55	656,591	573,092	-12.72
KAYU BULAT	2	262	12,209.24	12	44	279.62
UDANG SEGAR/BEKU	99,575	78,946	-20.72	693,818	517,703	-25.38
TEH	58,260	58,463	0.35	84,511	94,516	11.84
REMPAH-REMPAH	85,651	72,774	-8.73	215,518	148,122	-31.27
-LADA HITAM	27,584	25,177	-8.73	82,694	54,536	-34.05
-LADA PUTIH	12,410	7,949	-35.94	58,379	31,264	-46.45
-KAYU MANIS DAN BUNGANYA	19,504	15,615	-19.94	17,054	13,040	-23.54
-BIJI PALA & BUNGANYA DAN KAPULAGA	11,918	12,524	5.09	40,824	35,504	-13.03
-PANILI	93	118	26.80	1,204	1,341	11.35
-LAINNYA	14,143	11,391	-19.46	15,363	12,437	-19.04
TEBAKAU	19,500	23,751	21.80	48,513	69,389	43.03
BIJI COKLAT	249,945	273,579	9.46	551,588	636,825	15.45
IKAN DAN LAIN-LAIN	230,584	261,429	1.04	451,519	405,149	-10.27
-IKAN TONGKOL/TUNA	50,494	51,022	1.04	105,266	107,597	2.21
-UBUR-UBUR	5,576	3,212	-42.40	10,507	6,291	-40.13
-KEPITING, KERANG-KERANGAN	35,476	29,774	-16.07	129,279	79,726	-38.33
-BEKICOT	2,277	1,731	-23.99	6,560	4,572	-30.31
-IKAN LAINNYA	136,761	175,690	28.47	199,907	206,962	3.53
BIJI-BIJIAN	53,155	78,171	-30.78	15,460	13,127	-15.09
-BIJI BUNGA	62	43	-30.78	1,957	1,659	-15.21
-BIJI KAPAS	645	416	-35.40	167	95	-43.23
-BIJI LAINNYA	52,448	77,712	48.17	13,337	11,373	-14.72
BULU BEBEK	46	119	161.00	57	86	50.64
DAMAR DAN GETAH DAMAR	24,894	29,860	19.95	19,925	24,854	24.74
KOPAL DAN LAIN-LAIN	19,573	19,413	-0.82	17,021	14,492	-14.86
SAYUR-SAYURAN	60,874	55,533	-8.77	26,526	26,033	-1.86
BUAH-BUAHAN	144,873	157,714	8.86	83,471	75,298	-9.79
KULIT KERANG DAN LAIN-LAIN	5,129	3,699	-27.89	1,796	1,527	-14.99
TANAMAN OBAT	5,228	6,913	32.23	6,010	6,462	7.53

TABEL 2. PERKEMBANGAN EKSOR KOMODITI HASIL PERTANIAN

JENIS BARANG	BERAT BERSIH (TON)		PERUB	NILAI FOB (RIBU US \$)		PERUB
	JAN-AGT 2008	JAN-AGT 2009	%	JAN-AGT 2008	JAN-AGT 2009	%
(1)	(2)	(3)	(4)	(5)	(6)	(7)
BAHAN NABATI LAINNYA	79,306	89,270	-4.27	62,142	54,918	-11.62
-GANGGANG LAUT	61,650	59,017	-4.27	60,415	52,972	-12.32
-LAINNYA	17,655	30,253	71.35	1,727	1,947	12.73
HASIL PERTANIAN LAINNYA	209,353	171,711	904.90	120,081	103,698	-13.64
-MUTIARA	1	11	904.90	8,463	10,305	21.77
-LAINNYA	209,352	171,700	-17.99	111,618	93,393	-16.33

TABEL 3. PERKEMBANGAN EKSPOR KOMODITI HASIL INDUSTRI

JENIS BARANG	BERAT BERSIH (TON)		PERUB	NILAI FOB (RIBU US \$)		PERUB
	JAN-AGT 2008	JAN-AGT 2009	%	JAN-AGT 2008	JAN-AGT 2009	%
(1)	(2)	(3)	(4)	(5)	(6)	(7)
<b>TOTAL INDUSTRI</b>	<b>42,069,338</b>	<b>35,820,042</b>	<b>-14.85</b>	<b>60,831,379</b>	<b>45,566,285</b>	<b>-25.09</b>
KAYU OLAHAN	2,006,427	1,580,689	-21.22	1,982,312	1,412,557	-28.74
-KAYU LAPIS	1,194,677	915,890	-23.34	1,073,231	739,654	-31.08
-KAYU GERGAJIAN	36,863	24,031	-34.81	39,737	24,900	-37.34
-KAYU OLAHAN LAIN	774,888	640,768	-17.31	869,344	648,003	-25.46
BARANG DARI LOGAM TIDAK MULIA	2,267,698	1,772,544	-21.84	7,286,864	3,968,570	-45.54
-TIMAH	89,870	69,515	-22.65	1,632,682	831,418	-49.08
-ALUMINIUM	177,477	165,584	-6.70	571,600	313,145	-45.22
-NIKEL	72,580	18,810	-74.08	1,120,796	123,062	-89.02
-BESI/BAJA	1,547,410	1,144,116	-26.06	2,172,663	1,338,243	-38.41
-TEMBAGA	189,320	207,428	9.56	1,609,257	1,235,919	-23.20
-SENG	2,526	2,861	13.27	5,778	3,427	-40.69
-LOGAM TIDAK MULIA LAIN	188,516	164,230	-12.88	174,087	123,355	-29.14
TEKSTIL	1,232,057	1,159,295	-5.91	7,036,287	6,235,587	-11.38
-PAKAIAN JADI	284,674	266,084	-6.53	4,138,174	3,935,053	-4.91
-KAIN TENUN	186,187	143,548	-22.90	1,001,799	776,306	-22.51
-TEKSTIL LAINNYA	761,195	749,663	-1.51	1,896,314	1,524,228	-19.62
KARET ALAM OLAHAN	1,936,116	1,644,829	-15.04	5,383,550	2,923,448	-45.70
-BARANG DARI KARET	307,792	322,623	4.82	1,013,924	1,031,893	1.77
-SHEET	121,632	59,378	-51.18	322,984	91,281	-71.74
-CRUMB RUBBER	1,487,526	1,242,826	-16.45	3,995,873	1,770,225	-55.70
-CREPE	19,166	20,002	4.36	50,770	30,049	-40.81
MAKANAN TERNAK	2,165,804	2,026,373	-6.44	317,947	158,682	-50.09
-BUNGKIL KELAPA	202,413	113,726	-43.81	27,878	15,236	-45.35
-DEDAK/BEKATUL	262,463	236,095	-10.05	44,682	31,555	-29.38
-LAINNYA	1,700,928	1,676,552	-1.43	245,387	111,891	-54.40
MINYAK ATSIRI DAN LAINNYA	46,077	46,798	1.56	262,284	218,744	-16.60
-MINYAK ATSIRI LAINNYA	2,896	2,732	-5.68	107,635	54,860	-49.03
-WANGI-WANGIAN DARI MINYAK ATSIRI	43,181	44,067	2.05	154,649	163,884	5.97
ROTAN OLAHAN	21,085	18,927	-10.23	20,068	18,984	-5.40
MINYAK NABATI	10,019,216	11,473,504	14.51	10,279,575	6,859,850	-33.27
-MINYAK KELAPA SAWIT	8,475,237	10,004,816	18.05	8,485,573	5,943,878	-29.95
-MINYAK BIJI KELAPA SAWIT	796,198	1,035,632	30.07	937,409	634,419	-32.32
-MINYAK NABATI LAIN	747,781	433,056	-42.09	856,593	281,553	-67.13
ASAM BERLEMAK	594,280	552,809	-6.98	521,267	323,428	-37.95
-STEARIN	92,247	99,052	7.38	101,023	68,048	-32.64
-ASAM BERLEMAK LAIN	502,033	453,757	-9.62	420,244	255,380	-39.23

TABEL 3. PERKEMBANGAN EKSPOR KOMODITI HASIL INDUSTRI

JENIS BARANG	BERAT BERSIH (TON)		PERUB	NILAI FOB (RIBU US \$)		PERUB
	JAN-AGT 2008	JAN-AGT 2009	%	JAN-AGT 2008	JAN-AGT 2009	%
	(1)	(2)	(3)	(4)	(5)	(6)
ALAT LISTRIK UKUR FOGRAFI DLL	447,395	387,631	-13.36	5,528,061	5,284,334	-4.41
-ALAT LISTRIK	374,604	291,557	-22.17	3,439,190	2,832,890	-17.63
-DIODE TRANSISTOR	615	669	8.82	103,125	74,627	-27.63
-AUDIO VISUAL	63,788	88,502	38.75	1,733,894	2,158,384	24.48
-FOTOGRAFI DAN OPTIK	2,262	2,146	-5.13	141,417	121,036	-14.41
-ALAT UKUR	557	601	8.00	9,552	20,840	118.17
-LONCENG ARLOJI DAN BAGIANNYA	5,571	4,156	-25.39	100,883	76,556	-24.11
MAKANAN OLAHAN	1,510,128	1,126,981	-25.37	1,968,829	1,841,472	-6.47
-COKLAT OLAHAN	95,323	61,808	-35.16	281,679	202,771	-28.01
-GULA TETES	540,154	274,331	-49.21	37,740	33,381	-11.55
-KERUPUK UDANG	5,506	4,780	-13.17	8,934	8,054	-9.85
-BUAH/SAYURAN OLAHAN	340,173	284,154	-16.47	264,426	191,148	-27.71
-MINUMAN OLAHAN	77,819	69,071	-11.24	50,944	39,657	-22.16
-ROKOK DAN TEMBAKAU OLAHAN	58,374	49,134	-15.83	293,124	307,162	4.79
-DAGING TERNAK	3,017	3,093	2.52	12,746	12,981	1.85
-DAGING UNGGAS	80	0	-99.98	86	1	-98.60
-IKAN OLAHAN	129,564	129,324	-0.19	524,241	525,341	0.21
-BERAS GILING	298	2,115	610.16	238	1,557	555.11
-KOPI OLAHAN	76	125	65.11	240	242	0.89
-TEH OLAHAN	9,442	5,559	-41.13	23,634	16,689	-29.39
-GULA PASIR	441	491	11.29	391	405	3.80
-GULA LAINNYA	7,371	10,675	44.82	4,928	6,899	39.99
-MAKANAN OLAHAN LAINNYA	242,491	232,321	-4.19	465,480	495,184	6.38
SEMEN	3,149,610	2,620,402	-16.80	112,622	99,394	-11.74
BARANG ANYAMAN	14,980	10,200	-31.91	40,604	27,484	-32.31
-DARI ROTAN	4,711	2,471	-47.56	12,827	8,587	-33.06
-DARI BAHAN LAINNYA	10,269	7,729	-24.74	27,777	18,897	-31.97
MEUBEL DAN BAGIAN-BAGIANNYA	567,627	451,502	-20.46	1,335,006	1,094,696	-18.00
-DARI ROTAN	96,445	75,817	-21.39	216,220	171,603	-20.63
-DARI BAHAN LAINNYA	471,182	375,685	-20.27	1,118,786	923,093	-17.49
BAHAN KIMIA	5,561,974	2,257,348	-59.41	2,010,403	1,146,606	-42.97
-AN ORGANIK	3,788,216	939,100	-75.21	536,728	227,723	-57.57
-ORGANIK	1,622,335	1,204,242	-25.77	1,336,097	861,493	-35.52
-LAINNYA	151,424	114,006	-24.71	137,578	57,390	-58.29
PUPUK	147,833	301,046	103.64	74,617	127,008	70.21
PRODUK PHARMASI	7,822	7,292	-6.78	125,595	127,986	1.90
KULIT DAN BARANG DARI KULIT	7,996	5,976	-25.25	160,570	107,546	-33.02
KACA DAN BARANG DARI KACA	542,160	443,635	-18.17	302,311	222,666	-26.35
KERTAS DAN BARANG DARI KERTAS	2,792,662	2,827,215	1.24	2,623,995	2,171,480	-17.25
INDUSTRI LAINNYA	7,030,392	5,105,046	-27.39	13,458,612	11,195,762	-16.81
-GLISEROL DAN LARUTAN ALKALI	37,795	27,760	-26.55	18,267	4,803	-73.71
-MARGARIN DAN LEMAK LAINNYA	322,989	218,777	-32.26	362,024	162,738	-55.05
-SABUN MANDI DAN CUCI	354,478	362,272	2.20	380,044	349,291	-8.09
-BAHAN CELUP ORGANIK SINTETIK	22,630	13,666	-39.61	104,098	64,136	-38.39
-PREPARAT PEMBASMI KUMAN DLL	38,740	40,396	4.27	94,423	116,066	22.92
-DAMAR TIRUAN BAHAN PLASTIK	825,276	812,315	-1.57	1,463,293	1,142,933	-21.89
-BAHAN KERTAS	1,650,135	1,422,845	-13.77	947,087	489,255	-48.34
-ALAS KAKI (KULIT KARET DAN KANVAS)	87,344	82,584	-5.45	1,257,505	1,182,479	-5.97
-PRODUK KERAMIK	342,327	281,111	-17.88	212,827	168,291	-20.93
-EMAS BATANGAN	20	17	-11.71	582,024	498,461	-14.36
-PESAWAT UDARA DAN BAGIANNYA	3,048	2,755	-9.59	75,638	181,560	140.04
-KAPAL LAUT DAN SEJENISNYA	309,852	261,748	-15.52	571,622	860,851	50.60
-PERLENGKAPAN OLAHRAGA DAN MAINAN	21,095	19,600	-7.09	186,668	166,610	-10.75

TABEL 3. PERKEMBANGAN EKSPOR KOMODITI HASIL INDUSTRI

JENIS BARANG	BERAT BERSIH (TON)		PERUB	NILAI FOB (RIBU US \$)		PERUB
	JAN-AGT 2008	JAN-AGT 2009	%	JAN-AGT 2008	JAN-AGT 2009	%
(1)	(2)	(3)	(4)	(5)	(6)	(7)
-PENA DAN PENSIL	6,902	5,805	-15.89	49,984	46,704	-6.56
-BATU SEMI PERMATA	23	7	-68.60	252	580	129.72
-KOPER TAS DOMPET PLASTIK/TEKSTIL	4,629	4,529	-2.17	33,831	32,018	-5.36
-BARANG DARI LOGAM MULIA	213	922	333.60	110,662	163,558	47.80
-PETI KEMAS	14,064	765	-94.56	16,408	3,353	-79.57
-KOMPUTER DAN BAGIANNYA	23,285	25,655	10.18	506,304	618,513	22.16
-KENDARAAN BERMOTOR RODA 2 DAN 3	5,789	4,151	-28.29	48,602	31,745	-34.68
-KENDARAAN BERMOTOR RODA 4 DAN LE	131,163	61,494	-53.12	910,577	434,501	-52.28
-SUKU CADANG MESIN	86,611	34,681	-59.96	756,772	546,431	-27.79
-SUKU CADANG KENDARAAN	132,129	85,892	-34.99	908,195	584,457	-35.65
-UBI KAYU OLAHAN	50,627	10,226	-79.80	9,182	1,632	-82.23
-INDUSTRI LAINNYA	2,559,225	1,325,069	-48.22	3,852,321	3,344,797	-13.17

TABEL 4. PERKEMBANGAN EKSPOR KOMODITI HASIL PERTAMBANGAN

JENIS BARANG	BERAT BERSIH (TON)		PERUB	NILAI FOB (RIBU US \$)		PERUB
	JAN-AGT 2008	JAN-AGT 2009	%	JAN-AGT 2008	JAN-AGT 2009	%
(1)	(2)	(3)	(4)	(5)	(6)	(7)
<b>TOTAL PERTAMBANGAN</b>	<b>170,706,051</b>	<b>155,875,614</b>	<b>-8.69</b>	<b>9,553,471</b>	<b>11,637,365</b>	<b>21.81</b>
BIJI TEMBAGA	978,160	1,550,002	58.46	2,252,485	3,033,815	34.69
BIJI NIKEL	9,002,589	5,153,968	-42.75	453,913	130,248	-71.31
BAUKSIT	10,795,110	8,524,230	-21.04	123,565	146,276	18.38
BIJI TIMAH/TIN	552	3	-99.54	1	60	9,528.50
BATU BARA	138,085,396	135,334,792	-1.99	6,476,892	8,196,844	26.56
GRANIT	3,849,068	1,217,059	-68.38	35,151	11,721	-66.65
PASIR ALAM	34	94	172.12	61	205	233.05
HASIL TAMBANG LAIN	7,995,141	4,095,467	-48.78	211,403	118,195	-44.09

TABEL 5. PERKEMBANGAN EKSPOR INDONESIA MENURUT KOMODITI DAN NEGARA TUJUAN

JENIS BARANG	BERAT BERSIH (KG)		PERUB	NILAI FOB (US \$)		PERUB
	JAN-AGT 2008	JAN-AGT 2009	%	JAN-AGT 2008	JAN-AGT 2009	%
	(1)	(2)	(3)	(4)	(5)	(6)
<b>MINYAK MENTAH</b>	<b>12,300,641,429</b>	<b>11,802,965,171</b>	<b>-4.05</b>	<b>9,880,030,435</b>	<b>4,589,008,217</b>	<b>-53.55</b>
JAPAN	4,076,549,950	2,348,046,490	-42.40	3,239,563,528	939,403,860	-71.00
KOREA, REPUBLIC OF	1,886,657,000	1,688,947,821	-10.48	1,364,841,297	630,683,789	-53.79
TAIWAN	170,804,000	255,255,933	49.44	142,898,705	76,683,805	-46.34
CHINA	1,237,248,000	1,917,137,623	54.95	1,009,850,678	718,131,736	-28.89
THAILAND	349,865,000	782,500,067	123.66	312,676,568	337,285,214	7.87
SINGAPORE	1,629,690,001	919,204,717	-43.60	1,337,149,638	339,695,054	-74.60
PHILIPPINES	0	9,443,174	-	0	4,208,063	-
MALAYSIA	345,599,000	671,476,590	94.29	256,132,168	270,635,442	5.66
AUSTRALIA	1,792,921,478	2,241,779,977	25.04	1,551,007,413	911,436,605	-41.24
NEW ZEALAND	249,568,000	262,486,292	5.18	218,476,016	107,037,500	-51.01
UNITED STATES	468,119,000	625,599,982	33.64	371,705,640	230,856,695	-37.89
CHILE	0	81,086,505	-	0	22,950,454	-
NETHERLANDS	46,914,000	0	-100.00	39,295,687	0	-100.00
ITALY	46,706,000	0	-100.00	36,433,097	0	-100.00
<b>HASIL MINYAK</b>	<b>4,497,460,594</b>	<b>3,384,799,851</b>	<b>-24.74</b>	<b>2,556,498,888</b>	<b>1,283,994,122</b>	<b>-49.78</b>
JAPAN	2,142,162,956	1,153,331,421	-46.16	1,235,010,177	402,864,874	-67.38
HONG KONG	7,140	50	-99.30	12,005	144	-98.80
KOREA, REPUBLIC OF	348,933,385	523,955,087	50.16	196,039,805	234,951,889	19.85
TAIWAN	120,226,543	5,466,585	-95.45	27,013,285	2,385,801	-91.17
CHINA	376,023,173	417,003,615	10.90	187,344,195	143,967,089	-23.15
THAILAND	26,180,127	10,850,909	-58.55	23,503,430	5,252,376	-77.65
SINGAPORE	1,088,377,578	469,313,647	-56.88	692,624,807	190,350,692	-72.52
PHILIPPINES	1,685,413	1,897,554	12.59	1,736,054	1,395,909	-19.59
MALAYSIA	133,472,613	593,511,795	344.67	77,387,299	203,799,381	163.35
MYANMAR (FORM. BURMA)	1,298,064	130,599	-89.94	1,800,998	166,162	-90.77
VIET NAM	86,621	530,936	512.94	125,039	341,057	172.76
MALDIVES	3,842	0	-100.00	4,981	0	-100.00
INDIA	241,744,137	155,787,013	-35.56	94,045,785	60,786,050	-35.37
PAKISTAN	3,650,087	705,355	-80.68	4,921,156	863,950	-82.44
BANGLADESH	110,710	1,704,677	1,439.77	146,920	1,112,767	657.40
SRI LANKA	25,054	0	-100.00	550	0	-100.00
IRAN (ISLAMIC REPUBLIC OF)	179,950	0	-100.00	63,000	0	-100.00
JORDAN	0	3,421	-	0	7,200	-
YEMEN	0	1,000,000	-	0	502,800	-
UNITED ARAB EMIRATES	933,280	746,032	-20.06	1,034,555	754,217	-27.10
QATAR	2,500,000	200,000	-92.00	2,522,500	132,000	-94.77
SOUTH AFRICA	196,520	25,364	-87.09	300,760	17,914	-94.04
AUSTRALIA	94,212	62,057	-34.13	134,240	82,245	-38.73
NEW ZEALAND	186,199	128,357	-31.06	249,734	157,868	-36.79
FIJI	45,910	32,009	-30.28	108,796	39,255	-63.92
EAST TIMOR	1,390,975	4,327,821	211.14	1,229,227	2,114,043	71.98
UNITED STATES	26,000	5	-99.98	10,000	50	-99.50
GUATEMALA	16,660	0	-100.00	27,220	0	-100.00
UNITED KINGDOM	502	38,263,478	7,622,106.77	3,894	27,881,115	715,901.93
NETHERLANDS	5,000,250	5,025,610	0.51	5,875,016	3,451,301	-41.25
GERMANY, FED. REP. OF	0	498,510	-	0	265,568	-
BELGIUM	2,100,575	0	-100.00	2,139,140	0	-100.00
FINLAND	340,954	13,600	-96.01	473,382	15,436	-96.74
ITALY	0	156	-	0	517	-
UKRAINE	16,660	16,660	0.00	18,243	18,659	2.28
ESTONIA	0	19,270	-	0	20,426	-
RUSSIA FEDERATION	444,504	248,258	-44.15	592,695	295,367	-50.17
<b>GAS ALAM</b>	<b>13,802,567,063</b>	<b>12,658,686,377</b>	<b>-8.29</b>	<b>9,496,167,938</b>	<b>4,443,871,115</b>	<b>-53.20</b>
JAPAN	9,385,156,574	8,925,237,281	-4.90	5,621,001,862	2,898,507,670	-48.43
KOREA, REPUBLIC OF	2,427,518,833	1,703,452,522	-29.83	2,086,597,184	682,655,679	-67.28
CHINA	1,944,069,615	1,929,147,989	-0.77	1,738,928,124	824,851,328	-52.57
THAILAND	45,761,692	34,137,392	-25.40	49,586,065	19,232,126	-61.21
SINGAPORE	1,249	0	-100.00	219	0	-100.00
MALAYSIA	4,100	1,700,030	41,364.15	4,471	1,658,803	37,001.39
INDIA	0	64,970,338	-	0	16,925,100	-
EAST TIMOR	55,000	40,800	-25.82	50,013	40,392	-19.24
GERMANY, FED. REP. OF	0	25	-	0	17	-
<b>KARET ALAM</b>	<b>7,096,765</b>	<b>7,481,821</b>	<b>5.43</b>	<b>12,145,302</b>	<b>9,169,017</b>	<b>-24.51</b>
JAPAN	160,002	108,006	-32.50	774,421	594,400	-23.25
HONG KONG	841,880	500	-99.94	1,319,207	1,500	-99.89
KOREA, REPUBLIC OF	360,468	118,032	-67.26	876,452	251,570	-71.30
TAIWAN	0	18,000	-	0	10,800	-
CHINA	3,528,988	4,771,669	35.21	5,859,637	4,540,954	-22.50
SINGAPORE	608,054	529,591	-12.90	306,951	1,552,725	405.85
MALAYSIA	25,000	0	-100.00	33,726	0	-100.00

TABEL 5. PERKEMBANGAN EKSPOR INDONESIA MENURUT KOMODITI DAN NEGARA TUJUAN

JENIS BARANG	BERAT BERSIH (KG)		PERUB	NILAI FOB (US \$)		PERUB
	JAN-AGT 2008	JAN-AGT 2009	%	JAN-AGT 2008	JAN-AGT 2009	%
(1)	(2)	(3)	(4)	(5)	(6)	(7)
INDIA	0	40,320	-	0	63,706	-
PAKISTAN	0	60,480	-	0	99,186	-
IRAN (ISLAMIC REPUBLIC OF)	0	60,480	-	0	98,747	-
TURKEY	744,990	560,320	-24.79	1,289,033	602,814	-53.24
UNITED ARAB EMIRATES	12,347	0	-100.00	42,261	0	-100.00
SOUTH AFRICA	60,480	0	-100.00	191,084	0	-100.00
NEW ZEALAND	9,750	0	-100.00	13,503	0	-100.00
EAST TIMOR	0	210	-	0	182	-
UNITED STATES	162	214,200	132,122.22	17,982	289,170	1,508.11
BRAZIL	86,070	1,000,000	1,061.85	158,369	1,062,500	570.90
GERMANY, FED. REP. OF	553,130	13	-100.00	1,064,298	763	-99.93
DENMARK	63	0	-100.00	10,800	0	-100.00
ITALY	105,380	0	-100.00	187,576	0	-100.00
GREECE	1	0	-100.00	2	0	-100.00
<b>KOPI</b>	<b>302,899,649</b>	<b>359,083,144</b>	<b>18.55</b>	<b>656,590,651</b>	<b>573,091,683</b>	<b>-12.72</b>
JAPAN	33,666,942	34,637,409	2.88	80,771,910	64,164,736	-20.56
HONG KONG	720,951	719,120	-0.25	1,638,945	1,233,606	-24.73
KOREA, REPUBLIC OF	300,578	3,052,777	915.64	832,560	4,661,928	459.95
TAIWAN	1,617,244	3,028,859	87.29	4,665,097	7,023,537	50.56
CHINA	1,163,940	1,130,858	-2.84	2,233,381	1,658,920	-25.72
MACAU	0	56,877	-	0	82,670	-
PAPUA NEW GUINEA	1,124	0	-100.00	1,541	0	-100.00
THAILAND	0	1,620,000	-	0	2,447,100	-
SINGAPORE	4,854,631	4,998,756	2.97	12,092,019	9,251,549	-23.49
PHILIPPINES	7,191,999	16,376,099	127.70	13,092,533	21,386,835	63.35
MALAYSIA	9,612,950	9,303,910	-3.21	18,398,512	13,192,620	-28.30
VIET NAM	0	998,400	-	0	1,048,720	-
INDIA	8,874,239	4,523,700	-49.02	15,771,780	5,935,143	-62.37
PAKISTAN	5,099	0	-100.00	18,707	0	-100.00
IRAN (ISLAMIC REPUBLIC OF)	763,800	1,204,800	57.74	1,712,667	1,571,105	-8.27
SAUDI ARABIA	21,000	24,093	14.73	56,700	50,584	-10.79
ISRAEL	131,760	37,200	-71.77	340,098	83,256	-75.52
JORDAN	192,000	116,200	-39.48	434,043	182,977	-57.84
LEBANON	0	57,600	-	0	67,200	-
OMAN	0	120,000	-	0	205,200	-
SYRIA ARAB REPUBLIC	96,000	0	-100.00	218,549	0	-100.00
UNITED ARAB EMIRATES	456,300	285,900	-37.34	1,012,539	529,449	-47.71
EGYPT	6,274,000	7,518,401	19.83	12,570,067	11,827,908	-5.90
MOROCCO	4,121,400	5,172,597	25.51	8,146,757	7,592,908	-6.80
ALGERIA	17,379,000	24,690,475	42.07	36,279,235	34,489,699	-4.93
BURKINA FASO	17,999	0	-100.00	54,600	0	-100.00
SOUTH AFRICA	7,287,496	4,255,799	-41.60	15,202,505	6,282,684	-58.67
AUSTRALIA	6,771,084	5,118,772	-24.40	14,487,304	8,600,663	-40.63
NEW ZEALAND	306,632	291,296	-5.00	1,101,963	933,306	-15.31
SOLOMON ISLANDS	686	0	-100.00	1,614	0	-100.00
TUVALU	7,604	0	-100.00	12,413	0	-100.00
UNITED STATES	42,329,240	51,023,396	20.54	115,887,496	114,033,664	-1.60
CANADA	1,827,120	1,781,999	-2.47	6,460,799	5,612,262	-13.13
MEXICO	2,721,600	2,604,000	-4.32	6,041,725	4,308,409	-28.69
ARGENTINA	0	19,020	-	0	24,673	-
ECUADOR	2,152,800	4,584,000	112.93	4,003,549	6,387,097	59.54
UNITED KINGDOM	8,833,077	11,033,939	24.92	16,430,946	16,099,144	-2.02
NETHERLANDS	1,329,240	2,825,952	112.60	3,576,996	4,959,239	38.64
FRANCE	2,843,400	5,464,700	92.19	5,639,189	7,412,858	31.45
GERMANY, FED. REP. OF	62,041,518	57,122,237	-7.93	122,659,956	77,759,222	-36.61
AUSTRIA	345,252	0	-100.00	647,396	0	-100.00
BELGIUM	21,775,854	29,995,734	37.75	42,795,388	42,294,920	-1.17
SWITZERLAND	1,040,700	816,099	-21.58	2,202,953	1,164,580	-47.14
DENMARK	345,760	357,240	3.32	819,618	728,988	-11.06
NORWAY	90,000	90,000	0.00	289,950	256,140	-11.66
SWEDEN	784,680	744,599	-5.11	2,115,518	1,363,067	-35.57
FINLAND	0	76,800	-	0	145,152	-
IRELAND	182,400	162,000	-11.18	628,860	505,800	-19.57
ITALY	19,793,570	23,077,719	16.59	40,418,957	33,237,272	-17.77
SPAIN	1,526,800	8,263,485	441.23	3,144,171	11,062,656	251.85
PORTUGAL	916,100	902,399	-1.50	1,968,357	1,352,759	-31.27
ICELAND	18,000	0	-100.00	64,600	0	-100.00
GREECE	1,409,100	1,381,200	-1.98	2,795,917	1,808,409	-35.32
POLAND	976,800	518,400	-46.93	1,859,649	701,457	-62.28
ROMANIA	2,953,680	3,240,091	9.70	5,562,727	4,447,699	-20.04
BULGARIA	3,478,200	2,300,400	-33.86	7,057,874	3,316,736	-53.01
ARMENIA	137,700	18,000	-86.93	362,528	29,970	-91.73
UKRAINE	38,400	18,000	-53.13	75,774	28,350	-62.59

TABEL 5. PERKEMBANGAN EKSPOR INDONESIA MENURUT KOMODITI DAN NEGARA TUJUAN

JENIS BARANG	BERAT BERSIH (KG)		PERUB	NILAI FOB (US \$)		PERUB
	JAN-AGT 2008	JAN-AGT 2009	%	JAN-AGT 2008	JAN-AGT 2009	%
	(1)	(2)	(3)	(4)	(5)	(6)
LATVIA	162,000	513,900	217.22	270,648	757,497	179.88
ESTONIA	1,064,400	731,399	-31.29	1,942,469	996,776	-48.69
GEORGIA	5,767,400	7,253,758	25.77	11,331,132	10,229,864	-9.72
MALTA	0	199,980	-	0	214,038	-
SLOVENIA	0	37,800	-	0	72,204	-
CZECH REPUBLIC	609,000	693,000	13.79	1,031,197	885,237	-14.15
RUSSIA FEDERATION	3,569,400	11,892,000	233.17	7,356,273	16,391,241	122.82
<b>KAYU BULAT</b>	<b>2,131</b>	<b>262,310</b>	<b>12,209.24</b>	<b>11,561</b>	<b>43,888</b>	<b>279.62</b>
JAPAN	465	1	-99.78	1,200	1	-99.92
HONG KONG	0	1	-	0	6	-
KOREA, REPUBLIC OF	0	12,523	-	0	752	-
CHINA	0	49,877	-	0	18,701	-
SINGAPORE	134	4	-97.01	1,925	35	-98.18
PHILIPPINES	0	20,000	-	0	800	-
MALAYSIA	0	179,903	-	0	23,588	-
VIET NAM	7	0	-100.00	55	0	-100.00
UNITED ARAB EMIRATES	0	1	-	0	5	-
AUSTRALIA	1,525	0	-100.00	8,381	0	-100.00
<b>UDANG SEGAR/BEKU</b>	<b>99,575,357</b>	<b>78,945,707</b>	<b>-20.72</b>	<b>693,817,801</b>	<b>517,702,975</b>	<b>-25.38</b>
JAPAN	26,376,545	23,207,472	-12.01	223,333,920	193,086,581	-13.54
HONG KONG	2,567,225	2,529,548	-1.47	12,981,679	10,751,384	-17.18
KOREA, REPUBLIC OF	490,938	431,676	-12.07	3,525,391	2,429,932	-31.07
TAIWAN	1,677,430	1,253,603	-25.27	5,028,369	3,267,013	-35.03
CHINA	4,273,375	1,384,581	-67.60	14,113,272	6,367,034	-54.89
MACAU	9,392	4,863	-48.22	9,600	5,040	-47.50
THAILAND	141,539	44,571	-68.51	895,262	434,419	-51.48
SINGAPORE	1,352,654	1,978,634	46.28	3,933,045	4,424,049	12.48
PHILIPPINES	8,564	31,151	263.74	72,936	46,594	-36.12
MALAYSIA	3,216,246	2,274,800	-29.27	3,862,457	2,535,631	-34.35
CAMBODIA	150	0	-100.00	10	0	-100.00
BRUNEI DARUSSALAM	5,486	47	-99.14	68,225	1,240	-98.18
VIET NAM	453,020	613,726	35.47	4,428,206	4,149,061	-6.30
INDIA	0	12,420	-	0	122,318	-
PAKISTAN	25	0	-100.00	32	0	-100.00
SRI LANKA	0	400	-	0	1,325	-
IRAN (ISLAMIC REPUBLIC OF)	0	2,664	-	0	1,742	-
ISRAEL	0	9,137	-	0	51,401	-
KUWAIT	151	3,336	2,109.27	147	4,173	2,738.78
JORDAN	97	325	235.05	245	807	229.39
LEBANON	31,826	34,056	7.01	88,707	141,113	59.08
SYRIA ARAB REPUBLIC	101	183	81.19	977	85	-91.30
TURKEY	45,582	22,287	-51.11	89,318	128,962	44.39
UNITED ARAB EMIRATES	246,833	52,253	-78.83	976,466	413,742	-57.63
CYPRUS	36,489	88,099	141.44	288,601	250,018	-13.37
EGYPT	431,047	390,017	-9.52	2,710,132	2,809,173	3.65
MOROCCO	0	8,720	-	0	37,496	-
REUNION	183,335	145,892	-20.42	1,657,710	1,129,710	-31.85
GHANA	0	111	-	0	214	-
SOUTH AFRICA	1,453	1,283	-11.70	3,157	3,207	1.58
MAURITIUS	50,929	41,484	-18.55	319,244	301,070	-5.69
AUSTRALIA	315,889	292,560	-7.39	1,829,846	2,419,786	32.24
NEW ZEALAND	34,347	13,015	-62.11	169,064	62,953	-62.76
GUAM	660	0	-100.00	21,545	0	-100.00
AMERICAN SAMOA	5	0	-100.00	5	0	-100.00
EAST TIMOR	0	17,094	-	0	5,509	-
UNITED STATES	42,674,110	31,195,105	-26.90	315,934,106	209,520,548	-33.68
CANADA	278,702	179,149	-35.72	1,473,191	925,495	-37.18
SURINAME	0	195	-	0	1,241	-
VENEZUELA	75	295	293.33	60	526	776.67
BRAZIL	269	2,209	721.19	246	3,408	1,285.37
PERU	269	880	227.14	644	2,214	243.79
TRINIDAD AND TOBAGO	16,798	0	-100.00	112,030	0	-100.00
PUERTO RICO	685,813	1,152,263	68.01	4,520,206	6,991,036	54.66
DOMINICAN REPUBLIC	16,329	0	-100.00	109,920	0	-100.00
UNITED KINGDOM	4,242,577	3,367,740	-20.62	28,666,519	21,181,284	-26.11
NETHERLANDS	765,483	1,407,353	83.85	4,534,269	6,533,765	44.10
FRANCE	286,806	1,607,438	460.46	1,942,143	9,525,107	390.44
GERMANY, FED. REP. OF	1,272,436	469,237	-63.12	9,076,810	3,002,916	-66.92
AUSTRIA	444	2,708	509.91	1,399	4,566	226.38
BELGIUM	5,468,762	2,481,810	-54.62	37,202,036	16,309,790	-56.16
SWITZERLAND	75,042	149,471	99.18	494,447	1,009,646	104.20
DENMARK	152,335	133,183	-12.57	1,050,485	728,943	-30.61

TABEL 5. PERKEMBANGAN EKSPOR INDONESIA MENURUT KOMODITI DAN NEGARA TUJUAN

JENIS BARANG	BERAT BERSIH (KG)		PERUB	NILAI FOB (US \$)		PERUB
	JAN-AGT 2008	JAN-AGT 2009	%	JAN-AGT 2008	JAN-AGT 2009	%
	(1)	(2)	(3)	(4)	(5)	(6)
NORWAY	1,689	2,598	53.82	3,935	4,559	15.86
SWEDEN	73,450	73,077	-0.51	624,932	585,089	-6.38
FINLAND	17,400	662	-96.20	243,825	1,615	-99.34
IRELAND	15,375	1,397	-90.91	244,715	2,808	-98.85
ITALY	1,209,146	1,596,348	32.02	4,507,785	4,864,505	7.91
SPAIN	150,667	22,719	-84.92	1,178,777	107,990	-90.84
PORTUGAL	27,440	120,345	338.58	82,836	535,569	546.54
ICELAND	0	16,344	-	0	126,371	-
GREECE	11,933	18,791	57.47	67,367	46,877	-30.42
HUNGARY	1,534	596	-61.15	2,119	787	-62.86
POLAND	479	2,807	486.01	652	5,218	700.31
ROMANIA	0	594	-	0	1,236	-
UKRAINE	27,199	1,128	-95.85	177,292	1,941	-98.91
LITHUANIA	666	371	-44.29	1,492	543	-63.61
ESTONIA	0	153	-	0	145	-
CROATIA	427	0	-100.00	693	0	-100.00
CZECH REPUBLIC	0	421	-	0	3,019	-
RUSSIA FEDERATION	150,369	48,312	-67.87	1,155,302	291,436	-74.77
<b>TEH</b>	<b>58,259,536</b>	<b>58,463,438</b>	<b>0.35</b>	<b>84,511,353</b>	<b>94,516,339</b>	<b>11.84</b>
JAPAN	715,441	1,067,217	49.17	1,129,204	2,161,211	91.39
HONG KONG	79,005	72,252	-8.55	36,494	40,023	9.67
KOREA, REPUBLIC OF	12,288	277	-97.75	21,051	611	-97.10
TAIWAN	567,376	282,173	-50.27	637,427	388,333	-39.08
CHINA	270,060	159,680	-40.87	308,802	244,297	-20.89
PAPUA NEW GUINEA	0	10,080	-	0	21,192	-
THAILAND	0	1,200	-	0	1,624	-
SINGAPORE	365,091	414,381	13.50	531,517	654,699	23.18
MALAYSIA	5,110,357	4,923,868	-3.65	7,268,210	6,907,075	-4.97
BRUNEI DARUSSALAM	3,893	625	-83.95	4,645	405	-91.28
VIET NAM	12,000	0	-100.00	23,880	0	-100.00
MALDIVES	154	0	-100.00	409	0	-100.00
INDIA	2,569,330	1,923,419	-25.14	3,166,726	3,167,913	0.04
PAKISTAN	9,072,144	8,140,885	-10.27	15,570,217	15,041,295	-3.40
SRI LANKA	248,740	100,070	-59.77	411,915	208,006	-49.50
AFGHANISTAN	378,555	186,661	-50.69	515,531	216,444	-58.02
IRAN (ISLAMIC REPUBLIC OF)	0	28,700	-	0	61,768	-
SAUDI ARABIA	216,952	232,844	7.33	320,304	323,427	0.98
ISRAEL	241,840	283,220	17.11	326,440	449,573	37.72
JORDAN	19,400	0	-100.00	29,356	0	-100.00
SYRIA ARAB REPUBLIC	8,000	0	-100.00	15,040	0	-100.00
TURKEY	358,120	284,060	-20.68	586,310	491,758	-16.13
UNITED ARAB EMIRATES	3,323,374	3,341,470	0.54	4,510,535	5,139,074	13.93
EGYPT	937,500	764,260	-18.48	1,486,722	1,387,972	-6.64
SOMALIA	18,100	18,575	2.62	10,498	11,713	11.57
KENYA	256,000	295,200	15.31	176,040	248,510	41.17
DJIBOUTI	245,534	101,369	-58.71	169,408	83,543	-50.69
SOUTH AFRICA	274,680	189,270	-31.09	613,978	451,381	-26.48
AUSTRALIA	403,946	277,127	-31.40	631,750	517,636	-18.06
NEW ZEALAND	383,083	303,871	-20.68	425,044	348,799	-17.94
NEW CALEDONIA	0	256	-	0	688	-
VANUATU	113	0	-100.00	171	0	-100.00
FIJI	75,060	96,560	28.64	104,704	159,168	52.02
SAMOA	3,350	5,534	65.19	5,050	10,700	111.88
EAST TIMOR	0	8,138	-	0	1,048	-
UNITED STATES	3,903,542	5,023,195	28.68	5,587,754	7,777,733	39.19
CANADA	411,684	306,688	-25.50	569,371	448,087	-21.30
SURINAME	0	434	-	0	2,067	-
CHILE	307,210	325,680	6.01	506,667	566,675	11.84
PUERTO RICO	0	540	-	0	864	-
UNITED KINGDOM	5,828,159	6,700,043	14.96	8,340,667	11,288,531	35.34
NETHERLANDS	2,517,359	1,996,959	-20.67	3,715,221	3,152,735	-15.14
FRANCE	20,111	0	-100.00	54,064	0	-100.00
GERMANY, FED. REP. OF	5,569,821	5,244,374	-5.84	6,780,256	6,800,258	0.30
BELGIUM	0	22,152	-	0	18,330	-
SWITZERLAND	327	0	-100.00	755	0	-100.00
DENMARK	47,000	9,400	-80.00	86,556	14,720	-82.99
SWEDEN	10,400	0	-100.00	10,483	0	-100.00
ITALY	22,571	0	-100.00	46,709	0	-100.00
SPAIN	0	7,038	-	0	13,050	-
POLAND	2,316,836	1,871,651	-19.22	3,942,440	3,224,651	-18.21
KAZAKHSTAN	118,500	47,040	-60.30	171,059	70,291	-58.91
KYRGYZSTAN	83,955	145,680	73.52	152,772	255,079	66.97
UKRAINE	467,562	1,232,067	163.51	629,855	1,853,238	194.23

TABEL 5. PERKEMBANGAN EKSPOR INDONESIA MENURUT KOMODITI DAN NEGARA TUJUAN

JENIS BARANG	BERAT BERSIH (KG)		PERUB	NILAI FOB (US \$)		PERUB
	JAN-AGT 2008	JAN-AGT 2009	%	JAN-AGT 2008	JAN-AGT 2009	%
(1)	(2)	(3)	(4)	(5)	(6)	(7)
UZBEKISTAN	76,800	21,000	-72.66	138,744	31,080	-77.60
LATVIA	98,448	52,732	-46.44	166,041	93,294	-43.81
CZECH REPUBLIC	1,921	0	-100.00	17,981	0	-100.00
RUSSIA FEDERATION	10,287,844	11,943,523	16.09	14,556,580	20,165,770	38.53
<b>-LADA HITAM</b>	<b>27,583,705</b>	<b>25,176,692</b>	<b>-8.73</b>	<b>82,694,497</b>	<b>54,536,483</b>	<b>-34.05</b>
JAPAN	321,819	277,405	-13.80	1,338,554	952,594	-28.83
HONG KONG	62,478	59,693	-4.46	211,691	134,226	-36.59
KOREA, REPUBLIC OF	193,000	159,800	-17.20	700,345	395,539	-43.52
TAIWAN	92,000	350,000	280.43	165,150	784,005	374.72
CHINA	30,000	0	-100.00	108,995	0	-100.00
SINGAPORE	1,344,947	401,330	-70.16	3,745,992	770,833	-79.42
PHILIPPINES	139,165	119,880	-13.86	34,183	38,237	11.86
MALAYSIA	26,731	108,518	305.96	87,283	235,925	170.30
NEPAL	140,400	0	-100.00	481,409	0	-100.00
VIET NAM	2,158,330	3,137,625	45.37	7,303,172	7,027,563	-3.77
INDIA	3,464,500	4,424,010	27.70	11,613,011	9,844,537	-15.23
PAKISTAN	60,000	0	-100.00	201,150	0	-100.00
TURKEY	0	181,998	-	0	319,974	-
BENIN	19,050	0	-100.00	55,245	0	-100.00
SOUTH AFRICA	28,657	9,011	-68.56	13,378	6,549	-51.05
AUSTRALIA	254,791	210,000	-17.58	987,412	507,070	-48.65
UNITED STATES	17,087,755	14,269,006	-16.50	48,363,386	30,120,702	-37.72
CANADA	105,072	100,000	-4.83	364,656	208,817	-42.74
MEXICO	0	2,673	-	0	3,150	-
JAMAICA	0	50,000	-	0	112,902	-
DOMINICAN REPUBLIC	4,685	10,589	126.02	15,750	12,371	-21.45
NETHERLANDS	772,000	233,501	-69.75	2,730,566	510,952	-81.29
FRANCE	515,277	162,355	-68.49	1,766,976	359,309	-79.67
GERMANY, FED. REP. OF	187,375	150,000	-19.95	653,573	446,776	-31.64
BELGIUM	3,054	30,000	882.32	7,375	100,050	1,256.61
ITALY	61,000	63,000	3.28	226,804	145,652	-35.78
SPAIN	0	30,000	-	0	70,800	-
PORTUGAL	2,518	15,000	495.71	5,263	38,565	632.76
BULGARIA	34,949	46,299	32.48	82,163	83,010	1.03
UKRAINE	13,000	0	-100.00	48,750	0	-100.00
RUSSIA FEDERATION	461,152	574,999	24.69	1,382,265	1,306,375	-5.49
<b>-LADA PUTIH</b>	<b>12,409,607</b>	<b>7,948,975</b>	<b>-35.94</b>	<b>58,378,785</b>	<b>31,264,236</b>	<b>-46.45</b>
JAPAN	945,090	409,746	-56.64	4,666,876	1,688,456	-63.82
HONG KONG	32,999	32,999	0.00	175,150	125,280	-28.47
KOREA, REPUBLIC OF	16,765	12,494	-25.48	66,175	43,350	-34.49
TAIWAN	187,000	243,022	29.96	807,520	885,588	9.67
CHINA	34,000	0	-100.00	177,750	0	-100.00
SINGAPORE	2,399,040	1,574,020	-34.39	11,659,076	5,956,731	-48.91
PHILIPPINES	9,322	9,337	0.16	25,030	27,210	8.71
MALAYSIA	245,031	251,624	2.69	1,207,900	1,007,496	-16.59
VIET NAM	700,000	776,000	10.86	3,434,768	3,067,329	-10.70
INDIA	583,355	156,000	-73.26	2,780,637	566,663	-79.62
PAKISTAN	3,688	1,352	-63.34	9,029	2,002	-77.83
NIGERIA	633	0	-100.00	4,900	0	-100.00
SOUTH AFRICA	449,000	0	-100.00	1,103,848	0	-100.00
AUSTRALIA	185,000	119,000	-35.68	966,944	480,010	-50.36
EAST TIMOR	0	1,452	-	0	167	-
UNITED STATES	2,939,000	1,547,497	-47.35	14,687,809	6,339,401	-56.84
CANADA	75,101	51,068	-32.00	389,156	206,625	-46.90
MEXICO	0	2,991	-	0	3,525	-
DOMINICAN REPUBLIC	19,511	0	-100.00	68,370	0	-100.00
UNITED KINGDOM	115,000	76,000	-33.91	342,140	304,465	-11.01
NETHERLANDS	1,506,000	1,014,379	-32.64	7,390,981	4,097,482	-44.56
FRANCE	100,000	169,000	69.00	530,560	652,161	22.92
GERMANY, FED. REP. OF	1,426,502	1,406,994	-1.37	5,919,850	5,450,375	-7.93
BELGIUM	272,000	49,000	-81.99	1,257,236	167,950	-86.64
DENMARK	15,000	15,000	0.00	75,000	58,500	-22.00
ITALY	66,000	30,000	-54.55	228,837	133,470	-41.67
SPAIN	49,000	0	-100.00	256,330	0	-100.00
PORTUGAL	20,570	0	-100.00	83,288	0	-100.00
BULGARIA	15,000	0	-100.00	63,625	0	-100.00
<b>-KAYU MANIS DAN BUNGANYA</b>	<b>19,503,922</b>	<b>15,614,919</b>	<b>-19.94</b>	<b>17,053,827</b>	<b>13,039,667</b>	<b>-23.54</b>
JAPAN	2,850	850	-70.18	4,451	1,160	-73.94
KOREA, REPUBLIC OF	148,734	176,568	18.71	116,589	149,675	28.38
TAIWAN	20,260	468	-97.69	8,638	113	-98.69
CHINA	0	338,610	-	0	186,439	-

TABEL 5. PERKEMBANGAN EKSPOR INDONESIA MENURUT KOMODITI DAN NEGARA TUJUAN

JENIS BARANG	BERAT BERSIH (KG)		PERUB	NILAI FOB (US \$)		PERUB
	JAN-AGT 2008	JAN-AGT 2009	%	JAN-AGT 2008	JAN-AGT 2009	%
	(1)	(2)	(3)	(4)	(5)	(6)
THAILAND	1,229,356	770,074	-37.36	1,183,787	669,521	-43.44
SINGAPORE	467,024	292,491	-37.37	367,770	216,292	-41.19
PHILIPPINES	574	277	-51.74	1,443	909	-37.01
MALAYSIA	973,004	801,853	-17.59	869,340	706,935	-18.68
VIET NAM	290,689	120,000	-58.72	158,853	74,776	-52.93
MALDIVES	830	974	17.35	1,600	2,064	29.00
INDIA	493,478	179,999	-63.52	436,427	143,230	-67.18
IRAN (ISLAMIC REPUBLIC OF)	0	10,000	-	0	6,000	-
SAUDI ARABIA	10,000	0	-100.00	9,690	0	-100.00
ISRAEL	171,680	43,384	-74.73	120,309	42,368	-64.78
JORDAN	15,747	23,155	47.04	17,539	14,350	-18.18
LEBANON	0	13,000	-	0	11,800	-
YEMEN	7,278	0	-100.00	5,501	0	-100.00
OMAN	12,450	0	-100.00	6,583	0	-100.00
SYRIA ARAB REPUBLIC	140,550	60,186	-57.18	95,493	47,780	-49.96
TURKEY	110,832	240,585	117.07	47,352	116,155	145.30
UNITED ARAB EMIRATES	380,518	563,142	47.99	231,151	310,248	34.22
EGYPT	78,089	176,203	125.64	75,788	147,524	94.65
LIBYAN ARAB JAMAHIRIYA	20,000	61,999	210.00	18,400	60,159	226.95
MOROCCO	441,500	112,000	-74.63	270,385	70,990	-73.74
TUNISIA	40,000	0	-100.00	41,979	0	-100.00
ALGERIA	207,870	244,242	17.50	202,335	196,206	-3.03
REUNION	280	0	-100.00	133	0	-100.00
SOUTH AFRICA	99,529	20,000	-79.91	85,240	11,000	-87.10
MAURITIUS	6,009	31,498	424.18	4,815	26,700	454.52
AUSTRALIA	25,500	30,190	18.39	36,146	38,482	6.46
NEW ZEALAND	0	17	-	0	286	-
UNITED STATES	7,791,541	6,859,850	-11.96	7,110,416	6,280,868	-11.67
CANADA	306,353	168,129	-45.12	265,982	151,993	-42.86
MEXICO	35,000	102,000	191.43	22,750	55,447	143.72
GUATEMALA	0	1,294	-	0	1,672	-
PANAMA	10,000	35,000	250.00	17,350	34,575	99.28
SURINAME	207	646	212.08	810	3,800	369.14
CHILE	0	7,650	-	0	1,771	-
VENEZUELA	342,985	186,900	-45.51	308,628	167,546	-45.71
ARGENTINA	73	4,162	5,601.37	202	2,980	1,375.25
BRAZIL	858,224	592,937	-30.91	682,525	435,171	-36.24
COLOMBIA	46,000	0	-100.00	28,830	0	-100.00
URUGUAY	0	8,300	-	0	5,000	-
DOMINICAN REPUBLIC	847,407	858,941	1.36	625,079	609,102	-2.56
DOMINICA	72,000	0	-100.00	17,280	0	-100.00
UNITED KINGDOM	35,000	10,625	-69.64	23,645	5,534	-76.60
NETHERLANDS	1,259,395	480,657	-61.83	1,011,938	325,545	-67.83
FRANCE	527,223	479,524	-9.05	478,705	433,065	-9.53
GERMANY, FED. REP. OF	697,493	499,219	-28.43	727,612	427,260	-41.28
AUSTRIA	46	0	-100.00	144	0	-100.00
BELGIUM	377,975	76,067	-79.88	355,826	52,794	-85.16
NORWAY	0	18,000	-	0	14,985	-
SWEDEN	14,558	10,558	-27.48	20,325	13,889	-31.67
IRELAND	15,000	0	-100.00	102,975	0	-100.00
ITALY	72,920	34,932	-52.10	86,560	45,994	-46.86
SPAIN	97,000	117,249	20.88	66,038	79,139	19.84
PORTUGAL	161,000	188,314	16.97	196,566	232,050	18.05
GREECE	322,190	274,527	-14.79	320,510	223,609	-30.23
POLAND	99,681	152,000	52.49	71,971	95,181	32.25
ROMANIA	0	1,000	-	0	1,450	-
BULGARIA	0	21,499	-	0	13,450	-
UKRAINE	0	17,584	-	0	9,204	-
LITHUANIA	0	828	-	0	790	-
CROATIA	0	17,763	-	0	14,681	-
RUSSIA FEDERATION	120,020	76,999	-35.84	93,423	49,960	-46.52
<b>-BIJI PALA &amp; BUNGANYA DAN KAPI</b>	<b>11,917,932</b>	<b>12,524,485</b>	<b>5.09</b>	<b>40,824,101</b>	<b>35,504,071</b>	<b>-13.03</b>
JAPAN	400,202	357,107	-10.77	3,170,125	2,673,103	-15.68
HONG KONG	2,568	31,071	1,109.93	21,924	148,233	576.12
KOREA, REPUBLIC OF	233,433	272,919	16.92	378,947	507,125	33.82
TAIWAN	598	56,758	9,391.30	1,503	67,879	4,416.23
CHINA	36,477	38,035	4.27	77,824	36,700	-52.84
THAILAND	140,916	93,612	-33.57	727,505	517,598	-28.85
SINGAPORE	788,112	407,662	-48.27	4,406,818	2,505,427	-43.15
PHILIPPINES	41,356	49,788	20.39	127,115	137,667	8.30
MALAYSIA	644,226	566,540	-12.06	1,811,856	670,304	-63.00
MYANMAR (FORM. BURMA)	6,247	0	-100.00	21,106	0	-100.00
VIET NAM	4,165,615	5,612,024	34.72	7,456,841	8,515,829	14.20

TABEL 5. PERKEMBANGAN EKSPOR INDONESIA MENURUT KOMODITI DAN NEGARA TUJUAN

JENIS BARANG	BERAT BERSIH (KG)		PERUB	NILAI FOB (US \$)		PERUB
	JAN-AGT 2008	JAN-AGT 2009	%	JAN-AGT 2008	JAN-AGT 2009	%
	(1)	(2)	(3)	(4)	(5)	(6)
MALDIVES	121	0	-100.00	163	0	-100.00
INDIA	672,223	726,223	8.05	2,586,855	2,238,132	-13.48
PAKISTAN	123,772	110,242	-10.93	674,223	483,947	-28.22
BANGLADESH	88,142	216,625	145.77	458,354	792,222	72.84
AFGHANISTAN	8,000	0	-100.00	64,000	0	-100.00
IRAN (ISLAMIC REPUBLIC OF)	0	114,000	-	0	66,767	-
SAUDI ARABIA	425	19,683	4,531.29	213	12,981	5,994.37
ISRAEL	9,987	0	-100.00	49,136	0	-100.00
KUWAIT	0	1,555	-	0	5,450	-
JORDAN	3,275	5,916	80.64	8,115	7,357	-9.34
LEBANON	0	13,499	-	0	58,675	-
YEMEN	3,146	0	-100.00	9,778	0	-100.00
UNITED ARAB EMIRATES	147,987	36,694	-75.20	435,924	52,149	-88.04
EGYPT	14,445	4,578	-68.31	51,421	4,556	-91.14
MOROCCO	80,376	72,282	-10.07	303,630	364,610	20.08
GHANA	29,999	29,998	0.00	166,800	180,750	8.36
NIGERIA	46,738	56,998	21.95	171,800	106,100	-38.24
BENIN	40,534	18,000	-55.59	12,111	14,400	18.90
SOUTH AFRICA	0	36,700	-	0	230,790	-
AUSTRALIA	70,219	128,485	82.98	270,805	524,835	93.81
EAST TIMOR	0	3,851	-	0	536	-
UNITED STATES	869,570	988,490	13.68	2,918,783	3,619,662	24.01
CANADA	27,950	60,284	115.69	88,139	198,207	124.88
MEXICO	11,821	15,057	27.38	8,827	21,556	144.21
CHILE	14,168	0	-100.00	67,315	0	-100.00
ARGENTINA	242,844	183,472	-24.45	372,657	423,759	13.71
BRAZIL	31,040	51,981	67.46	145,474	92,145	-36.66
DOMINICAN REPUBLIC	20,355	26,767	31.50	72,125	71,944	-0.25
UNITED KINGDOM	2,488	4,953	99.08	10,117	9,602	-5.09
NETHERLANDS	1,305,998	801,038	-38.66	5,361,234	3,619,606	-32.49
FRANCE	39,179	56,023	42.99	297,172	415,609	39.85
GERMANY, FED. REP. OF	408,696	451,274	10.42	2,212,068	2,273,442	2.77
AUSTRIA	16	0	-100.00	53	0	-100.00
BELGIUM	550,941	435,479	-20.96	3,047,201	2,036,017	-33.18
SWITZERLAND	1	0	-100.00	1	0	-100.00
ITALY	324,722	172,024	-47.02	1,695,460	1,035,602	-38.92
SPAIN	117,475	85,299	-27.39	604,405	389,632	-35.53
PORTUGAL	0	14,500	-	0	53,938	-
UKRAINE	28,500	0	-100.00	91,370	0	-100.00
RUSSIA FEDERATION	123,148	96,999	-21.23	366,808	319,228	-12.97
<b>-PANILI</b>	<b>92,916</b>	<b>117,814</b>	<b>26.80</b>	<b>1,204,244</b>	<b>1,340,896</b>	<b>11.35</b>
JAPAN	281	200	-28.83	4,770	6,865	43.92
HONG KONG	166	25	-84.94	2,110	622	-70.52
TAIWAN	45	98	117.78	1,846	210	-88.62
CHINA	1,205	3,901	223.73	28,444	53,545	88.25
SINGAPORE	520	8,417	1,518.65	4,032	98,863	2,351.96
MALAYSIA	3,464	2,646	-23.61	10,213	4,129	-59.57
TURKEY	0	183	-	0	5,576	-
AUSTRALIA	502	988	96.81	11,415	19,298	69.06
NEW ZEALAND	0	204	-	0	5,316	-
UNITED STATES	67,790	58,763	-13.32	764,930	726,920	-4.97
CANADA	1	8,999	899,800.00	2	128,790	6,439,400.00
MEXICO	50	0	-100.00	200	0	-100.00
DOMINICA	270	150	-44.44	8,120	3,473	-57.23
UNITED KINGDOM	2,675	849	-68.26	62,796	19,149	-69.51
NETHERLANDS	11,000	29,687	169.88	225,500	218,707	-3.01
FRANCE	400	0	-100.00	3,300	0	-100.00
GERMANY, FED. REP. OF	4,547	2,601	-42.80	76,566	45,828	-40.15
SWITZERLAND	0	103	-	0	3,605	-
<b>-LAINNYA</b>	<b>14,142,752</b>	<b>11,390,881</b>	<b>-19.46</b>	<b>15,362,532</b>	<b>12,436,993</b>	<b>-19.04</b>
JAPAN	288,962	327,443	13.32	380,054	585,159	53.97
HONG KONG	36,916	27,719	-24.91	155,788	163,009	4.64
KOREA, REPUBLIC OF	23,863	2,670	-88.81	38,037	8,371	-77.99
TAIWAN	69,960	251,499	259.49	211,589	512,214	142.08
CHINA	160,946	35,582	-77.89	31,742	11,106	-65.01
THAILAND	58,448	42,351	-27.54	155,882	130,487	-16.29
SINGAPORE	885,138	641,868	-27.48	1,069,418	358,688	-66.46
PHILIPPINES	51,123	122	-99.76	19,372	384	-98.02
MALAYSIA	1,916,671	742,760	-61.25	1,310,626	949,693	-27.54
MYANMAR (FORM. BURMA)	6,738	12,000	78.09	22,763	4,420	-80.58
BRUNEI DARUSSALAM	29,574	5,840	-80.25	59,098	7,683	-87.00
NEPAL	45,558	0	-100.00	51,066	0	-100.00

TABEL 5. PERKEMBANGAN EKSPOR INDONESIA MENURUT KOMODITI DAN NEGARA TUJUAN

JENIS BARANG	BERAT BERSIH (KG)		PERUB	NILAI FOB (US \$)		PERUB
	JAN-AGT 2008	JAN-AGT 2009	%	JAN-AGT 2008	JAN-AGT 2009	%
	(1)	(2)	(3)	(4)	(5)	(6)
VIET NAM	1,153,605	1,118,396	-3.05	1,379,619	1,218,315	-11.69
MALDIVES	21	0	-100.00	86	0	-100.00
INDIA	1,900,355	2,024,052	6.51	3,314,290	2,378,695	-28.23
PAKISTAN	473,231	100,963	-78.67	236,869	72,402	-69.43
BANGLADESH	4,474,876	4,079,220	-8.84	1,674,396	1,831,346	9.37
IRAN (ISLAMIC REPUBLIC OF)	0	32,360	-	0	163,051	-
SAUDI ARABIA	548,778	421,128	-23.26	920,163	803,174	-12.71
ISRAEL	10,000	36,350	263.50	2,300	13,965	507.17
KUWAIT	0	6,492	-	0	22,753	-
JORDAN	37,160	35,825	-3.59	32,820	12,693	-61.33
YEMEN	18,114	2,000	-88.96	53,325	3,500	-93.44
SYRIA ARAB REPUBLIC	172,050	101,564	-40.97	45,035	39,448	-12.41
UNITED ARAB EMIRATES	372,022	99,226	-73.33	246,505	111,990	-54.57
BAHRAIN	8,000	0	-100.00	1,200	0	-100.00
EGYPT	283,291	50,388	-82.21	168,187	37,156	-77.91
MOROCCO	0	32,767	-	0	52,460	-
ALGERIA	0	9,176	-	0	11,500	-
TANZANIA, UNITED REPUBLIC OF	45	0	-100.00	10	0	-100.00
TOGO	24,143	0	-100.00	86,195	0	-100.00
SOUTH AFRICA	66,520	15,920	-76.07	22,338	7,120	-68.13
AUSTRALIA	41,080	77,985	89.84	140,891	154,864	9.92
NEW ZEALAND	4,020	4,317	7.39	33,412	26,660	-20.21
MICRONESIA, FEDERATED STATES	94	0	-100.00	154	0	-100.00
EAST TIMOR	0	930	-	0	220	-
UNITED STATES	448,892	385,435	-14.14	1,823,771	1,044,494	-42.73
CANADA	12,092	141	-98.83	13,112	464	-96.46
MEXICO	4,178	3,185	-23.77	3,120	3,930	25.96
ARGENTINA	338	1,383	309.17	640	3,643	469.22
BRAZIL	42,000	24,908	-40.70	202,008	133,227	-34.05
UNITED KINGDOM	33,028	4,296	-86.99	129,070	9,529	-92.62
NETHERLANDS	246,298	213,572	-13.29	309,945	284,933	-8.07
FRANCE	70,083	148,904	112.47	563,706	969,650	72.01
GERMANY, FED. REP. OF	26,027	22,630	-13.05	25,901	61,317	136.74
AUSTRIA	143	0	-100.00	453	0	-100.00
BELGIUM	25,013	235,398	841.10	20,262	222,598	998.60
SWITZERLAND	809	94	-88.38	2,838	678	-76.11
ITALY	319	1,023	220.69	1,025	3,852	275.80
SPAIN	46,521	0	-100.00	376,688	0	-100.00
PORTUGAL	1,441	0	-100.00	3,013	0	-100.00
GREECE	3	0	-100.00	9	0	-100.00
POLAND	11,533	0	-100.00	5,353	0	-100.00
UKRAINE	8,050	10,114	25.64	16,076	5,792	-63.97
LATVIA	4,674	0	-100.00	2,283	0	-100.00
CROATIA	8	0	-100.00	29	0	-100.00
CZECH REPUBLIC	0	885	-	0	360	-
<b>TEBAKAU</b>	<b>19,500,192</b>	<b>23,750,730</b>	<b>21.80</b>	<b>48,513,017</b>	<b>69,389,125</b>	<b>43.03</b>
JAPAN	20,380	59,095	189.97	41,595	121,099	191.14
KOREA, REPUBLIC OF	0	97,200	-	0	68,040	-
TAIWAN	0	207,000	-	0	4,910	-
CHINA	343,855	493,342	43.47	2,172,382	2,668,805	22.85
SINGAPORE	6,067	261,070	4,203.12	6,589	1,181,834	17,836.47
PHILIPPINES	1,327,114	990,830	-25.34	2,859,373	1,965,210	-31.27
MALAYSIA	1,083,447	2,359,097	117.74	2,879,127	9,944,108	245.39
CAMBODIA	4,800	57,600	1,100.00	3,600	8,064	124.00
VIET NAM	399,968	9,999	-97.50	353,620	10,250	-97.10
SRI LANKA	343,310	261,079	-23.95	5,302,277	4,396,511	-17.08
YEMEN	9	0	-100.00	60	0	-100.00
UNITED ARAB EMIRATES	267,000	0	-100.00	620,010	0	-100.00
EGYPT	1,460,226	2,649,375	81.44	2,694,127	5,547,304	105.90
MOROCCO	0	71,280	-	0	74,844	-
TUNISIA	319,800	119,800	-62.54	609,696	322,670	-47.08
ALGERIA	0	125,000	-	0	175,635	-
CAMEROON	0	34,560	-	0	13,133	-
SENEGAL	0	50,014	-	0	64,522	-
MAURITANIA	0	20,000	-	0	75,600	-
GAMBIA	0	10,000	-	0	24,800	-
SOUTH AFRICA	417,199	496,562	19.02	924,262	1,673,099	81.02
AUSTRALIA	76,800	185,245	141.20	449,280	404,190	-10.04
SAINT VINCENT AND THE GRENAD	0	18,000	-	0	11,700	-
UNITED STATES	3,400,231	2,841,311	-16.44	4,734,508	4,893,224	3.35
HONDURAS	100,629	41,073	-59.18	457,393	365,542	-20.08
NICARAGUA	235,220	269,379	14.52	871,956	1,964,841	125.34
CHILE	0	57,600	-	0	20,160	-

TABEL 5. PERKEMBANGAN EKSPOR INDONESIA MENURUT KOMODITI DAN NEGARA TUJUAN

JENIS BARANG	BERAT BERSIH (KG)		PERUB	NILAI FOB (US \$)		PERUB
	JAN-AGT 2008	JAN-AGT 2009	%	JAN-AGT 2008	JAN-AGT 2009	%
	(1)	(2)	(3)	(4)	(5)	(6)
BRAZIL	5	0	-100.00	7	0	-100.00
PARAGUAY	136,620	160,000	17.11	351,987	228,800	-35.00
PUERTO RICO	486,337	432,004	-11.17	974,380	1,220,083	25.22
DOMINICAN REPUBLIC	269,916	215,933	-20.00	2,385,813	2,914,215	22.15
EL SALVADOR	0	9,000	-	0	71,211	-
UNITED KINGDOM	368,377	79,200	-78.50	570,739	213,840	-62.53
NETHERLANDS	645,643	1,161,469	79.89	1,861,481	3,270,209	75.68
FRANCE	271,638	567,415	108.89	638,999	1,449,076	126.77
GERMANY, FED. REP. OF	497,234	826,137	66.15	4,013,785	4,378,496	9.09
BELGIUM	3,131,819	4,465,730	42.59	9,072,832	12,537,509	38.19
SWITZERLAND	62,940	135,711	115.62	242,796	542,870	123.59
DENMARK	0	195,963	-	0	630,864	-
IRELAND	0	316,800	-	0	1,018,710	-
ITALY	72,377	672,485	829.14	166,218	1,754,145	955.33
SPAIN	314,063	209,865	-33.18	656,878	944,387	43.77
GREECE	0	99,000	-	0	25,800	-
POLAND	0	158,400	-	0	228,560	-
BELARUS	0	98,891	-	0	159,887	-
UKRAINE	272,520	171,159	-37.19	254,576	282,777	11.08
LITHUANIA	80,179	80,307	0.16	58,122	70,268	20.90
LATVIA	60,000	0	-100.00	43,200	0	-100.00
RUSSIA FEDERATION	3,024,469	1,909,750	-36.86	2,241,349	1,447,323	-35.43
<b>BIJI COKLAT</b>	<b>249,945,290</b>	<b>273,578,616</b>	<b>9.46</b>	<b>551,587,500</b>	<b>636,824,805</b>	<b>15.45</b>
JAPAN	288,475	532,500	84.59	768,279	1,433,082	86.53
HONG KONG	18,000	0	-100.00	2,376	0	-100.00
KOREA, REPUBLIC OF	3	0	-100.00	17	0	-100.00
TAIWAN	1,258	0	-100.00	2,387	0	-100.00
CHINA	12,001,535	5,283,580	-55.98	26,228,141	11,569,110	-55.89
THAILAND	5,472,477	5,000,462	-8.63	11,339,915	11,347,853	0.07
SINGAPORE	30,049,380	34,880,712	16.08	70,516,897	80,651,969	14.37
MALAYSIA	151,363,438	115,687,486	-23.57	326,967,694	266,945,150	-18.36
INDIA	650,000	1,000,000	53.85	1,341,274	2,078,460	54.96
SRI LANKA	45,000	0	-100.00	132,800	0	-100.00
UNITED ARAB EMIRATES	1	0	-100.00	1	0	-100.00
SUDAN	0	75,000	-	0	180,450	-
MAURITIUS	0	3,000,000	-	0	6,450,000	-
SAMOA	0	3,600	-	0	9,720	-
UNITED STATES	19,960,818	65,265,851	226.97	47,943,752	154,659,230	222.58
CANADA	9,000,000	5,200,000	-42.22	16,942,213	12,785,609	-24.53
MEXICO	25,000	599,999	2,300.00	54,165	1,364,041	2,418.31
BRAZIL	20,417,590	32,396,993	58.67	47,694,235	76,284,939	59.95
COSTA RICA	16,000	16,000	0.00	11,840	14,310	20.86
UNITED KINGDOM	500	0	-100.00	32	0	-100.00
NETHERLANDS	100,069	2,236,989	2,135.45	326,538	5,107,129	1,464.02
FRANCE	61,706	0	-100.00	101,882	0	-100.00
GERMANY, FED. REP. OF	375,004	2,136,625	469.76	1,133,831	5,304,991	367.88
BELGIUM	0	12,500	-	0	50,938	-
SWITZERLAND	0	200,000	-	0	473,800	-
DENMARK	4	0	-100.00	11	0	-100.00
SWEDEN	0	41	-	0	186	-
ITALY	32	50,000	156,150.00	112	113,725	101,440.18
SPAIN	99,000	0	-100.00	79,108	0	-100.00
CZECH REPUBLIC	0	278	-	0	113	-
<b>-IKAN TONGKOL/TUNA</b>	<b>50,494,355</b>	<b>51,021,661</b>	<b>1.04</b>	<b>105,266,221</b>	<b>107,597,475</b>	<b>2.21</b>
JAPAN	10,547,970	13,805,908	30.89	43,375,648	53,779,498	23.99
HONG KONG	2,238,615	1,012,403	-54.78	2,915,820	1,479,990	-49.24
KOREA, REPUBLIC OF	1,089,212	656,169	-39.76	1,998,865	1,188,291	-40.55
TAIWAN	1,812,658	2,903,496	60.18	2,543,542	3,479,706	36.81
CHINA	4,586,290	3,545,973	-22.68	2,680,888	2,040,361	-23.89
THAILAND	15,352,617	16,143,235	5.15	19,506,819	12,549,784	-35.66
SINGAPORE	1,196,585	1,201,916	0.45	2,913,661	2,750,796	-5.59
PHILIPPINES	467,296	104,610	-77.61	305,129	92,434	-69.71
MALAYSIA	654,971	531,693	-18.82	1,212,928	641,551	-47.11
VIET NAM	5,839,377	3,474,751	-40.49	5,063,384	5,127,974	1.28
SRI LANKA	156,631	221,407	41.36	309,965	195,940	-36.79
IRAN (ISLAMIC REPUBLIC OF)	0	440,362	-	0	516,113	-
ISRAEL	215,841	272,687	26.34	381,819	430,200	12.67
KUWAIT	2,649	3,339	26.05	21,829	13,810	-36.74
JORDAN	713	1,400	96.35	8,190	16,460	100.98
LEBANON	12,627	21,038	66.61	42,603	71,007	66.67
OMAN	52,000	0	-100.00	57,450	0	-100.00
UNITED ARAB EMIRATES	54,705	116,150	112.32	144,186	308,069	113.66

TABEL 5. PERKEMBANGAN EKSPOR INDONESIA MENURUT KOMODITI DAN NEGARA TUJUAN

JENIS BARANG	BERAT BERSIH (KG)		PERUB	NILAI FOB (US \$)		PERUB
	JAN-AGT 2008	JAN-AGT 2009	%	JAN-AGT 2008	JAN-AGT 2009	%
	(1)	(2)	(3)	(4)	(5)	(6)
QATAR	0	400	-	0	3,240	-
BAHRAIN	0	400	-	0	4,000	-
EGYPT	571,739	898,000	57.06	549,154	744,262	35.53
LIBYAN ARAB JAMAHIRIYA	0	315,000	-	0	1,248,930	-
TUNISIA	0	266,127	-	0	284,279	-
REUNION	12,000	0	-100.00	54,960	0	-100.00
SOUTH AFRICA	260,000	7	-100.00	372,840	10	-100.00
MAURITIUS	93,430	66,051	-29.30	277,935	118,924	-57.21
AUSTRALIA	79,779	94,695	18.70	289,889	225,502	-22.21
NEW ZEALAND	53,876	91,004	68.91	145,732	119,655	-17.89
AMERICAN SAMOA	216,864	0	-100.00	108,434	0	-100.00
EAST TIMOR	0	3,588	-	0	6,341	-
UNITED STATES	3,568,959	4,077,818	14.26	16,043,278	17,738,496	10.57
CANADA	105,857	33,793	-68.08	746,370	69,988	-90.62
MEXICO	202,069	43,580	-78.43	1,175,970	358,226	-69.54
PANAMA	0	28,000	-	0	20,200	-
PERU	0	51,405	-	0	75,016	-
PUERTO RICO	0	14,257	-	0	77,421	-
DOMINICAN REPUBLIC	0	42,928	-	0	70,189	-
UNITED KINGDOM	13,484	73,460	444.79	44,380	581,815	1,210.98
NETHERLANDS	357,952	108,215	-69.77	234,869	162,874	-30.65
FRANCE	15,898	8,866	-44.23	50,202	30,020	-40.20
GERMANY, FED. REP. OF	34,859	46,793	34.24	263,065	88,298	-66.43
AUSTRIA	11,691	24,220	107.17	11,691	24,220	107.17
BELGIUM	152,594	82,405	-46.00	380,036	394,144	3.71
SWITZERLAND	0	1,210	-	0	5,738	-
FINLAND	16,080	45,359	182.08	207,774	135,180	-34.94
ITALY	264,942	30,774	-88.38	467,802	68,646	-85.33
GREECE	21,960	0	-100.00	42,608	0	-100.00
UKRAINE	27,224	318	-98.83	28,365	1,620	-94.29
SLOVENIA	0	24,630	-	0	24,630	-
RUSSIA FEDERATION	132,341	91,821	-30.62	288,141	233,627	-18.92
<b>-UBUR-UBUR</b>	<b>5,576,055</b>	<b>3,212,015</b>	<b>-42.40</b>	<b>10,507,041</b>	<b>6,290,884</b>	<b>-40.13</b>
JAPAN	1,230,033	1,074,322	-12.66	3,242,535	2,413,979	-25.55
HONG KONG	145,155	91,864	-36.71	488,447	287,315	-41.18
KOREA, REPUBLIC OF	448,907	584,586	30.22	870,249	1,015,027	16.64
TAIWAN	476,696	482,426	1.20	736,833	725,732	-1.51
CHINA	202,016	104,399	-48.32	91,962	113,340	23.25
MACAU	338	0	-100.00	1,058	0	-100.00
THAILAND	44,977	715	-98.41	34,995	3,450	-90.14
SINGAPORE	89,830	16,050	-82.13	118,695	41,820	-64.77
MALAYSIA	157,402	54,246	-65.54	136,919	76,134	-44.39
VIET NAM	663,113	154,269	-76.74	420,924	158,166	-62.42
INDIA	5,000	0	-100.00	2,000	0	-100.00
IRAN (ISLAMIC REPUBLIC OF)	369	13	-96.48	1,292	139	-89.24
SAUDI ARABIA	0	8,500	-	0	2,848	-
ISRAEL	6,816	1,229	-81.97	25,241	705	-97.21
KUWAIT	1,656	0	-100.00	2,859	0	-100.00
JORDAN	1,564	220	-85.93	3,531	460	-86.97
LEBANON	133	0	-100.00	659	0	-100.00
SYRIA ARAB REPUBLIC	183	0	-100.00	1,040	0	-100.00
TURKEY	2,935	0	-100.00	4,502	0	-100.00
UNITED ARAB EMIRATES	1,918	1,911	-0.36	1,536	3,801	147.46
CYPRUS	38	0	-100.00	378	0	-100.00
SOUTH AFRICA	145,744	91,034	-37.54	437,242	301,491	-31.05
MAURITIUS	129	255	97.67	775	1,393	79.74
AUSTRALIA	6,924	3,749	-45.85	26,472	14,592	-44.88
NEW ZEALAND	278	470	69.06	569	484	-14.94
UNITED STATES	980,737	183,583	-81.28	2,151,834	429,807	-80.03
CANADA	281,543	173,187	-38.49	647,626	430,312	-33.56
VENEZUELA	117	0	-100.00	200	0	-100.00
ARGENTINA	752	140	-81.38	2,000	1,105	-44.75
BRAZIL	2,642	316	-88.04	1,629	875	-46.29
PERU	314	0	-100.00	722	0	-100.00
DOMINICA	68	0	-100.00	879	0	-100.00
UNITED KINGDOM	95,021	30,858	-67.53	124,414	23,897	-80.79
NETHERLANDS	64,913	14,194	-78.13	106,625	16,532	-84.50
FRANCE	229,533	37,474	-83.67	403,006	39,519	-90.19
GERMANY, FED. REP. OF	108,182	28,930	-73.26	121,159	29,565	-75.60
AUSTRIA	5,789	1,484	-74.37	10,196	3,216	-68.46
BELGIUM	48,827	40,295	-17.47	125,376	92,410	-26.29
SWITZERLAND	2,740	842	-69.27	4,258	1,320	-69.00
DENMARK	7,933	279	-96.48	4,435	748	-83.13

TABEL 5. PERKEMBANGAN EKSPOR INDONESIA MENURUT KOMODITI DAN NEGARA TUJUAN

JENIS BARANG	BERAT BERSIH (KG)		PERUB	NILAI FOB (US \$)		PERUB
	JAN-AGT 2008	JAN-AGT 2009	%	JAN-AGT 2008	JAN-AGT 2009	%
	(1)	(2)	(3)	(4)	(5)	(6)
NORWAY	781	0	-100.00	1,132	0	-100.00
SWEDEN	5,807	303	-94.78	7,033	507	-92.79
FINLAND	0	209	-	0	259	-
ITALY	58,870	19,441	-66.98	84,041	50,134	-40.35
SPAIN	6,387	883	-86.18	6,519	499	-92.35
PORTUGAL	3,358	229	-93.18	3,375	750	-77.78
ICELAND	0	34	-	0	119	-
GREECE	2,576	1,666	-35.33	5,744	1,896	-66.99
HUNGARY	3,498	265	-92.42	5,892	430	-92.70
POLAND	4,878	1,617	-66.85	4,555	1,445	-68.28
ROMANIA	410	0	-100.00	856	0	-100.00
BULGARIA	22	114	418.18	125	488	290.40
UKRAINE	1,681	0	-100.00	2,311	0	-100.00
LITHUANIA	2,552	57	-97.77	3,168	197	-93.78
ESTONIA	619	0	-100.00	768	0	-100.00
CROATIA	108	0	-100.00	1,335	0	-100.00
MALTA	27	0	-100.00	194	0	-100.00
CZECH REPUBLIC	3,069	2,366	-22.91	6,079	1,731	-71.52
RUSSIA FEDERATION	20,147	2,991	-85.15	18,842	2,247	-88.07
<b>-KEPITING, KERANG-KERANGAN</b>	<b>35,475,576</b>	<b>29,773,806</b>	<b>-16.07</b>	<b>129,278,714</b>	<b>79,726,100</b>	<b>-38.33</b>
JAPAN	926,717	718,164	-22.50	2,786,697	2,994,415	7.45
HONG KONG	3,386,351	1,885,792	-44.31	8,646,556	4,110,164	-52.46
KOREA, REPUBLIC OF	2,371,563	1,332,598	-43.81	5,912,203	4,098,069	-30.68
TAIWAN	1,851,829	3,626,300	95.82	3,367,825	5,208,993	54.67
CHINA	2,041,886	4,944,046	142.13	3,183,074	3,296,468	3.56
MACAU	6,984	9,858	41.15	7,078	10,162	43.57
THAILAND	709,293	1,242,648	75.20	1,218,053	1,090,326	-10.49
SINGAPORE	2,083,447	1,890,462	-9.26	5,026,506	4,936,602	-1.79
PHILIPPINES	1,354	7,116	425.55	32,788	46,458	41.69
MALAYSIA	2,808,240	1,913,111	-31.88	5,758,670	2,411,187	-58.13
VIET NAM	6,231,667	1,446,956	-76.78	4,955,997	1,277,928	-74.21
INDIA	511,187	181,347	-64.52	1,020,805	203,879	-80.03
SRI LANKA	55,020	92,500	68.12	32,557	12,950	-60.22
SAUDI ARABIA	27,800	0	-100.00	37,594	0	-100.00
ISRAEL	91	0	-100.00	530	0	-100.00
KUWAIT	0	20	-	0	200	-
LEBANON	0	33,651	-	0	114,528	-
TURKEY	34,029	229,063	573.14	45,580	339,082	643.93
UNITED ARAB EMIRATES	9,012	0	-100.00	16,410	0	-100.00
CYPRUS	85,067	182,419	114.44	210,514	507,941	141.29
EGYPT	140,323	104,815	-25.30	170,660	132,911	-22.12
GHANA	0	718	-	0	1,391	-
GAMBIA	31,680	0	-100.00	30,096	0	-100.00
SOUTH AFRICA	16,105	9,083	-43.60	31,300	12,070	-61.44
MAURITIUS	44,692	178,003	298.29	121,149	380,128	213.77
AUSTRALIA	145,076	297,148	104.82	986,160	1,084,869	10.01
NEW ZEALAND	45	0	-100.00	222	0	-100.00
UNITED STATES	5,022,552	3,730,402	-25.73	65,398,176	32,102,119	-50.91
CANADA	164,066	160,781	-2.00	1,014,530	729,295	-28.11
MEXICO	144,042	226,996	57.59	321,250	436,842	35.98
HONDURAS	0	10,886	-	0	23,400	-
PANAMA	80,153	80,238	0.11	243,946	277,445	13.73
URUGUAY	0	27,976	-	0	12,589	-
PUERTO RICO	143,343	409,004	185.33	495,544	1,439,640	190.52
DOMINICAN REPUBLIC	7,715	7,554	-2.09	47,978	25,285	-47.30
MARTINIQUE	10,431	8,140	-21.96	24,248	13,884	-42.74
GUADELOUPE	0	15,000	-	0	26,200	-
UNITED KINGDOM	72,966	22,194	-69.58	1,190,197	176,561	-85.17
NETHERLANDS	221,340	67,172	-69.65	1,488,528	476,988	-67.96
FRANCE	66,638	74,343	11.56	119,442	215,924	80.78
GERMANY, FED. REP. OF	38,380	166,375	333.49	115,464	426,600	269.47
AUSTRIA	325	8	-97.54	720	33	-95.42
BELGIUM	104,280	91,625	-12.14	213,638	375,169	75.61
SWITZERLAND	935	4,796	412.94	895	12,829	1,333.41
DENMARK	15	150	900.00	15	638	4,153.33
SWEDEN	43	0	-100.00	250	0	-100.00
ITALY	4,694,719	3,816,393	-18.71	11,707,761	9,417,781	-19.56
SPAIN	475,064	48,110	-89.87	1,357,630	109,970	-91.90
PORTUGAL	321,835	312,025	-3.05	892,342	665,496	-25.42
GREECE	283,061	24,000	-91.52	782,059	45,600	-94.17
ALBANIA	0	15,680	-	0	66,055	-
CROATIA	18,278	83,613	357.45	53,491	250,790	368.85
MALTA	9,602	42,031	337.73	23,775	116,386	389.53

TABEL 5. PERKEMBANGAN EKSPOR INDONESIA MENURUT KOMODITI DAN NEGARA TUJUAN

JENIS BARANG	BERAT BERSIH (KG)		PERUB	NILAI FOB (US \$)		PERUB
	JAN-AGT 2008	JAN-AGT 2009	%	JAN-AGT 2008	JAN-AGT 2009	%
	(1)	(2)	(3)	(4)	(5)	(6)
RUSSIA FEDERATION	76,335	2,496	-96.73	187,811	11,860	-93.69
<b>-BEKICOT</b>	<b>2,277,097</b>	<b>1,730,880</b>	<b>-23.99</b>	<b>6,560,378</b>	<b>4,571,719</b>	<b>-30.31</b>
JAPAN	0	285	-	0	361	-
HONG KONG	745,753	393,090	-47.29	3,829,735	2,034,995	-46.86
KOREA, REPUBLIC OF	29,761	35,353	18.79	78,215	97,219	24.30
TAIWAN	889,157	670,845	-24.55	1,090,014	796,980	-26.88
CHINA	1,530	3,500	128.76	6,120	3,500	-42.81
MACAU	4,308	1,290	-70.06	4,368	1,290	-70.47
THAILAND	9,160	8,697	-5.05	7,610	6,539	-14.07
SINGAPORE	64,385	152,780	137.29	177,213	343,069	93.59
MALAYSIA	26,615	56,357	111.75	17,462	38,398	119.89
VIET NAM	0	240	-	0	720	-
GHANA	0	2,376	-	0	4,600	-
SOUTH AFRICA	140,416	85,556	-39.07	377,443	262,650	-30.41
AUSTRALIA	0	42	-	0	127	-
UNITED STATES	34,998	14,225	-59.35	101,365	44,677	-55.92
CANADA	226,453	173,653	-23.32	505,579	475,957	-5.86
MEXICO	9,569	0	-100.00	24,700	0	-100.00
NETHERLANDS	0	19,447	-	0	67,025	-
FRANCE	70,994	113,144	59.37	253,854	393,612	55.05
BELGIUM	23,998	0	-100.00	86,700	0	-100.00
<b>-IKAN LAINNYA</b>	<b>136,761,077</b>	<b>175,690,409</b>	<b>28.47</b>	<b>199,907,069</b>	<b>206,962,413</b>	<b>3.53</b>
JAPAN	10,289,510	11,471,133	11.48	32,802,985	32,038,975	-2.33
HONG KONG	6,605,845	5,973,743	-9.57	20,452,907	25,107,671	22.76
KOREA, REPUBLIC OF	6,452,424	6,715,402	4.08	10,026,187	9,941,916	-0.84
TAIWAN	9,547,021	6,216,836	-34.88	7,137,452	8,885,575	24.49
CHINA	13,700,753	56,951,308	315.68	11,542,468	22,842,276	97.90
MACAU	4,171	2,100	-49.65	12,555	3,624	-71.14
THAILAND	18,058,844	19,231,579	6.49	21,079,068	13,908,301	-34.02
SINGAPORE	19,031,219	19,404,424	1.96	27,596,706	27,390,961	-0.75
PHILIPPINES	3,062,064	640,673	-79.08	1,434,178	1,257,956	-12.29
MALAYSIA	21,399,703	23,081,709	7.86	19,082,256	21,880,541	14.66
CAMBODIA	70	461	558.57	6,000	3,132	-47.80
BRUNEI DARUSSALAM	1,135	16,247	1,331.45	13,930	45,431	226.14
VIET NAM	14,040,710	11,015,679	-21.54	12,015,823	10,444,888	-13.07
INDIA	53,881	27,220	-49.48	78,803	102,901	30.58
PAKISTAN	113	286	153.10	120	1,266	955.00
BANGLADESH	3	15,610	520,233.33	7,000	4,671	-33.27
SRI LANKA	214,373	988,332	361.03	251,824	1,576,353	525.97
IRAN (ISLAMIC REPUBLIC OF)	85,498	193,341	126.14	243,894	232,176	-4.80
SAUDI ARABIA	378,345	213,497	-43.57	602,672	152,049	-74.77
ISRAEL	551,791	493,458	-10.57	1,401,151	1,183,262	-15.55
KUWAIT	25,496	1,834	-92.81	39,544	10,742	-72.84
JORDAN	24,711	3,419	-86.16	32,425	9,785	-69.82
LEBANON	92,733	22,303	-75.95	85,277	18,208	-78.65
SYRIA ARAB REPUBLIC	9,936	11,174	12.46	15,696	25,538	62.70
TURKEY	29	509	1,655.17	400	3,752	838.00
UNITED ARAB EMIRATES	407,174	162,827	-60.01	768,218	309,666	-59.69
QATAR	1,525	190	-87.54	21,661	2,995	-86.17
BAHRAIN	193	67	-65.28	835	613	-26.59
CYPRUS	1,841	886	-51.87	9,868	1,733	-82.44
EGYPT	533,391	965,042	80.93	550,852	735,089	33.45
MOROCCO	238	160	-32.77	1,744	320	-81.65
TUNISIA	25,000	507,698	1,930.79	34,800	529,745	1,422.26
ALGERIA	123,321	72,726	-41.03	183,997	86,065	-53.22
NAMIBIA	0	742,278	-	0	815,234	-
TANZANIA, UNITED REPUBLIC OF	15,500	0	-100.00	19,200	0	-100.00
KENYA	0	40	-	0	683	-
REUNION	43,200	50,239	16.29	208,440	215,554	3.41
MOZAMBIQUE	334,126	713,308	113.48	433,985	909,833	109.65
TOGO	31,310	0	-100.00	36,764	0	-100.00
GHANA	1,176,000	320,928	-72.71	1,083,978	363,870	-66.43
ANGOLA	0	138,098	-	0	141,000	-
CONGO	15,500	0	-100.00	18,000	0	-100.00
NIGERIA	31,000	0	-100.00	25,600	0	-100.00
SIERRA LEONE	0	21,000	-	0	19,000	-
BENIN	15,500	0	-100.00	18,200	0	-100.00
SOUTH AFRICA	31,810	12,348	-61.18	54,171	20,533	-62.10
MAURITIUS	273,016	417,657	52.98	369,725	714,768	93.32
AUSTRALIA	1,199,377	946,207	-21.11	2,983,894	1,926,958	-35.42
NEW ZEALAND	63,247	63,633	0.61	100,256	137,370	37.02
MICRONESIA, FEDERATED STATES	27,000	3,258	-87.93	5,400	2,280	-57.78

TABEL 5. PERKEMBANGAN EKSPOR INDONESIA MENURUT KOMODITI DAN NEGARA TUJUAN

JENIS BARANG	BERAT BERSIH (KG)		PERUB	NILAI FOB (US \$)		PERUB
	JAN-AGT 2008	JAN-AGT 2009	%	JAN-AGT 2008	JAN-AGT 2009	%
	(1)	(2)	(3)	(4)	(5)	(6)
GUAM	0	61,998	-	0	115,200	-
NEW CALEDONIA	14,290	396	-97.23	15,147	2,018	-86.68
AMERICAN SAMOA	209,309	243,471	16.32	143,671	208,537	45.15
FIJI	35,034	89,878	156.55	37,345	90,667	142.78
KIRIBATI	0	4,252	-	0	6,761	-
SAMOA	651,337	352,425	-45.89	747,091	350,465	-53.09
TONGA	55,785	0	-100.00	67,086	0	-100.00
TUVALU	0	166	-	0	438	-
EAST TIMOR	0	69	-	0	170	-
UNITED STATES	3,577,098	2,559,072	-28.46	13,608,795	9,218,740	-32.26
CANADA	69,601	67,184	-3.47	389,287	292,702	-24.81
MEXICO	390,308	498,770	27.79	1,848,112	2,515,557	36.11
GUATEMALA	0	80,636	-	0	119,002	-
PANAMA	180,938	239,263	32.23	254,437	304,995	19.87
SURINAME	68	186,080	273,547.06	128	151,673	118,394.53
VENEZUELA	668	152	-77.25	2,859	719	-74.85
ARGENTINA	875	1,436	64.11	8,517	6,512	-23.54
BRAZIL	3,917	788	-79.88	3,143	770	-75.50
COLOMBIA	0	25,000	-	0	33,875	-
URUGUAY	105,011	183,560	74.80	78,255	184,619	135.92
PARAGUAY	300	0	-100.00	2,233	0	-100.00
PERU	911	25,522	2,701.54	2,308	33,966	1,371.66
TRINIDAD AND TOBAGO	0	81,000	-	0	92,100	-
PUERTO RICO	310,048	168,004	-45.81	1,590,179	823,821	-48.19
DOMINICAN REPUBLIC	183,424	198,167	8.04	781,540	553,389	-29.19
FRENCH POLYNESIA	115,606	112,000	-3.12	83,802	76,160	-9.12
MARTINIQUE	8,838	8,138	-7.92	20,546	13,881	-32.44
NETHERLANDS ANTILLES	375	0	-100.00	3,000	0	-100.00
GUADELOUPE	17,999	0	-100.00	50,000	0	-100.00
UNITED KINGDOM	310,793	436,394	40.41	735,456	1,202,912	63.56
NETHERLANDS	334,717	458,126	36.87	528,441	921,502	74.38
FRANCE	288,695	360,659	24.93	591,101	831,161	40.61
GERMANY, FED. REP. OF	88,293	121,244	37.32	451,394	925,504	105.03
AUSTRIA	4,646	18,943	307.73	30,842	67,887	120.11
BELGIUM	360,132	289,580	-19.59	1,545,419	951,571	-38.43
SWITZERLAND	5,507	21,245	285.78	30,869	126,472	309.71
DENMARK	36,762	24,758	-32.65	59,651	54,647	-8.39
NORWAY	4,995	5,802	16.16	8,238	6,487	-21.26
SWEDEN	8,595	7,208	-16.14	95,478	88,182	-7.64
FINLAND	0	311	-	0	396	-
IRELAND	1,066	765	-28.24	4,764	1,821	-61.78
ITALY	212,290	224,666	5.83	774,429	728,664	-5.91
SPAIN	109,316	22,353	-79.55	264,867	175,387	-33.78
PORTUGAL	6,043	2,742	-54.63	17,500	47,647	172.27
GREECE	38,060	44,004	15.62	100,867	63,774	-36.77
DEMOCRATIC REPUBLIC OF THE C	396,290	93,000	-76.53	424,368	117,000	-72.43
HUNGARY	6,518	3,722	-42.90	16,624	8,480	-48.99
POLAND	21,490	22,145	3.05	146,139	137,898	-5.64
ROMANIA	679	2,653	290.72	1,500	3,778	151.87
BULGARIA	30	34	13.33	177	280	58.19
YUGOSLAVIA	0	301	-	0	166	-
UKRAINE	78,879	279,304	254.09	118,843	353,583	197.52
LITHUANIA	23,553	423	-98.20	38,399	786	-97.95
ESTONIA	37,115	100	-99.73	194,850	168	-99.91
GEORGIA	387	0	-100.00	339	0	-100.00
CROATIA	79	0	-100.00	1,451	0	-100.00
MALTA	40,842	12,713	-68.87	107,737	13,929	-87.07
SLOVAKIA	0	970	-	0	5,690	-
SLOVENIA	250	700	180.00	3,345	8,622	157.76
CZECH REPUBLIC	10,777	14,925	38.49	94,560	123,264	30.36
RUSSIA FEDERATION	422,891	202,325	-52.16	891,031	792,759	-11.03
<b>-BIJI BUNGA</b>	<b>61,869</b>	<b>42,828</b>	<b>-30.78</b>	<b>1,956,546</b>	<b>1,658,868</b>	<b>-15.21</b>
SINGAPORE	260	90	-65.38	563,952	243,639	-56.80
MALAYSIA	0	3,427	-	0	3,463	-
INDIA	60,840	38,810	-36.21	48,672	51,567	5.95
UNITED KINGDOM	99	81	-18.18	290,299	338,225	16.51
NETHERLANDS	369	365	-1.08	953,314	964,890	1.21
FRANCE	284	45	-84.15	18,512	12,400	-33.02
DENMARK	17	10	-41.18	81,797	44,684	-45.37
<b>-BIJI KAPAS</b>	<b>644,580</b>	<b>416,420</b>	<b>-35.40</b>	<b>166,921</b>	<b>94,762</b>	<b>-43.23</b>
JAPAN	385,000	100,000	-74.03	92,875	14,410	-84.48
TAIWAN	246,780	316,420	28.22	71,832	80,352	11.86

TABEL 5. PERKEMBANGAN EKSPOR INDONESIA MENURUT KOMODITI DAN NEGARA TUJUAN

JENIS BARANG	BERAT BERSIH (KG)		PERUB	NILAI FOB (US \$)		PERUB
	JAN-AGT 2008	JAN-AGT 2009	%	JAN-AGT 2008	JAN-AGT 2009	%
	(1)	(2)	(3)	(4)	(5)	(6)
KUWAIT	12,800	0	-100.00	2,214	0	-100.00
<b>-BIJI LAINNYA</b>	<b>52,448,353</b>	<b>77,712,222</b>	<b>48.17</b>	<b>13,336,710</b>	<b>11,373,010</b>	<b>-14.72</b>
JAPAN	37,317,534	9,386,138	-74.85	2,840,481	491,050	-82.71
HONG KONG	1,339,360	716,405	-46.51	1,668,785	835,874	-49.91
KOREA, REPUBLIC OF	373,647	125,455	-66.42	231,607	117,532	-49.25
TAIWAN	183,139	49,015	-73.24	184,559	38,674	-79.05
CHINA	925,544	2,846,303	207.53	1,232,800	3,207,442	160.18
THAILAND	934,681	6,384,961	583.12	952,990	800,429	-16.01
SINGAPORE	464,638	414,565	-10.78	482,546	362,365	-24.91
PHILIPPINES	246,136	122,249	-50.33	321,618	166,977	-48.08
MALAYSIA	2,863,824	1,581,703	-44.77	3,472,633	1,401,932	-59.63
BRUNEI DARUSSALAM	25,629	14,494	-43.45	64,112	34,128	-46.77
VIET NAM	232,648	81,712	-64.88	367,833	324,890	-11.67
INDIA	314,123	208,540	-33.61	280,550	480,257	71.18
PAKISTAN	21,362	867	-95.94	28,042	1,363	-95.14
SAUDI ARABIA	0	10,269	-	0	11,202	-
JORDAN	1,427	0	-100.00	11,875	0	-100.00
UNITED ARAB EMIRATES	7,055	0	-100.00	34,051	0	-100.00
CAMEROON	1,693	2,716	60.43	450,225	57,625	-87.20
NIGERIA	264	279	5.68	200	67,500	33,650.00
COTE D'IVOIRE	0	360	-	0	93,750	-
AUSTRALIA	35,652	53,201	49.22	88,802	128,544	44.75
EAST TIMOR	4,724	131,350	2,680.48	62,341	81,270	30.36
UNITED STATES	52,124	18,455	-64.59	83,229	2,773	-96.67
COLOMBIA	0	2,400	-	0	240,000	-
UNITED KINGDOM	0	7,200	-	0	20,757	-
NETHERLANDS	48,943	2,934	-94.01	107,763	9,145	-91.51
FRANCE	15,400	490	-96.82	19,558	354	-98.19
GERMANY, FED. REP. OF	4,724	1	-99.98	62,215	4	-99.99
BELGIUM	6,760	0	-100.00	28,392	0	-100.00
ITALY	7,027,322	55,550,070	690.49	259,503	2,374,673	815.08
DEMOCRATIC REPUBLIC OF THE C	0	90	-	0	22,500	-
<b>BULU BEBEK</b>	<b>45,553</b>	<b>118,892</b>	<b>161.00</b>	<b>56,989</b>	<b>85,848</b>	<b>50.64</b>
KOREA, REPUBLIC OF	550	0	-100.00	5,665	0	-100.00
TAIWAN	44,500	118,872	167.13	50,971	85,841	68.41
EAST TIMOR	0	20	-	0	7	-
BRAZIL	252	0	-100.00	173	0	-100.00
FRENCH GUIANA	251	0	-100.00	180	0	-100.00
<b>DAMAR DAN GETAH DAMAR</b>	<b>24,894,187</b>	<b>29,859,796</b>	<b>19.95</b>	<b>19,925,100</b>	<b>24,853,773</b>	<b>24.74</b>
JAPAN	708,000	313,200	-55.76	557,499	254,160	-54.41
KOREA, REPUBLIC OF	1,804,798	1,633,000	-9.52	1,409,988	1,314,912	-6.74
TAIWAN	2,092,893	3,185,689	52.21	1,652,160	2,561,912	55.06
CHINA	172,800	729,600	322.22	135,648	624,000	360.01
THAILAND	443,200	220,265	-50.30	369,082	182,710	-50.50
SINGAPORE	49,990	29,562	-40.86	86,306	42,764	-50.45
PHILIPPINES	172,800	268,800	55.56	140,640	217,440	54.61
MALAYSIA	192,276	132,080	-31.31	161,316	114,814	-28.83
INDIA	5,792,985	9,477,701	63.61	4,537,307	7,867,007	73.38
PAKISTAN	2,361,600	2,700,920	14.37	1,865,625	2,159,040	15.73
BANGLADESH	422,400	921,600	118.18	348,672	744,960	113.66
KUWAIT	0	5,000	-	0	5,091	-
JORDAN	35,200	112,000	218.18	37,876	110,261	191.11
SYRIA ARAB REPUBLIC	144,000	0	-100.00	136,889	0	-100.00
TURKEY	480,000	633,600	32.00	398,784	510,144	27.92
UNITED ARAB EMIRATES	37,218	20,782	-44.16	35,498	19,120	-46.14
MOROCCO	40,363	19,200	-52.43	34,511	15,744	-54.38
NIGERIA	19,200	115,200	500.00	13,440	92,160	585.71
SOUTH AFRICA	57,600	38,400	-33.33	44,928	30,720	-31.62
AUSTRALIA	16,000	51,200	220.00	23,179	51,394	121.73
NEW ZEALAND	19,200	57,600	200.00	14,400	46,176	220.67
UNITED STATES	24,000	0	-100.00	28,200	0	-100.00
MEXICO	0	40,000	-	0	47,000	-
VENEZUELA	0	19,200	-	0	15,360	-
COLOMBIA	230,400	76,800	-66.67	180,672	61,440	-65.99
ECUADOR	96,000	96,000	0.00	81,216	76,800	-5.44
NETHERLANDS	2,726,396	1,936,800	-28.96	2,192,640	1,672,128	-23.74
FRANCE	1,651,197	1,498,398	-9.25	1,327,200	1,217,592	-8.26
GERMANY, FED. REP. OF	2,509,199	2,547,600	1.53	2,129,230	2,389,629	12.23
BELGIUM	192,000	557,600	190.42	134,400	457,080	240.09
FINLAND	288,000	172,800	-40.00	211,200	138,240	-34.55
ITALY	595,200	1,768,400	197.11	483,840	1,415,136	192.48

TABEL 5. PERKEMBANGAN EKSPOR INDONESIA MENURUT KOMODITI DAN NEGARA TUJUAN

JENIS BARANG	BERAT BERSIH (KG)		PERUB	NILAI FOB (US \$)		PERUB
	JAN-AGT 2008	JAN-AGT 2009	%	JAN-AGT 2008	JAN-AGT 2009	%
	(1)	(2)	(3)	(4)	(5)	(6)
SPAIN	76,825	365,600	375.89	54,720	305,400	458.11
PORTUGAL	979,200	0	-100.00	727,968	0	-100.00
POLAND	348,047	95,999	-72.42	277,618	76,831	-72.32
ROMANIA	19,200	19,200	0.00	14,976	16,608	10.90
LATVIA	19,200	0	-100.00	13,536	0	-100.00
RUSSIA FEDERATION	76,800	0	-100.00	63,936	0	-100.00
<b>KOPAL DAN LAIN-LAIN</b>	<b>19,573,016</b>	<b>19,413,220</b>	<b>-0.82</b>	<b>17,021,119</b>	<b>14,491,516</b>	<b>-14.86</b>
JAPAN	334,144	241,113	-27.84	636,851	480,020	-24.63
HONG KONG	3,308	90,481	2,635.22	6,709	137,515	1,949.71
KOREA, REPUBLIC OF	98,184	70,499	-28.20	174,450	149,693	-14.19
TAIWAN	294,599	191,071	-35.14	375,834	226,644	-39.70
CHINA	416,599	528,681	26.90	695,555	1,102,580	58.52
THAILAND	115,674	209,335	80.97	279,871	325,397	16.27
SINGAPORE	1,415,450	904,665	-36.09	2,457,387	1,631,169	-33.62
PHILIPPINES	96,300	50,084	-47.99	110,495	70,810	-35.92
MALAYSIA	251,051	384,614	53.20	415,748	477,528	14.86
NEPAL	0	36,000	-	0	5,200	-
VIET NAM	137,005	445,796	225.39	315,331	418,207	32.62
INDIA	8,870,876	10,133,136	14.23	4,865,805	5,050,374	3.79
PAKISTAN	659,301	814,109	23.48	431,552	473,519	9.72
BANGLADESH	2,451,759	2,465,105	0.54	803,431	844,562	5.12
SRI LANKA	384,368	515,661	34.16	135,914	169,139	24.45
SAUDI ARABIA	485,631	457,640	-5.76	347,652	299,476	-13.86
ISRAEL	0	15,000	-	0	17,921	-
JORDAN	2,264	0	-100.00	2,479	0	-100.00
YEMEN	43,691	39,959	-8.54	39,700	24,474	-38.35
OMAN	2,243	0	-100.00	1,740	0	-100.00
SYRIA ARAB REPUBLIC	32,000	76,524	139.14	19,520	75,781	288.22
TURKEY	38,400	0	-100.00	31,488	0	-100.00
UNITED ARAB EMIRATES	952,987	461,216	-51.60	750,593	349,124	-53.49
BAHRAIN	0	200	-	0	10,000	-
EGYPT	303,241	209,995	-30.75	655,171	331,745	-49.37
LIBYAN ARAB JAMAHIRIYA	73,959	35,000	-52.68	106,619	33,750	-68.35
TUNISIA	55,340	83,000	49.98	55,656	52,147	-6.30
SUDAN	29,000	78,999	172.41	23,200	45,870	97.72
SOMALIA	18,990	0	-100.00	9,495	0	-100.00
REUNION	0	380	-	0	180	-
NIGER	21,000	20,800	-0.95	14,910	14,560	-2.35
SOUTH AFRICA	19,200	116	-99.40	17,088	111	-99.35
AUSTRALIA	19,422	108	-99.44	17,646	687	-96.11
NEW ZEALAND	563	0	-100.00	2,809	0	-100.00
NEW CALEDONIA	0	29	-	0	24	-
VANUATU	0	249	-	0	337	-
FIJI	0	475	-	0	1,977	-
UNITED STATES	105,058	47,109	-55.16	213,301	77,384	-63.72
CANADA	0	18	-	0	23	-
MEXICO	1,043	59	-94.34	3,609	810	-77.56
PANAMA	0	156	-	0	309	-
SURINAME	1,662	884	-46.81	6,500	3,875	-40.38
CHILE	0	18	-	0	194	-
ARGENTINA	2,029	0	-100.00	1,021	0	-100.00
BRAZIL	1,181	1,449	22.69	8,408	6,426	-23.57
COSTA RICA	740	0	-100.00	871	0	-100.00
FRENCH POLYNESIA	124	1,907	1,437.90	150	1,826	1,117.33
UNITED KINGDOM	39,386	57,400	45.74	94,179	231,834	146.16
NETHERLANDS	1,392	17,619	1,165.73	4,019	22,915	470.17
FRANCE	114,999	23,847	-79.26	422,444	42,444	-89.95
GERMANY, FED. REP. OF	1,269,059	509,382	-59.86	1,092,964	494,388	-54.77
BELGIUM	66,200	10,201	-84.59	194,577	11,253	-94.22
SWEDEN	0	427	-	0	692	-
ITALY	286,088	179,059	-37.41	1,133,204	771,192	-31.95
SPAIN	1,835	3,645	98.64	3,161	5,430	71.78
POLAND	15,716	0	-100.00	10,266	0	-100.00
BULGARIA	1,555	0	-100.00	1,986	0	-100.00
RUSSIA FEDERATION	38,400	0	-100.00	29,760	0	-100.00
<b>SAYUR-SAYURAN</b>	<b>60,873,543</b>	<b>55,532,964</b>	<b>-8.77</b>	<b>26,526,334</b>	<b>26,033,151</b>	<b>-1.86</b>
JAPAN	2,024,268	2,801,322	38.39	2,421,194	4,005,477	65.43
HONG KONG	344,285	315,754	-8.29	148,091	115,279	-22.16
KOREA, REPUBLIC OF	33,312	316,218	849.26	86,402	1,000,665	1,058.15
TAIWAN	6,740,792	13,846,019	105.41	2,111,494	3,363,938	59.32
CHINA	764,716	186,141	-75.66	158,587	59,064	-62.76
THAILAND	2,098,273	1,066,264	-49.18	1,048,304	937,733	-10.55

TABEL 5. PERKEMBANGAN EKSPOR INDONESIA MENURUT KOMODITI DAN NEGARA TUJUAN

JENIS BARANG	BERAT BERSIH (KG)		PERUB	NILAI FOB (US \$)		PERUB
	JAN-AGT 2008	JAN-AGT 2009	%	JAN-AGT 2008	JAN-AGT 2009	%
(1)	(2)	(3)	(4)	(5)	(6)	(7)
SINGAPORE	15,484,965	14,168,369	-8.50	6,572,329	6,966,849	6.00
PHILIPPINES	11,668,798	6,411,527	-45.05	3,885,848	2,606,936	-32.91
MALAYSIA	17,137,835	13,879,227	-19.01	6,170,714	4,559,332	-26.11
BRUNEI DARUSSALAM	35,473	50,757	43.09	89,067	149,197	67.51
VIET NAM	2,912,230	0	-100.00	1,806,772	0	-100.00
INDIA	323,330	715,225	121.21	249,092	511,074	105.17
PAKISTAN	20,000	0	-100.00	6,290	0	-100.00
SAUDI ARABIA	119,815	53,048	-55.73	104,080	27,696	-73.39
KUWAIT	14,232	0	-100.00	21,155	0	-100.00
OMAN	750	0	-100.00	450	0	-100.00
UNITED ARAB EMIRATES	80,529	15,861	-80.30	117,282	27,866	-76.24
QATAR	15,889	16,042	0.96	25,486	27,188	6.68
BAHRAIN	602	25,493	4,134.72	362	41,411	11,339.50
MADAGASCAR	0	751	-	0	1,143	-
NIGERIA	821	0	-100.00	156	0	-100.00
AUSTRALIA	21,798	3,981	-81.74	20,023	9,563	-52.24
EAST TIMOR	96,538	290,075	200.48	96,701	59,892	-38.06
UNITED STATES	861,805	553,581	-35.76	1,309,258	771,582	-41.07
CANADA	20,011	0	-100.00	25,089	0	-100.00
UNITED KINGDOM	108	0	-100.00	45	0	-100.00
NETHERLANDS	17,524	299,791	1,610.75	26,569	303,443	1,042.09
FRANCE	46	518	1,026.09	2,364	518	-78.09
SWEDEN	34,798	0	-100.00	23,130	0	-100.00
RUSSIA FEDERATION	0	517,000	-	0	487,305	-
<b>BUAH-BUAHAN</b>	<b>144,872,985</b>	<b>157,714,234</b>	<b>8.86</b>	<b>83,470,946</b>	<b>75,298,180</b>	<b>-9.79</b>
JAPAN	109,148	23,721	-78.27	163,759	25,847	-84.22
HONG KONG	1,703,623	3,445,136	102.22	1,025,912	2,307,386	124.91
KOREA, REPUBLIC OF	113,061	121,421	7.39	181,194	50,090	-72.36
TAIWAN	149,850	21,167	-85.87	136,194	8,434	-93.81
CHINA	3,872,067	2,495,686	-35.55	1,947,973	1,346,966	-30.85
PAPUA NEW GUINEA	57	0	-100.00	190	0	-100.00
THAILAND	252,381	92,846	-63.21	153,829	20,866	-86.44
SINGAPORE	12,216,593	19,788,313	61.98	6,750,494	8,024,878	18.88
PHILIPPINES	0	1,727	-	0	200	-
MALAYSIA	3,805,546	3,440,084	-9.60	1,236,559	1,108,583	-10.35
BRUNEI DARUSSALAM	32,183	8,036	-75.03	87,574	20,995	-76.03
NEPAL	11,676,835	12,809,486	9.70	5,616,228	5,470,945	-2.59
VIET NAM	568,681	509,495	-10.41	326,053	287,888	-11.71
MALDIVES	27,600	0	-100.00	34,622	0	-100.00
INDIA	51,192,073	52,692,146	2.93	28,707,064	23,740,728	-17.30
PAKISTAN	43,159,081	53,880,280	24.84	27,696,555	28,108,079	1.49
BANGLADESH	13,134,619	7,217,952	-45.05	7,712,306	3,906,608	-49.35
SRI LANKA	0	18,000	-	0	10,800	-
IRAN (ISLAMIC REPUBLIC OF)	803,604	0	-100.00	379,946	0	-100.00
SAUDI ARABIA	546,393	218,018	-60.10	304,744	100,434	-67.04
KUWAIT	30,213	6,210	-79.45	22,278	6,412	-71.22
OMAN	20,905	9,577	-54.19	12,545	5,747	-54.19
TURKEY	0	15,266	-	0	4,756	-
UNITED ARAB EMIRATES	1,116,519	652,190	-41.59	597,198	376,254	-37.00
QATAR	40,026	17,945	-55.17	27,881	14,541	-47.85
BAHRAIN	33,465	2,035	-93.92	19,578	1,109	-94.34
EGYPT	55,770	0	-100.00	23,595	0	-100.00
AUSTRALIA	1,853	2,550	37.61	4,204	8,000	90.29
FIJI	0	163	-	0	575	-
EAST TIMOR	22,530	952	-95.77	25,158	178	-99.29
UNITED STATES	28,945	30,027	3.74	25,249	48,972	93.96
CANADA	0	345	-	0	1,108	-
NETHERLANDS	82,900	163,288	96.97	138,268	260,614	88.48
FRANCE	34,009	16,631	-51.10	68,956	16,925	-75.46
GERMANY, FED. REP. OF	0	1,977	-	0	5,646	-
BELGIUM	0	9,850	-	0	5,910	-
SWITZERLAND	9,630	266	-97.24	3,370	266	-92.11
DENMARK	0	500	-	0	500	-
ITALY	900	948	5.33	450	940	108.89
HUNGARY	11,500	0	-100.00	10,120	0	-100.00
RUSSIA FEDERATION	20,425	0	-100.00	30,900	0	-100.00
<b>KULIT KERANG DAN LAIN-LAIN</b>	<b>5,129,398</b>	<b>3,698,886</b>	<b>-27.89</b>	<b>1,796,062</b>	<b>1,526,890</b>	<b>-14.99</b>
JAPAN	316,695	428,411	35.28	124,818	195,533	56.65
HONG KONG	49,655	18,171	-63.41	18,725	5,957	-68.19
KOREA, REPUBLIC OF	42,719	8,499	-80.10	55,382	23,496	-57.57
TAIWAN	449	0	-100.00	102	0	-100.00
CHINA	4,265,930	3,045,556	-28.61	1,136,468	1,065,475	-6.25

TABEL 5. PERKEMBANGAN EKSPOR INDONESIA MENURUT KOMODITI DAN NEGARA TUJUAN

JENIS BARANG	BERAT BERSIH (KG)		PERUB	NILAI FOB (US \$)		PERUB
	JAN-AGT 2008	JAN-AGT 2009	%	JAN-AGT 2008	JAN-AGT 2009	%
	(1)	(2)	(3)	(4)	(5)	(6)
THAILAND	37,221	17,395	-53.27	65,622	97,590	48.72
SINGAPORE	2,515	0	-100.00	24,456	0	-100.00
MALAYSIA	726	0	-100.00	272	0	-100.00
VIET NAM	274,567	104,872	-61.80	206,793	45,781	-77.86
INDIA	37,286	50,975	36.71	5,637	21,919	288.84
UNITED ARAB EMIRATES	0	55	-	0	113	-
MADAGASCAR	3,669	0	-100.00	2,879	0	-100.00
AUSTRALIA	13,140	878	-93.32	5,898	576	-90.23
COOK ISLANDS	0	406	-	0	1,967	-
UNITED STATES	10,666	7,861	-26.30	11,389	16,671	46.38
CANADA	2,971	1,249	-57.96	430	558	29.77
MEXICO	126	0	-100.00	390	0	-100.00
CHILE	0	1,379	-	0	1,714	-
BRAZIL	0	24	-	0	27	-
GUADELOUPE	0	135	-	0	236	-
UNITED KINGDOM	0	757	-	0	3,126	-
NETHERLANDS	25,000	0	-100.00	8,500	0	-100.00
GERMANY, FED. REP. OF	8,500	7,976	-6.16	4,250	5,315	25.06
ITALY	36,459	1,895	-94.80	116,359	23,913	-79.45
SPAIN	1,104	2,392	116.67	7,692	16,923	120.01
<b>TANAMAN OBAT</b>	<b>5,227,778</b>	<b>6,912,736</b>	<b>32.23</b>	<b>6,009,704</b>	<b>6,462,031</b>	<b>7.53</b>
JAPAN	52,531	139,844	166.21	159,069	178,709	12.35
HONG KONG	160,452	87,254	-45.62	125,731	38,845	-69.10
KOREA, REPUBLIC OF	32,804	155,104	372.82	80,013	184,773	130.93
TAIWAN	1,461,716	1,807,137	23.63	638,922	697,555	9.18
CHINA	266,880	529,842	98.53	99,983	281,560	181.61
MACAU	0	24	-	0	1,243	-
SINGAPORE	1,286,143	1,262,416	-1.84	1,250,062	1,182,519	-5.40
MALAYSIA	421,570	283,578	-32.73	201,921	119,224	-40.96
VIET NAM	74,915	121,965	62.80	41,045	67,101	63.48
MALDIVES	202	0	-100.00	5,006	0	-100.00
INDIA	362,280	405,788	12.01	511,722	492,790	-3.70
PAKISTAN	0	12,335	-	0	25,381	-
SAUDI ARABIA	325,840	640,780	96.65	961,111	1,528,397	59.02
KUWAIT	1,238	2,891	133.52	26,605	13,627	-48.78
JORDAN	1,297	90	-93.06	1,978	2,650	33.97
LEBANON	0	900	-	0	7,908	-
YEMEN	0	16,220	-	0	6,700	-
OMAN	13,421	0	-100.00	10,410	0	-100.00
TURKEY	1,105	0	-100.00	3,166	0	-100.00
UNITED ARAB EMIRATES	260,548	642,922	146.76	233,871	608,495	160.18
QATAR	4,607	618	-86.59	12,313	1,843	-85.03
BAHRAIN	99	0	-100.00	5,000	0	-100.00
EGYPT	296	19,000	6,318.92	1,133	2,800	147.13
LIBYAN ARAB JAMAHIRIYA	61,700	237,170	284.39	32,270	81,843	153.62
MOROCCO	4,072	0	-100.00	12,773	0	-100.00
TUNISIA	0	18,000	-	0	8,100	-
SUDAN	172,550	200,000	15.91	52,776	58,580	11.00
NIGERIA	17,000	0	-100.00	3,400	0	-100.00
BENIN	0	111,000	-	0	33,300	-
MAURITIUS	220	0	-100.00	1,100	0	-100.00
AUSTRALIA	283	2,263	699.65	820	2,870	250.00
UNITED STATES	2,026	54,666	2,598.22	5,638	78,966	1,300.60
CANADA	2,380	100	-95.80	4,760	200	-95.80
COLOMBIA	66	0	-100.00	780	0	-100.00
DOMINICAN REPUBLIC	140	0	-100.00	98	0	-100.00
UNITED KINGDOM	3,549	0	-100.00	12,970	0	-100.00
NETHERLANDS	3,132	3,990	27.39	34,225	26,231	-23.36
FRANCE	16,771	13,019	-22.37	888,303	284,381	-67.99
GERMANY, FED. REP. OF	145,117	132,782	-8.50	315,535	389,082	23.31
BELGIUM	60	580	866.67	277	2,320	737.55
SWITZERLAND	100	720	620.00	350	2,786	696.00
ITALY	7,133	0	-100.00	12,496	0	-100.00
YUGOSLAVIA	36	0	-100.00	298	0	-100.00
LATVIA	7,270	0	-100.00	22,514	0	-100.00
RUSSIA FEDERATION	56,229	9,738	-82.68	239,260	51,252	-78.58
<b>-GANGGANG LAUT</b>	<b>61,650,434</b>	<b>59,016,605</b>	<b>-4.27</b>	<b>60,415,234</b>	<b>52,971,556</b>	<b>-12.32</b>
JAPAN	287,513	119,456	-58.45	2,112,206	212,713	-89.93
HONG KONG	4,420,022	800,305	-81.89	1,456,933	326,025	-77.62
KOREA, REPUBLIC OF	3,160,324	2,371,822	-24.95	3,364,737	2,122,211	-36.93
TAIWAN	290,649	273,883	-5.77	76,206	144,707	89.89
CHINA	28,431,955	34,851,484	22.58	22,098,188	25,009,575	13.17

TABEL 5. PERKEMBANGAN EKSPOR INDONESIA MENURUT KOMODITI DAN NEGARA TUJUAN

JENIS BARANG	BERAT BERSIH (KG)		PERUB	NILAI FOB (US \$)		PERUB
	JAN-AGT 2008	JAN-AGT 2009	%	JAN-AGT 2008	JAN-AGT 2009	%
	(1)	(2)	(3)	(4)	(5)	(6)
THAILAND	207,597	90,150	-56.57	185,217	122,160	-34.04
SINGAPORE	31,664	1,689	-94.67	1,545,305	42,005	-97.28
PHILIPPINES	9,421,844	4,154,180	-55.91	13,496,984	4,482,979	-66.79
MALAYSIA	800,857	427,058	-46.67	1,051,347	587,912	-44.08
VIET NAM	5,317,864	6,876,607	29.31	1,861,296	3,271,560	75.77
INDIA	0	13,800	-	0	5,865	-
TURKEY	10,000	0	-100.00	8,000	0	-100.00
MOROCCO	0	75,000	-	0	36,500	-
TUNISIA	119,999	40,000	-66.67	125,500	42,400	-66.22
SOUTH AFRICA	0	5,000	-	0	26,250	-
AUSTRALIA	178,070	132,000	-25.87	530,638	538,050	1.40
AMERICAN SAMOA	0	26,000	-	0	11,180	-
UNITED STATES	1,021,117	1,318,500	29.12	1,286,815	1,977,750	53.69
CANADA	96,000	24,000	-75.00	38,400	9,600	-75.00
MEXICO	80,000	101,000	26.25	46,000	212,850	362.72
CHILE	889,900	1,001,379	12.53	2,086,499	1,766,281	-15.35
VENEZUELA	20,000	40,000	100.00	16,000	28,000	75.00
ARGENTINA	506,800	335,000	-33.90	302,400	199,500	-34.03
BRAZIL	700,000	1,056,999	51.00	472,500	1,557,550	229.64
DOMINICAN REPUBLIC	20,000	0	-100.00	10,000	0	-100.00
UNITED KINGDOM	609,700	690,600	13.27	2,871,674	3,815,882	32.88
NETHERLANDS	724	60,345	8,234.94	1,239	321,118	25,817.51
FRANCE	1,940,200	2,041,609	5.23	1,748,921	1,891,119	8.13
GERMANY, FED. REP. OF	283,006	147,002	-48.06	571,495	552,318	-3.36
BELGIUM	360,400	226,000	-37.29	1,141,130	875,450	-23.28
DENMARK	1,398,780	402,200	-71.25	478,168	257,840	-46.08
ITALY	28,000	20,000	-28.57	106,718	223,867	109.77
SPAIN	870,254	1,167,357	34.14	437,522	1,542,479	252.55
POLAND	42,000	21,000	-50.00	367,500	132,300	-64.00
LITHUANIA	63,000	84,000	33.33	300,300	449,400	49.65
RUSSIA FEDERATION	42,195	21,180	-49.80	219,396	176,160	-19.71
<b>-LAINNYA</b>	<b>17,655,474</b>	<b>30,253,100</b>	<b>71.35</b>	<b>1,726,809</b>	<b>1,946,568</b>	<b>12.73</b>
JAPAN	1,904	66,045	3,368.75	10,304	110,628	973.64
HONG KONG	59,523	94	-99.84	25,479	491	-98.07
KOREA, REPUBLIC OF	71,319	0	-100.00	20,275	0	-100.00
TAIWAN	1,904,494	1,389,257	-27.05	995,659	809,827	-18.66
CHINA	242,200	0	-100.00	56,449	0	-100.00
PAPUA NEW GUINEA	0	151	-	0	124	-
THAILAND	14,945,636	28,424,356	90.18	298,137	773,306	159.38
SINGAPORE	18,543	7,016	-62.16	33,926	7,429	-78.10
PHILIPPINES	0	1,528	-	0	2,252	-
MALAYSIA	227,046	127,369	-43.90	79,764	19,703	-75.30
BRUNEI DARUSSALAM	0	64	-	0	17	-
MALDIVES	0	2,144	-	0	537	-
INDIA	0	12,778	-	0	25,057	-
SAUDI ARABIA	25,495	4,475	-82.45	17,218	1,180	-93.15
KUWAIT	403	0	-100.00	3,350	0	-100.00
LEBANON	0	4,374	-	0	1,000	-
UNITED ARAB EMIRATES	150	26	-82.67	5,850	74	-98.74
QATAR	1,400	11,287	706.21	1,200	4,900	308.33
BAHRAIN	37	0	-100.00	68	0	-100.00
CYPRUS	135	196	45.19	496	548	10.48
EGYPT	833	0	-100.00	1,974	0	-100.00
MOROCCO	0	1,596	-	0	1,322	-
TUNISIA	0	10,889	-	0	6,710	-
REUNION	3,653	559	-84.70	4,030	2,373	-41.12
SEYCHELLES	338	838	147.93	300	957	219.00
SOUTH AFRICA	254	775	205.12	193	714	269.95
MAURITIUS	1,691	0	-100.00	1,602	0	-100.00
AUSTRALIA	6,721	34,089	407.20	7,258	21,664	198.48
NEW CALEDONIA	38	0	-100.00	66	0	-100.00
UNITED STATES	32,808	3,721	-88.66	50,774	3,903	-92.31
CANADA	263	1,864	608.75	489	6,071	1,141.51
NICARAGUA	861	658	-23.58	1,332	1,340	0.60
CHILE	1	0	-100.00	1	0	-100.00
BRAZIL	7,419	0	-100.00	29,979	0	-100.00
BAHAMAS	106	0	-100.00	77	0	-100.00
JAMAICA	820	1,768	115.61	1,636	2,340	43.03
FRENCH GUIANA	29	171	489.66	129	578	348.06
SAINT LUCIA	22	0	-100.00	117	0	-100.00
GUADELOUPE	77	0	-100.00	124	0	-100.00
UNITED KINGDOM	681	2,876	322.32	2,576	14,476	461.96
NETHERLANDS	1,871	4,289	129.24	9,942	8,638	-13.12

TABEL 5. PERKEMBANGAN EKSPOR INDONESIA MENURUT KOMODITI DAN NEGARA TUJUAN

JENIS BARANG	BERAT BERSIH (KG)		PERUB	NILAI FOB (US \$)		PERUB
	JAN-AGT 2008	JAN-AGT 2009	%	JAN-AGT 2008	JAN-AGT 2009	%
	(1)	(2)	(3)	(4)	(5)	(6)
FRANCE	22,058	8,603	-61.00	16,510	18,651	12.97
GERMANY, FED. REP. OF	32,520	30,365	-6.63	11,316	25,085	121.68
BELGIUM	1,123	5,385	379.52	1,660	4,987	200.42
SWITZERLAND	0	1,120	-	0	5,552	-
DENMARK	27	218	707.41	21	398	1,795.24
ITALY	11,028	11,778	6.80	11,791	13,751	16.62
SPAIN	7,705	15,177	96.98	10,208	16,988	66.42
GREECE	9,958	7,754	-22.13	6,653	3,935	-40.85
ANDORRA	69	0	-100.00	32	0	-100.00
HUNGARY	6,300	3,600	-42.86	5,100	8,040	57.65
POLAND	0	4,158	-	0	6,848	-
YUGOSLAVIA	233	0	-100.00	353	0	-100.00
LITHUANIA	0	882	-	0	2,622	-
CROATIA	7,682	45,773	495.85	2,391	6,923	189.54
SLOVENIA	0	2,787	-	0	3,594	-
RUSSIA FEDERATION	0	247	-	0	1,035	-
<b>-MUTIARA</b>	<b>1,081</b>	<b>10,863</b>	<b>904.90</b>	<b>8,462,893</b>	<b>10,305,269</b>	<b>21.77</b>
JAPAN	445	8,496	1,809.21	3,974,676	3,666,167	-7.76
HONG KONG	26	1,427	5,388.46	310,332	4,499,828	1,350.00
KOREA, REPUBLIC OF	1	0	-100.00	20,006	0	-100.00
THAILAND	149	0	-100.00	404	0	-100.00
SINGAPORE	0	1	-	0	1,322	-
MALAYSIA	2	0	-100.00	63,319	0	-100.00
VIET NAM	1	0	-100.00	1,096	0	-100.00
INDIA	2	0	-100.00	9,326	0	-100.00
UNITED ARAB EMIRATES	0	1	-	0	9,520	-
AUSTRALIA	449	224	-50.11	4,072,562	2,028,653	-50.19
EAST TIMOR	0	691	-	0	118	-
UNITED STATES	0	8	-	0	84,247	-
CANADA	6	0	-100.00	11,172	0	-100.00
NETHERLANDS	0	5	-	0	52	-
DENMARK	0	5	-	0	8,944	-
SWEDEN	0	5	-	0	6,418	-
<b>-LAINNYA</b>	<b>209,351,900</b>	<b>171,699,948</b>	<b>-17.99</b>	<b>111,617,730</b>	<b>93,392,891</b>	<b>-16.33</b>
JAPAN	12,301,914	18,768,647	52.57	8,701,581	9,748,394	12.03
HONG KONG	456,107	1,480,560	224.61	502,730	757,271	50.63
KOREA, REPUBLIC OF	15,521,914	2,208,289	-85.77	6,009,529	1,362,782	-77.32
TAIWAN	3,994,144	4,125,101	3.28	1,593,699	1,637,544	2.75
CHINA	25,062,917	2,596,095	-89.64	3,367,316	1,798,870	-46.58
MACAU	0	168	-	0	367	-
THAILAND	9,526,994	14,424,625	51.41	2,218,423	1,614,518	-27.22
SINGAPORE	21,801,820	18,660,001	-14.41	29,971,552	29,296,092	-2.25
PHILIPPINES	16,938,304	40,423,077	138.65	5,832,201	7,891,061	35.30
MALAYSIA	63,166,972	32,596,651	-48.40	23,862,917	10,248,614	-57.05
MYANMAR (FORM. BURMA)	180,050	70,015	-61.11	181,398	40,008	-77.94
BRUNEI DARUSSALAM	9,739	3,154	-67.61	30,028	6,601	-78.02
LAO PEOPLE'S DEMOCRATIC REPL	20	0	-100.00	100	0	-100.00
VIET NAM	13,289,060	4,393,722	-66.94	5,265,250	3,548,667	-32.60
MALDIVES	13,594	0	-100.00	4,130	0	-100.00
INDIA	1,476,941	2,106,199	42.61	2,047,897	2,913,445	42.27
PAKISTAN	13,885,303	15,546,611	11.96	1,914,657	2,384,859	24.56
SRI LANKA	26,489	248,719	838.95	40,630	296,540	629.85
IRAN (ISLAMIC REPUBLIC OF)	0	92	-	0	394	-
SAUDI ARABIA	21,427	96,403	349.91	83,507	556,502	566.41
ISRAEL	102,307	52,528	-48.66	122,693	35,987	-70.67
KUWAIT	123,533	154,219	24.84	31,594	55,872	76.84
JORDAN	20	6,820	34,000.00	10	21,490	214,800.00
LEBANON	145	0	-100.00	938	0	-100.00
YEMEN	0	3,700	-	0	3,250	-
OMAN	6,725	65	-99.03	6,688	588	-91.21
TURKEY	175	16,231	9,174.86	50	18,452	36,804.00
UNITED ARAB EMIRATES	718,339	152,963	-78.71	780,697	224,407	-71.26
QATAR	31	122	293.55	295	3,149	967.46
BAHRAIN	11	210	1,809.09	5	10,010	200,100.00
CYPRUS	13	0	-100.00	72	0	-100.00
EGYPT	54,479	2,483	-95.44	110,578	22,530	-79.63
MOROCCO	46,271	32,608	-29.53	65,181	56,551	-13.24
TUNISIA	68,000	34,000	-50.00	89,644	34,222	-61.82
TANZANIA, UNITED REPUBLIC OF	36,000	30,122	-16.33	39,600	18,274	-53.85
KENYA	0	80	-	0	100	-
REUNION	47	106	125.53	407	175	-57.00
MOZAMBIQUE	58	30,050	51,710.34	1,784	26,990	1,412.89

TABEL 5. PERKEMBANGAN EKSPOR INDONESIA MENURUT KOMODITI DAN NEGARA TUJUAN

JENIS BARANG	BERAT BERSIH (KG)		PERUB	NILAI FOB (US \$)		PERUB
	JAN-AGT 2008	JAN-AGT 2009	%	JAN-AGT 2008	JAN-AGT 2009	%
	(1)	(2)	(3)	(4)	(5)	(6)
TOGO	35,000	105,000	200.00	35,875	77,700	116.59
GHANA	0	17,500	-	0	13,125	-
LIBERIA	0	161,998	-	0	107,368	-
GUINEA	70,000	105,000	50.00	85,750	77,175	-10.00
ANGOLA	24,011	0	-100.00	14,914	0	-100.00
NIGERIA	20,347	5	-99.98	36,001	50	-99.86
COTE D'IVOIRE	1,625	0	-100.00	2,150	0	-100.00
SENEGAL	0	20	-	0	500	-
SOUTH AFRICA	103	214	107.77	34	883	2,497.06
MAURITIUS	2,264	19,000	739.22	2,068	3,780	82.79
AUSTRALIA	57,888	52,540	-9.24	527,868	393,319	-25.49
NEW ZEALAND	2,602	3,057	17.49	11,331	4,907	-56.69
GUAM	0	133	-	0	299	-
PALAU	207	0	-100.00	595	0	-100.00
NEW CALEDONIA	77	306	297.40	370	1,591	330.00
NORTHERN MARIANA ISLANDS	0	35	-	0	109	-
TONGA	37	0	-100.00	28	0	-100.00
EAST TIMOR	14	356,009	2,542,821.43	435	231,813	53,190.34
UNITED STATES	2,471,401	4,761,657	92.67	4,065,489	7,662,198	88.47
CANADA	94,967	177,223	86.62	177,361	217,626	22.70
MEXICO	144,378	302,073	109.22	167,754	210,940	25.74
GUATEMALA	54,000	0	-100.00	61,290	0	-100.00
NICARAGUA	342,000	647,999	89.47	390,670	460,714	17.93
VENEZUELA	504,000	198,000	-60.71	587,664	142,247	-75.79
ARGENTINA	39,222	2,192	-94.41	47,195	5,277	-88.82
BRAZIL	731,850	957,654	30.85	1,108,927	639,828	-42.30
COLOMBIA	2,000	20,000	900.00	11,380	25,220	121.62
URUGUAY	26,000	0	-100.00	39,000	0	-100.00
GUYANA	0	1,890	-	0	2,675	-
PUERTO RICO	38	0	-100.00	129	0	-100.00
DOMINICAN REPUBLIC	313,000	90,779	-71.00	351,345	106,693	-69.63
COSTA RICA	18,000	18,099	0.55	20,341	10,915	-46.34
FRENCH POLYNESIA	82	27	-67.07	276	393	42.39
NETHERLANDS ANTILLES	2,550	0	-100.00	9,494	0	-100.00
UNITED KINGDOM	6,210	18,301	194.70	39,885	39,435	-1.13
NETHERLANDS	1,271,136	487,823	-61.62	2,034,131	1,757,596	-13.59
FRANCE	94,349	25,357	-73.12	197,073	49,783	-74.74
GERMANY, FED. REP. OF	165,824	85,443	-48.47	281,317	177,509	-36.90
AUSTRIA	288	8	-97.22	1,065	2,000	87.79
BELGIUM	32,130	5,224	-83.74	48,810	94,568	93.75
SWITZERLAND	195	1,850	848.72	7,400	3,785	-48.85
DENMARK	410,302	319,956	-22.02	3,544,102	2,235,204	-36.93
NORWAY	0	3	-	0	15	-
SWEDEN	274	3	-98.91	439	600	36.67
FINLAND	10	0	-100.00	1,248	0	-100.00
IRELAND	12,428	0	-100.00	13,172	0	-100.00
ITALY	122,179	164,749	34.84	613,676	314,247	-48.79
SPAIN	95,682	64,397	-32.70	785,453	111,220	-85.84
PORTUGAL	15,161	14,050	-7.33	19,848	26,694	34.49
GREECE	0	9	-	0	62	-
HUNGARY	16,145	7	-99.96	24,669	16	-99.94
POLAND	322,513	307,025	-4.80	366,429	227,344	-37.96
BULGARIA	25,560	7,625	-70.17	26,547	5,025	-81.07
UKRAINE	10,000	0	-100.00	18,500	0	-100.00
LATVIA	15,999	0	-100.00	18,100	0	-100.00
ESTONIA	2,406,000	3,838,999	59.56	2,293,928	3,110,501	35.60
CROATIA	0	75,000	-	0	49,056	-
SLOVENIA	540,400	1,131	-99.79	621,784	1,651	-99.73
CZECH REPUBLIC	519	455	-12.33	20,937	9,175	-56.18
RUSSIA FEDERATION	1,070	19,687	1,739.91	5,702	145,484	2,451.46
<b>-KAYU LAPIS</b>	<b>1,194,676,653</b>	<b>915,889,510</b>	<b>-23.34</b>	<b>1,073,230,965</b>	<b>739,654,193</b>	<b>-31.08</b>
JAPAN	372,911,854	357,662,322	-4.09	341,232,050	288,103,014	-15.57
HONG KONG	10,286,118	6,163,669	-40.08	7,662,000	3,836,000	-49.93
KOREA, REPUBLIC OF	74,344,533	64,575,634	-13.14	60,187,137	50,265,042	-16.49
TAIWAN	109,177,334	89,420,555	-18.10	70,502,425	51,479,852	-26.98
CHINA	89,479,842	47,491,089	-46.93	58,622,739	29,152,371	-50.27
THAILAND	8,032,133	4,168,276	-48.10	5,696,990	2,698,214	-52.64
SINGAPORE	20,380,650	18,466,343	-9.39	16,518,571	12,921,631	-21.78
PHILIPPINES	197,240	81,131	-58.87	204,765	81,180	-60.35
MALAYSIA	16,333,914	8,677,163	-46.88	11,127,575	5,319,720	-52.19
BRUNEI DARUSSALAM	2,010	0	-100.00	1,027	0	-100.00
VIET NAM	2,295,465	1,035,002	-54.91	1,425,073	663,864	-53.42
MALDIVES	112,540	64,237	-42.92	94,500	41,750	-55.82

TABEL 5. PERKEMBANGAN EKSPOR INDONESIA MENURUT KOMODITI DAN NEGARA TUJUAN

JENIS BARANG	BERAT BERSIH (KG)		PERUB	NILAI FOB (US \$)		PERUB
	JAN-AGT 2008	JAN-AGT 2009	%	JAN-AGT 2008	JAN-AGT 2009	%
	(1)	(2)	(3)	(4)	(5)	(6)
INDIA	3,862,608	2,606,310	-32.52	3,994,217	1,975,795	-50.53
PAKISTAN	1,644	586	-64.36	2,170	542	-75.02
BANGLADESH	75,000	0	-100.00	30,700	0	-100.00
SRI LANKA	35,594	0	-100.00	10,902	0	-100.00
IRAQ	73,440	0	-100.00	66,478	0	-100.00
IRAN (ISLAMIC REPUBLIC OF)	0	55,334	-	0	53,696	-
SAUDI ARABIA	82,015,428	43,606,716	-46.83	72,687,183	33,778,517	-53.53
ISRAEL	0	3,150	-	0	5,232	-
KUWAIT	12,536,599	10,558,027	-15.78	12,924,735	9,453,994	-26.85
JORDAN	27,759,529	30,466,134	9.75	25,861,521	24,966,519	-3.46
LEBANON	2,545,473	4,642,923	82.40	2,333,324	3,805,574	63.10
OMAN	8,211,439	12,996,120	58.27	7,949,618	11,073,031	39.29
SYRIA ARAB REPUBLIC	2,186,322	1,274,719	-41.70	1,961,748	1,208,124	-38.42
TURKEY	16,987,640	255,984	-98.49	16,792,711	262,406	-98.44
UNITED ARAB EMIRATES	82,938,979	32,930,171	-60.30	71,215,201	25,990,373	-63.50
QATAR	11,311,773	9,649,139	-14.70	10,977,134	7,811,604	-28.84
BAHRAIN	2,529,194	1,591,193	-37.09	2,202,839	1,162,101	-47.25
CYPRUS	23,059	21,112	-8.44	56,048	55,099	-1.69
EGYPT	13,047,236	26,687,118	104.54	10,362,389	20,314,306	96.04
LIBYAN ARAB JAMAHIRIYA	4,801,492	5,793,148	20.65	4,043,884	5,001,209	23.67
MOROCCO	0	1,484,297	-	0	1,208,621	-
ALGERIA	10,183,297	16,086,669	57.97	8,644,903	12,539,368	45.05
SUDAN	0	42,868	-	0	28,252	-
KENYA	0	40,668	-	0	36,794	-
REUNION	62,989	34,471	-45.27	63,024	43,554	-30.89
COTE D'IVOIRE	0	18,379	-	0	15,424	-
SOUTH AFRICA	721,887	405,888	-43.77	754,014	437,755	-41.94
MAURITIUS	40,075	22,139	-44.76	37,322	16,048	-57.00
AUSTRALIA	15,652,924	7,795,578	-50.20	20,570,334	9,256,179	-55.00
NEW ZEALAND	404,260	373,265	-7.67	451,865	384,060	-15.01
NEW CALEDONIA	15,252	68,367	348.25	18,288	98,044	436.11
VANUATU	0	38,906	-	0	28,174	-
EAST TIMOR	0	31,739	-	0	32,534	-
UNITED STATES	71,732,775	42,828,249	-40.29	69,262,565	35,828,510	-48.27
CANADA	2,615,942	1,769,312	-32.36	3,094,717	3,246,663	4.91
MEXICO	5,978,594	3,558,373	-40.48	5,461,192	2,759,597	-49.47
NICARAGUA	34,410	0	-100.00	50,497	0	-100.00
TRINIDAD AND TOBAGO	50,460	49,349	-2.20	52,331	46,473	-11.19
JAMAICA	24,939	0	-100.00	25,052	0	-100.00
PUERTO RICO	2,168,623	112,684	-94.80	2,201,575	144,426	-93.44
BELIZE	14,694	0	-100.00	14,576	0	-100.00
ANTIGUA AND BARBUDA	0	12,400	-	0	15,872	-
FRENCH POLYNESIA	27,903	48,913	75.30	21,352	48,183	125.66
MARTINIQUE	119	17,499	14,605.04	379	18,970	4,905.28
NETHERLANDS ANTILLES	19,031	1,559	-91.81	18,527	6,862	-62.96
GUADELOUPE	0	20,996	-	0	21,170	-
SAINT KITTS AND NEVIS	859	0	-100.00	1,278	0	-100.00
UNITED KINGDOM	14,802,221	7,030,955	-52.50	17,242,500	8,638,488	-49.90
NETHERLANDS	14,543,285	10,600,383	-27.11	20,765,941	14,044,749	-32.37
FRANCE	2,699,666	3,054,229	13.13	3,448,958	4,314,844	25.11
GERMANY, FED. REP. OF	33,193,381	18,046,584	-45.63	50,806,227	29,157,356	-42.61
BELGIUM	30,899,412	14,190,301	-54.08	30,862,908	13,485,338	-56.31
GIBRALTAR	15,178	0	-100.00	47,433	0	-100.00
DENMARK	885,361	895,499	1.15	1,547,366	1,391,996	-10.04
NORWAY	468,303	102,564	-78.10	593,424	155,833	-73.74
SWEDEN	585,776	226,384	-61.35	618,795	193,002	-68.81
FINLAND	19,789	0	-100.00	47,343	0	-100.00
IRELAND	126,319	44,329	-64.91	213,716	113,415	-46.93
ITALY	5,513,230	2,974,568	-46.05	8,188,277	4,789,522	-41.51
SPAIN	122,536	19,927	-83.74	200,409	37,017	-81.53
GREECE	1,040,363	137,161	-86.82	2,031,975	207,099	-89.81
HUNGARY	0	5	-	0	1	-
POLAND	4,738,025	2,451,400	-48.26	8,020,599	4,818,927	-39.92
ROMANIA	136,268	78,616	-42.31	234,981	123,091	-47.62
BULGARIA	68,336	0	-100.00	180,448	0	-100.00
TURKMENISTAN	114,240	0	-100.00	51,630	0	-100.00
UKRAINE	144,386	22,000	-84.76	134,055	12,817	-90.44
ESTONIA	33,570	17,391	-48.19	30,638	17,182	-43.92
GEORGIA	42,000	0	-100.00	93,243	0	-100.00
CROATIA	27,953	0	-100.00	35,802	0	-100.00
MALTA	70,086	40,912	-41.63	89,552	50,276	-43.86
CZECH REPUBLIC	21,000	142,206	577.17	39,712	340,507	757.44
RUSSIA FEDERATION	120,854	8,223	-93.20	213,588	20,440	-90.43

TABEL 5. PERKEMBANGAN EKSPOR INDONESIA MENURUT KOMODITI DAN NEGARA TUJUAN

JENIS BARANG	BERAT BERSIH (KG)		PERUB	NILAI FOB (US \$)		PERUB
	JAN-AGT 2008	JAN-AGT 2009	%	JAN-AGT 2008	JAN-AGT 2009	%
	(1)	(2)	(3)	(4)	(5)	(6)
<b>-KAYU GERGAJIAN</b>	<b>36,862,517</b>	<b>24,030,993</b>	<b>-34.81</b>	<b>39,737,235</b>	<b>24,899,853</b>	<b>-37.34</b>
JAPAN	7,989,961	7,844,968	-1.81	9,985,596	10,439,116	4.54
HONG KONG	936,925	742,158	-20.79	750,682	460,421	-38.67
KOREA, REPUBLIC OF	4,984,872	2,423,699	-51.38	3,667,257	1,963,532	-46.46
TAIWAN	477,383	271,394	-43.15	340,303	162,761	-52.17
CHINA	4,465,168	2,479,235	-44.48	3,332,310	1,845,572	-44.62
SINGAPORE	1,351,994	525,826	-61.11	855,797	416,345	-51.35
MALAYSIA	5,234,462	4,509,568	-13.85	3,326,404	2,233,437	-32.86
BRUNEI DARUSSALAM	3,480	0	-100.00	5,527	0	-100.00
VIET NAM	1,578,639	540,944	-65.73	890,584	438,291	-50.79
SRI LANKA	132,884	0	-100.00	123,033	0	-100.00
TURKEY	15,572	0	-100.00	17,750	0	-100.00
UNITED ARAB EMIRATES	67,975	0	-100.00	50,256	0	-100.00
QATAR	22,065	0	-100.00	31,902	0	-100.00
EGYPT	0	194	-	0	252	-
REUNION	2,416	1,177	-51.28	18,112	1,890	-89.56
SEYCHELLES	20,492	3,783	-81.54	42,404	4,223	-90.04
SOUTH AFRICA	273,817	84,528	-69.13	355,622	103,124	-71.00
MAURITIUS	15,633	18,683	19.51	31,426	28,626	-8.91
AUSTRALIA	1,315,910	843,274	-35.92	2,132,569	1,354,437	-36.49
NEW ZEALAND	231,031	66,781	-71.09	106,456	31,730	-70.19
NEW CALEDONIA	745	4,418	493.02	1,449	8,415	480.75
VANUATU	0	93	-	0	512	-
EAST TIMOR	0	708	-	0	1,341	-
UNITED STATES	2,010,407	1,300,790	-35.30	861,492	649,934	-24.56
CANADA	4,949	4,346	-12.18	5,941	4,491	-24.41
COLOMBIA	10,411	0	-100.00	13,666	0	-100.00
FRENCH POLYNESIA	14,356	4,678	-67.41	11,669	10,445	-10.49
MARTINIQUE	3,098	0	-100.00	3,100	0	-100.00
NETHERLANDS ANTILLES	176	0	-100.00	314	0	-100.00
UNITED KINGDOM	512,977	308,333	-39.89	1,110,854	651,263	-41.37
NETHERLANDS	3,770,886	1,265,145	-66.45	9,624,372	2,950,496	-69.34
FRANCE	162,568	132,281	-18.63	247,423	219,356	-11.34
GERMANY, FED. REP. OF	216,655	154,750	-28.57	302,909	229,909	-24.10
BELGIUM	187,474	93,888	-49.92	257,336	111,715	-56.59
SWITZERLAND	944	27	-97.14	2,405	389	-83.83
DENMARK	1,700	0	-100.00	4,559	0	-100.00
NORWAY	11,867	0	-100.00	13,275	0	-100.00
SWEDEN	0	2,305	-	0	9,699	-
FINLAND	155,189	0	-100.00	159,036	0	-100.00
IRELAND	3,694	6,674	80.67	10,775	29,146	170.50
ITALY	162,559	142,652	-12.25	335,673	226,173	-32.62
SPAIN	37,710	33,921	-10.05	44,056	79,579	80.63
PORTUGAL	29,194	0	-100.00	20,197	0	-100.00
POLAND	374,835	204,274	-45.50	532,564	216,788	-59.29
ROMANIA	509	969	90.37	890	1,318	48.09
BULGARIA	0	920	-	0	1,264	-
YUGOSLAVIA	172	0	-100.00	341	0	-100.00
LITHUANIA	25,000	0	-100.00	43,419	0	-100.00
ESTONIA	5,500	0	-100.00	32,506	0	-100.00
CROATIA	5,850	0	-100.00	5,872	0	-100.00
SLOVAKIA	0	573	-	0	681	-
SLOVENIA	29,147	0	-100.00	25,899	0	-100.00
CZECH REPUBLIC	0	13,036	-	0	13,182	-
RUSSIA FEDERATION	3,266	0	-100.00	1,253	0	-100.00
<b>-KAYU OLAHAN LAIN</b>	<b>774,887,559</b>	<b>640,768,241</b>	<b>-17.31</b>	<b>869,344,053</b>	<b>648,003,216</b>	<b>-25.46</b>
JAPAN	90,778,918	39,233,786	-56.78	95,127,373	68,526,591	-27.96
HONG KONG	13,190,383	6,607,350	-49.91	13,260,660	7,937,059	-40.15
KOREA, DEMOCRATIC PEOPLE'S R	17,768	0	-100.00	20,081	0	-100.00
KOREA, REPUBLIC OF	62,787,502	28,806,781	-54.12	46,392,060	30,812,927	-33.58
TAIWAN	45,772,838	31,215,780	-31.80	18,394,041	12,253,013	-33.39
CHINA	99,101,696	183,159,054	84.82	53,874,727	45,828,620	-14.93
MACAU	782	94	-87.98	1,491	350	-76.53
PAPUA NEW GUINEA	1,843	1,373	-25.50	2,136	2,289	7.16
THAILAND	710,644	442,176	-37.78	1,071,216	528,453	-50.67
SINGAPORE	28,589,891	10,159,592	-64.46	15,929,335	9,344,106	-41.34
PHILIPPINES	3,568,166	2,322,927	-34.90	1,290,640	593,420	-54.02
MALAYSIA	18,388,858	10,564,584	-42.55	9,961,552	6,333,123	-36.42
MYANMAR (FORM. BURMA)	168	0	-100.00	100	0	-100.00
CAMBODIA	2,636	104,219	3,853.68	5,600	150,956	2,595.64
BRUNEI DARUSSALAM	460,757	228,895	-50.32	507,253	232,049	-54.25
LAO PEOPLE'S DEMOCRATIC REPL	0	1,786	-	0	43,879	-
VIET NAM	21,662,056	17,004,471	-21.50	8,802,511	4,910,939	-44.21

TABEL 5. PERKEMBANGAN EKSPOR INDONESIA MENURUT KOMODITI DAN NEGARA TUJUAN

JENIS BARANG	BERAT BERSIH (KG)		PERUB	NILAI FOB (US \$)		PERUB
	JAN-AGT 2008	JAN-AGT 2009	%	JAN-AGT 2008	JAN-AGT 2009	%
	(1)	(2)	(3)	(4)	(5)	(6)
MALDIVES	1,425,107	641,548	-54.98	2,213,459	1,240,069	-43.98
INDIA	4,402,485	12,147,299	175.92	3,657,612	4,903,642	34.07
PAKISTAN	460,858	391,502	-15.05	400,279	194,206	-51.48
BANGLADESH	375,111	22,761	-93.93	106,414	17,218	-83.82
SRI LANKA	155,009	129,031	-16.76	265,516	108,757	-59.04
IRAQ	250,821	319,175	27.25	136,836	231,451	69.14
IRAN (ISLAMIC REPUBLIC OF)	863,951	1,315,632	52.28	897,172	1,391,475	55.10
SAUDI ARABIA	7,245,233	1,722,892	-76.22	2,808,614	1,042,454	-62.88
ISRAEL	289,798	234,174	-19.19	510,261	555,816	8.93
KUWAIT	750,806	1,345,032	79.15	504,012	461,565	-8.42
JORDAN	531,489	1,846,476	247.42	403,462	871,332	115.96
LEBANON	171,204	223,219	30.38	289,140	561,591	94.23
YEMEN	4,288,978	3,040,254	-29.11	1,430,622	751,492	-47.47
OMAN	97,326	44,585	-54.19	117,541	43,711	-62.81
SYRIA ARAB REPUBLIC	14,103,790	21,383,090	51.61	2,583,759	4,883,176	89.00
TURKEY	3,806,339	2,363,993	-37.89	5,173,264	3,555,319	-31.28
UNITED ARAB EMIRATES	8,044,151	4,544,261	-43.51	6,352,675	3,159,685	-50.26
QATAR	843,151	179,114	-78.76	1,139,963	102,099	-91.04
BAHRAIN	235,785	546,388	131.73	237,835	406,876	71.07
CYPRUS	179,981	210,897	17.18	346,937	493,951	42.37
EGYPT	15,006,811	21,743,370	44.89	3,251,951	5,423,051	66.76
LIBYAN ARAB JAMAHIRIYA	125,797	65,484	-47.94	183,630	74,350	-59.51
MOROCCO	90,657	53,606	-40.87	110,248	119,813	8.68
TUNISIA	443,049	155,360	-64.93	183,722	399,756	117.59
ALGERIA	521,702	281,661	-46.01	450,153	119,443	-73.47
SUDAN	17,993	29,812	65.69	60,762	30,240	-50.23
NAMIBIA	2,351	6,095	159.25	5,653	9,213	62.98
ETHIOPIA	37,755	19,679	-47.88	58,079	46,075	-20.67
TANZANIA, UNITED REPUBLIC OF	8,920	1,424	-84.04	28,737	2,384	-91.70
MADAGASCAR	11,017	12,694	15.22	22,577	39,860	76.55
SOMALIA	76,635	34,389	-55.13	164,788	52,044	-68.42
KENYA	7,278	115,302	1,484.25	5,449	161,614	2,865.94
REUNION	653,096	424,533	-35.00	1,015,493	685,460	-32.50
MOZAMBIQUE	20,011	4,370	-78.16	10,889	1,940	-82.18
GHANA	892	11	-98.77	2,060	300	-85.44
ANGOLA	3,408	20,150	491.26	3,952	20,102	408.65
CONGO	0	4,956	-	0	31,810	-
CAMEROON	3,274	0	-100.00	7,800	0	-100.00
NIGERIA	10	52,620	526,100.00	225	184,593	81,941.33
SIERRA LEONE	0	454	-	0	1,440	-
GABON	2,498	835	-66.57	10,224	3,907	-61.79
COTE D'IVOIRE	5,464	1,929	-64.70	7,112	4,002	-43.73
SENEGAL	23,021	22,564	-1.99	29,636	22,549	-23.91
U.S. VIRGIN ISLANDS	3,927	566	-85.59	6,551	907	-86.15
SEYCHELLES	183,211	396,534	116.44	391,331	828,962	111.83
UGANDA	1	0	-100.00	8	0	-100.00
CENTRAL AFRICAN REPUBLIC	0	9,875	-	0	11,010	-
NIGER	0	1,200	-	0	1,682	-
DJIBOUTI	1,262	24,432	1,835.97	5,794	54,515	840.89
SOUTH AFRICA	9,398,427	7,702,045	-18.05	13,402,261	10,530,880	-21.42
MAURITIUS	292,831	190,602	-34.91	522,379	384,779	-26.34
VIRGIN ISLANDS (BRITISH)	4,966	30,865	521.53	15,310	99,716	551.31
AUSTRALIA	55,431,195	48,645,108	-12.24	72,451,597	71,513,343	-1.30
NEW ZEALAND	4,277,090	4,124,959	-3.56	4,662,700	5,050,933	8.33
MICRONESIA, FEDERATED STATES	1,839	4,319	134.86	9,381	4,219	-55.03
GUAM	36,746	59,402	61.66	84,865	106,346	25.31
PALAU	5,988	1,082	-81.93	19,579	4,583	-76.59
NEW CALEDONIA	818,384	598,076	-26.92	1,211,212	1,004,329	-17.08
NORTHERN MARIANA ISLANDS	6,600	3,265	-50.53	20,580	14,719	-28.48
SAINT VINCENT AND THE GRENAD	2,207	7,537	241.50	4,257	17,370	308.03
VANUATU	42,724	46,229	8.20	154,864	54,823	-64.60
WALLIS AND FUTUNA ISLANDS	10,910	2,681	-75.43	20,824	4,460	-78.58
AMERICAN SAMOA	0	27,294	-	0	30,107	-
COOK ISLANDS	28,018	10,366	-63.00	33,348	32,355	-2.98
FIJI	62,453	10,663	-82.93	277,578	65,178	-76.52
SAMOA	1,002	8,220	720.36	3,082	9,144	196.69
SOLOMON ISLANDS	6,290	0	-100.00	16,722	0	-100.00
TONGA	1,607	10	-99.38	6,651	23	-99.65
EAST TIMOR	62,665	146,176	133.27	98,646	111,612	13.14
UNITED STATES	51,211,294	31,572,510	-38.35	120,932,940	81,521,158	-32.59
CANADA	4,114,565	2,389,155	-41.93	9,069,011	5,549,743	-38.81
MEXICO	783,487	586,275	-25.17	1,813,366	1,514,061	-16.51
GUATEMALA	16,088	5,629	-65.01	67,505	22,586	-66.54
HONDURAS	11,417	8,751	-23.35	8,545	15,079	76.47

TABEL 5. PERKEMBANGAN EKSPOR INDONESIA MENURUT KOMODITI DAN NEGARA TUJUAN

JENIS BARANG	BERAT BERSIH (KG)		PERUB	NILAI FOB (US \$)		PERUB
	JAN-AGT 2008	JAN-AGT 2009	%	JAN-AGT 2008	JAN-AGT 2009	%
	(1)	(2)	(3)	(4)	(5)	(6)
NICARAGUA	12,477	2,737	-78.06	20,621	5,571	-72.98
PANAMA	38,377	32,600	-15.05	82,792	57,046	-31.10
CHILE	333,594	195,828	-41.30	708,651	439,738	-37.95
VENEZUELA	52,079	121,558	133.41	104,059	246,404	136.79
ARGENTINA	378,203	139,860	-63.02	731,084	499,467	-31.68
BRAZIL	354,773	271,775	-23.39	793,248	556,505	-29.84
COLOMBIA	106,400	98,339	-7.58	167,935	172,123	2.49
URUGUAY	57,471	18,386	-68.01	107,699	40,636	-62.27
PARAGUAY	0	786	-	0	602	-
ECUADOR	298	10,986	3,586.58	692	7,006	912.43
PERU	14,682	12,937	-11.89	19,624	17,626	-10.18
TRINIDAD AND TOBAGO	14,027	4,124	-70.60	39,440	10,008	-74.62
BAHAMAS	41,989	14,682	-65.03	125,739	44,464	-64.64
JAMAICA	105,406	92,529	-12.22	296,121	247,717	-16.35
PUERTO RICO	101,173	93,171	-7.91	269,981	250,612	-7.17
BELIZE	3,225	5,021	55.69	13,142	14,587	11.00
DOMINICAN REPUBLIC	142,125	129,217	-9.08	459,608	349,979	-23.85
EL SALVADOR	8,713	0	-100.00	8,518	0	-100.00
COSTA RICA	81,199	51,379	-36.72	196,843	120,345	-38.86
HAITI	19,515	6,258	-67.93	25,621	13,405	-47.68
BARBADOS	5,688	91,207	1,503.50	11,626	76,717	559.87
ANTIGUA AND BARBUDA	33,661	32,707	-2.83	91,480	74,142	-18.95
ANGUILLA	526	15,238	2,796.96	40	51,587	128,867.50
ARUBA	59,234	18,125	-69.40	90,597	49,607	-45.24
BERMUDA	19,213	23,514	22.39	65,564	125,235	91.01
CAYMAN ISLANDS	923	1,292	39.98	555	1,502	170.63
DOMINICA	963	0	-100.00	3,775	0	-100.00
FRENCH GUIANA	19,140	23,380	22.15	66,383	47,544	-28.38
FRENCH POLYNESIA	512,853	151,942	-70.37	952,002	260,392	-72.65
GRENADA	6,628	326	-95.08	30,689	1,591	-94.82
MARTINIQUE	109,313	84,370	-22.82	202,989	144,860	-28.64
NETHERLANDS ANTILLES	322,503	316,580	-1.84	1,298,519	1,253,562	-3.46
NORFOLK ISLANDS	2,081	0	-100.00	4,992	0	-100.00
SAINT LUCIA	48,343	0	-100.00	188,243	0	-100.00
TURKS AND CAICOS ISLANDS	253,114	7,616	-96.99	566,495	26,181	-95.38
GUADELOUPE	90,063	54,829	-39.12	261,167	93,379	-64.25
SAINT KITTS AND NEVIS	10,948	5,479	-49.95	16,035	7,749	-51.67
UNITED KINGDOM	26,146,173	16,257,735	-37.82	52,132,241	34,022,454	-34.74
NETHERLANDS	49,917,298	38,116,967	-23.64	69,277,922	57,394,264	-17.15
FRANCE	14,603,658	10,954,927	-24.99	26,723,019	20,051,709	-24.96
GERMANY, FED. REP. OF	33,494,550	28,363,305	-15.32	55,608,230	51,127,258	-8.06
AUSTRIA	185,067	190,256	2.80	583,074	441,338	-24.31
BELGIUM	15,733,555	10,932,847	-30.51	22,556,560	17,296,292	-23.32
SWITZERLAND	123,502	168,276	36.25	529,489	718,541	35.70
LUXEMBOURG	184,254	0	-100.00	124,768	0	-100.00
MONACO	312	63	-79.81	1,308	35	-97.32
DENMARK	4,418,426	3,023,183	-31.58	8,469,098	4,391,986	-48.14
NORWAY	4,252,311	1,624,292	-61.80	9,698,521	3,088,042	-68.16
SWEDEN	1,849,933	958,308	-48.20	4,894,112	2,766,054	-43.48
FINLAND	1,838,016	387,873	-78.90	4,109,069	1,016,066	-75.27
IRELAND	2,187,393	672,485	-69.26	4,647,242	1,649,435	-64.51
ITALY	12,727,309	7,040,824	-44.68	29,805,804	15,476,215	-48.08
SPAIN	6,809,043	4,190,667	-38.45	14,044,353	10,668,146	-24.04
PORTUGAL	1,634,133	1,664,630	1.87	3,748,659	3,422,638	-8.70
ICELAND	23,940	0	-100.00	48,152	0	-100.00
GREECE	1,511,904	966,542	-36.07	2,775,060	2,620,739	-5.56
ANDORRA	3,655	0	-100.00	1,679	0	-100.00
DEMOCRATIC REPUBLIC OF THE C	0	845	-	0	2,688	-
HUNGARY	225,220	100,946	-55.18	404,891	151,114	-62.68
POLAND	9,043,327	7,683,657	-15.04	13,139,416	10,698,384	-18.58
ROMANIA	373,865	42,701	-88.58	528,565	60,978	-88.46
BULGARIA	622,106	291,725	-53.11	948,429	462,168	-51.27
YUGOSLAVIA	140,667	4,818	-96.57	195,403	10,781	-94.48
ALBANIA	3,559	114,238	3,109.83	9,379	202,165	2,055.51
AZERBAIJAN	294,321	42,067	-85.71	522,323	91,993	-82.39
KAZAKHSTAN	394,565	78,709	-80.05	779,567	131,891	-83.08
MOLDOVA, REPUBLIC OF	15,592	0	-100.00	15,763	0	-100.00
UKRAINE	1,233,854	513,196	-58.41	1,956,595	1,611,226	-17.65
UZBEKISTAN	13,272	0	-100.00	20,800	0	-100.00
LITHUANIA	78,587	147,704	87.95	172,863	216,632	25.32
LATVIA	415,333	40,143	-90.33	575,576	90,850	-84.22
ESTONIA	659,351	210,512	-68.07	942,967	451,304	-52.14
GEORGIA	152,198	39,568	-74.00	282,560	57,372	-79.70
CROATIA	579,232	342,758	-40.83	1,102,194	721,524	-34.54

TABEL 5. PERKEMBANGAN EKSPOR INDONESIA MENURUT KOMODITI DAN NEGARA TUJUAN

JENIS BARANG	BERAT BERSIH (KG)		PERUB	NILAI FOB (US \$)		PERUB
	JAN-AGT 2008	JAN-AGT 2009	%	JAN-AGT 2008	JAN-AGT 2009	%
(1)	(2)	(3)	(4)	(5)	(6)	(7)
BOSNIA AND HERZEGOVINA	1,169	0	-100.00	5,382	0	-100.00
MALTA	14,741	16,708	13.34	44,288	97,862	120.97
SLOVAKIA	86,742	17,768	-79.52	115,062	56,183	-51.17
SLOVENIA	260,114	167,410	-35.64	521,588	477,593	-8.43
CZECH REPUBLIC	364,190	347,316	-4.63	963,598	923,428	-4.17
REP. OF MACEDONIA	8,915	2,392	-73.17	12,942	2,894	-77.64
RUSSIA FEDERATION	1,466,175	751,787	-48.72	3,142,797	1,558,858	-50.40
<b>-TIMAH</b>	<b>89,869,579</b>	<b>69,515,246</b>	<b>-22.65</b>	<b>1,632,682,350</b>	<b>831,418,334</b>	<b>-49.08</b>
JAPAN	2,891,250	829,390	-71.31	48,984,845	10,069,386	-79.44
HONG KONG	717,092	114,666	-84.01	10,700,868	841,823	-92.13
KOREA, REPUBLIC OF	1,546,847	712,376	-53.95	29,452,919	8,381,858	-71.54
TAIWAN	1,269,008	863,119	-31.98	23,405,828	10,812,180	-53.81
CHINA	391,091	2,851,093	629.01	5,418,544	33,706,451	522.06
THAILAND	19,733	163,535	728.74	266,395	1,717,118	544.58
SINGAPORE	73,996,199	55,601,646	-24.86	1,354,330,271	666,623,960	-50.78
PHILIPPINES	50,264	93,228	85.48	1,121,771	1,522,530	35.73
MALAYSIA	8,031,312	7,679,997	-4.37	145,932,521	91,082,847	-37.59
VIET NAM	331,009	78	-99.98	5,048,640	565	-99.99
INDIA	500,611	139,362	-72.16	7,081,113	1,769,201	-75.02
BANGLADESH	966	2,000	107.04	16,830	23,130	37.43
IRAQ	0	6,113	-	0	118,569	-
SAUDI ARABIA	0	1	-	0	2,892	-
UNITED ARAB EMIRATES	0	100,113	-	0	1,330,577	-
AUSTRALIA	88,225	74,772	-15.25	298,878	276,878	-7.36
EAST TIMOR	4,064	1,733	-57.36	4,620	531	-88.51
UNITED STATES	7,046	101,411	1,339.27	68,004	589,970	767.55
CANADA	0	908	-	0	11,655	-
NETHERLANDS	24,828	151,617	510.67	550,199	2,144,275	289.73
GERMANY, FED. REP. OF	0	2,637	-	0	48,540	-
BELGIUM	0	17	-	0	42	-
ITALY	34	0	-100.00	104	0	-100.00
SPAIN	0	25,434	-	0	343,356	-
<b>-ALUMINIUM</b>	<b>177,477,000</b>	<b>165,584,335</b>	<b>-6.70</b>	<b>571,600,312</b>	<b>313,145,271</b>	<b>-45.22</b>
JAPAN	93,542,309	107,190,045	14.59	258,622,069	159,812,301	-38.21
HONG KONG	1,118,671	839,070	-24.99	3,921,934	1,432,759	-63.47
KOREA, DEMOCRATIC PEOPLE'S R	1,306	0	-100.00	8,250	0	-100.00
KOREA, REPUBLIC OF	6,538,520	8,561,461	30.94	13,563,899	11,513,293	-15.12
TAIWAN	3,222,070	1,413,302	-56.14	12,406,289	5,048,536	-59.31
CHINA	1,638,590	5,872,991	258.42	5,757,739	10,266,959	78.32
PAPUA NEW GUINEA	502,174	867,332	72.72	1,942,904	2,181,424	12.28
THAILAND	5,073,690	4,222,033	-16.79	20,817,971	11,522,266	-44.65
SINGAPORE	7,580,705	5,292,026	-30.19	28,285,885	18,378,957	-35.02
PHILIPPINES	7,350,447	5,650,774	-23.12	22,975,077	18,057,422	-21.40
MALAYSIA	7,703,260	5,593,051	-27.39	27,754,003	15,034,225	-45.83
MYANMAR (FORM. BURMA)	67,197	22,491	-66.53	251,865	66,178	-73.72
BRUNEI DARUSSALAM	204,673	222,716	8.82	927,670	783,648	-15.53
NEPAL	176,659	0	-100.00	651,890	0	-100.00
VIET NAM	865,536	1,780,829	105.75	4,253,453	3,824,581	-10.08
MALDIVES	10,847	5,291	-51.22	19,306	15,848	-17.91
INDIA	1,053,218	615,661	-41.54	4,402,465	1,716,633	-61.01
PAKISTAN	209,957	90,117	-57.08	1,048,321	323,728	-69.12
BANGLADESH	178,484	269,763	51.14	772,913	654,347	-15.34
SRI LANKA	76,509	38,586	-49.57	327,509	102,453	-68.72
IRAN (ISLAMIC REPUBLIC OF)	20,359	53,143	161.03	62,268	165,686	166.09
SAUDI ARABIA	2,895,377	126,964	-95.61	20,020,861	681,294	-96.60
KUWAIT	9,415	3,876	-58.83	6,600	9,066	37.36
JORDAN	7,783	0	-100.00	52,278	0	-100.00
LEBANON	9,240	11,869	28.45	16,027	39,180	144.46
YEMEN	891,666	0	-100.00	2,836,487	0	-100.00
OMAN	850,905	95,400	-88.79	3,822,787	198,984	-94.79
TURKEY	96,323	44,278	-54.03	404,781	143,910	-64.45
UNITED ARAB EMIRATES	411,501	59,326	-85.58	2,129,761	304,546	-85.70
BAHRAIN	157	783	398.73	6,215	4,974	-19.97
CYPRUS	819	1,762	115.14	9,324	12,284	31.75
EGYPT	234,375	4,100	-98.25	1,187,865	6,261	-99.47
LIBYAN ARAB JAMAHIRIYA	0	5,788	-	0	9,486	-
MOROCCO	905	0	-100.00	4,853	0	-100.00
ERITREA	6,073	0	-100.00	24,989	0	-100.00
ETHIOPIA	1,109,688	576,485	-48.05	3,750,000	1,511,083	-59.70
TANZANIA, UNITED REPUBLIC OF	0	53	-	0	28	-
MADAGASCAR	45,726	77,186	68.80	157,220	237,862	51.29
KENYA	1,800	0	-100.00	10,905	0	-100.00

TABEL 5. PERKEMBANGAN EKSPOR INDONESIA MENURUT KOMODITI DAN NEGARA TUJUAN

JENIS BARANG	BERAT BERSIH (KG)		PERUB	NILAI FOB (US \$)		PERUB
	JAN-AGT 2008	JAN-AGT 2009	%	JAN-AGT 2008	JAN-AGT 2009	%
	(1)	(2)	(3)	(4)	(5)	(6)
REUNION	20,206	22,927	13.47	70,536	70,750	0.30
MOZAMBIQUE	90,653	0	-100.00	417,965	0	-100.00
ANGOLA	0	112	-	0	1,385	-
NIGERIA	218,247	205,308	-5.93	761,773	503,613	-33.89
COTE D'IVOIRE	83,520	0	-100.00	413,280	0	-100.00
SENEGAL	3,327	7,501	125.46	19,667	43,173	119.52
BENIN	125	0	-100.00	68	0	-100.00
BURKINA FASO	0	13	-	0	107	-
SEYCHELLES	72	309	329.17	43	1,883	4,279.07
SAO TOME AND PRINCIPE	593	0	-100.00	500	0	-100.00
SOUTH AFRICA	137,969	84,795	-38.54	1,045,404	522,129	-50.05
ZAMBIA	1,056	630	-40.34	12,342	7,504	-39.20
MAURITIUS	400,970	484,453	20.82	1,497,691	1,462,936	-2.32
AUSTRALIA	5,294,344	3,982,677	-24.77	20,035,753	10,884,082	-45.68
NEW ZEALAND	1,522,621	619,750	-59.30	5,271,585	1,377,924	-73.86
GUAM	243	0	-100.00	1,620	0	-100.00
NEW CALEDONIA	264,922	241,701	-8.77	964,874	777,900	-19.38
VANUATU	988	5,892	496.36	2,011	4,966	146.94
COOK ISLANDS	65	0	-100.00	188	0	-100.00
FIJI	54,926	212,506	286.90	161,641	280,829	73.74
KIRIBATI	148	0	-100.00	1,608	0	-100.00
TONGA	110	0	-100.00	589	0	-100.00
EAST TIMOR	146,095	439,461	200.80	122,633	441,686	260.17
UNITED STATES	19,840,466	6,083,009	-69.34	73,001,557	19,323,682	-73.53
CANADA	1,096,160	1,154,957	5.36	4,573,151	2,779,914	-39.21
MEXICO	31,853	7,758	-75.64	191,435	64,585	-66.26
GUATEMALA	186	115	-38.17	912	499	-45.29
PANAMA	0	406	-	0	800	-
CHILE	22,389	0	-100.00	166,609	0	-100.00
VENEZUELA	421	23	-94.54	128	34	-73.44
ARGENTINA	150	76	-49.33	195	92	-52.82
BRAZIL	144,639	306,870	112.16	850,160	1,148,397	35.08
COLOMBIA	0	60	-	0	174	-
URUGUAY	1,057	1	-99.91	518	3	-99.42
PERU	0	16,606	-	0	33,363	-
TRINIDAD AND TOBAGO	15	0	-100.00	1,100	0	-100.00
BAHAMAS	0	14	-	0	59	-
JAMAICA	0	308	-	0	367	-
PUERTO RICO	35,736	38,464	7.63	107,946	76,826	-28.83
DOMINICAN REPUBLIC	1,043	540	-48.23	12,931	1,775	-86.27
COSTA RICA	2,607	0	-100.00	23,827	0	-100.00
HAITI	136,852	0	-100.00	670,022	0	-100.00
ARUBA	0	24	-	0	55	-
FRENCH POLYNESIA	659	1,516	130.05	2,673	1,332	-50.17
NETHERLANDS ANTILLES	939	1,400	49.09	516	1,097	112.60
GUADELOUPE	210	152	-27.62	591	180	-69.54
UNITED KINGDOM	1,146,882	470,920	-58.94	6,699,954	2,324,616	-65.30
NETHERLANDS	95,755	146,469	52.96	761,640	1,123,184	47.47
FRANCE	209,157	243,426	16.38	1,548,130	1,826,499	17.98
GERMANY, FED. REP. OF	952,448	685,195	-28.06	2,275,962	1,869,192	-17.87
AUSTRIA	1,579	2,887	82.84	10,512	7,616	-27.55
BELGIUM	151,785	218,795	44.15	954,648	724,351	-24.12
SWITZERLAND	894	3,014	237.14	5,560	13,179	137.03
DENMARK	203,258	17,454	-91.41	682,763	25,163	-96.31
NORWAY	88,512	16,953	-80.85	285,227	92,774	-67.47
SWEDEN	94,865	7,585	-92.00	204,353	59,225	-71.02
FINLAND	0	4,272	-	0	28,053	-
ITALY	89,178	85,701	-3.90	473,157	339,973	-28.15
SPAIN	67,848	84,165	24.05	337,635	441,793	30.85
PORTUGAL	2,822	1,343	-52.41	16,271	1,860	-88.57
GREECE	16,302	12,760	-21.73	109,732	79,603	-27.46
DEMOCRATIC REPUBLIC OF THE C	9,343	0	-100.00	35,527	0	-100.00
HUNGARY	3,124	435	-86.08	17,518	3,150	-82.02
POLAND	17,311	7,043	-59.31	106,227	116,443	9.62
ROMANIA	4,573	0	-100.00	28,937	0	-100.00
BULGARIA	3,601	3,637	1.00	21,211	21,444	1.10
UKRAINE	19,732	6,208	-68.54	64,594	35,466	-45.09
CROATIA	1,663	4,355	161.88	10,667	31,711	197.28
MALTA	0	2,165	-	0	3,098	-
SLOVAKIA	0	20	-	0	202	-
SLOVENIA	8,812	775	-91.21	45,241	2,963	-93.45
CZECH REPUBLIC	1,024,040	4,231	-99.59	3,284,171	23,181	-99.29
RUSSIA FEDERATION	0	25,641	-	0	76,229	-

TABEL 5. PERKEMBANGAN EKSPOR INDONESIA MENURUT KOMODITI DAN NEGARA TUJUAN

JENIS BARANG	BERAT BERSIH (KG)		PERUB	NILAI FOB (US \$)		PERUB
	JAN-AGT 2008	JAN-AGT 2009	%	JAN-AGT 2008	JAN-AGT 2009	%
	(1)	(2)	(3)	(4)	(5)	(6)
<b>-NIKEL</b>	<b>72,580,095</b>	<b>18,810,384</b>	<b>-74.08</b>	<b>1,120,796,023</b>	<b>123,061,999</b>	<b>-89.02</b>
JAPAN	65,148,236	18,362,209	-71.81	1,071,957,694	121,446,178	-88.67
HONG KONG	37	0	-100.00	673	0	-100.00
KOREA, REPUBLIC OF	57,742	342,323	492.85	191,341	933,271	387.75
CHINA	10,281	9,232	-10.20	63,402	141,150	122.63
THAILAND	43	0	-100.00	432	0	-100.00
SINGAPORE	19,376	15,501	-20.00	36,364	66,184	82.00
MALAYSIA	41,930	387	-99.08	174,125	20,605	-88.17
VIET NAM	0	27,972	-	0	154,115	-
INDIA	4,382	8,660	97.63	19,729	25,146	27.46
EGYPT	0	32	-	0	168	-
EAST TIMOR	0	511	-	0	509	-
UNITED STATES	11	17,360	157,718.18	202	127,412	62,975.25
UNITED KINGDOM	3,898	20,679	430.50	47,833	130,284	172.37
NETHERLANDS	0	5,493	-	0	16,821	-
AUSTRIA	59	25	-57.63	68	156	129.41
SWITZERLAND	7,294,100	0	-100.00	48,304,160	0	-100.00
<b>-BESI/BAJA</b>	<b>1,547,409,515</b>	<b>1,144,115,827</b>	<b>-26.06</b>	<b>2,172,663,027</b>	<b>1,338,243,445</b>	<b>-38.41</b>
JAPAN	85,525,351	40,808,923	-52.28	153,356,506	92,527,491	-39.67
HONG KONG	3,076,033	4,283,859	39.27	5,917,475	7,033,337	18.86
KOREA, REPUBLIC OF	33,971,790	40,703,875	19.82	144,810,773	74,339,319	-48.66
TAIWAN	14,154,908	5,492,411	-61.20	33,098,670	8,367,503	-74.72
CHINA	76,096,292	149,683,579	96.70	52,273,497	75,953,065	45.30
MACAU	7,117	0	-100.00	42,591	0	-100.00
PAPUA NEW GUINEA	1,621,840	2,086,429	28.65	1,845,862	4,022,488	117.92
THAILAND	56,161,478	19,726,827	-64.87	90,092,620	39,723,090	-55.91
SINGAPORE	370,931,849	210,504,952	-43.25	414,425,145	238,977,593	-42.34
PHILIPPINES	25,216,601	17,991,815	-28.65	33,587,716	17,626,214	-47.52
MALAYSIA	143,855,544	119,220,765	-17.12	156,157,541	98,236,925	-37.09
MYANMAR (FORM. BURMA)	1,603,678	5,823,941	263.16	2,620,333	4,491,450	71.41
CAMBODIA	5,843,750	12,153	-99.79	5,691,223	111,217	-98.05
BRUNEI DARUSSALAM	807,474	3,912,733	384.56	1,421,641	3,232,852	127.40
NEPAL	57	0	-100.00	315	0	-100.00
VIET NAM	103,561,130	113,696,625	9.79	106,959,199	74,515,619	-30.33
MALDIVES	73,728	43,334	-41.22	243,246	149,553	-38.52
INDIA	32,149,281	43,593,207	35.60	30,150,087	31,112,631	3.19
PAKISTAN	5,288,407	15,952,407	201.65	5,823,808	13,077,520	124.55
BANGLADESH	3,841,329	7,024,880	82.88	4,664,721	4,501,657	-3.50
SRI LANKA	8,303,195	7,536,935	-9.23	8,330,186	4,164,104	-50.01
IRAQ	0	48,532	-	0	38,167	-
IRAN (ISLAMIC REPUBLIC OF)	50,622,698	37,018,434	-26.87	52,666,676	80,827,239	53.47
SAUDI ARABIA	6,660,710	14,319,289	114.98	13,423,603	16,659,101	24.10
ISRAEL	4,634	4,646	0.26	19,550	90,766	364.28
KUWAIT	8,649,140	8,608,033	-0.48	12,758,946	8,264,399	-35.23
JORDAN	27,277	442,114	1,520.83	63,984	363,434	468.01
LEBANON	23,582	25,235	7.01	77,769	123,330	58.59
YEMEN	2,856,437	1,930,880	-32.40	6,038,824	3,207,679	-46.88
OMAN	2,127,531	6,832,402	221.14	12,549,029	10,633,338	-15.27
SYRIA ARAB REPUBLIC	1,281,291	4,496,961	250.97	2,976,437	11,144,732	274.43
TURKEY	1,968,855	1,045,961	-46.87	3,331,047	2,001,915	-39.90
UNITED ARAB EMIRATES	87,467,224	21,244,074	-75.71	91,168,217	17,050,718	-81.30
QATAR	2,401,790	5,394,967	124.62	8,435,160	8,817,464	4.53
BAHRAIN	3,872,038	24,896	-99.36	7,981,623	37,696	-99.53
CYPRUS	14,041	281,510	1,904.91	13,503	220,185	1,530.64
EGYPT	3,119,984	3,799,957	21.79	1,885,872	4,611,392	144.52
LIBYAN ARAB JAMAHIRIYA	0	189,163	-	0	926,836	-
MOROCCO	100	726	626.00	278	1,187	326.98
TUNISIA	2,040,887	194,015	-90.49	2,880,212	151,064	-94.76
ALGERIA	5,063,604	2,862,321	-43.47	21,183,546	6,852,243	-67.65
SUDAN	43,832	301,304	587.41	511,918	347,062	-32.20
NAMIBIA	690	322	-53.33	2,052	746	-63.65
ETHIOPIA	230,750	0	-100.00	302,283	0	-100.00
TANZANIA, UNITED REPUBLIC OF	224,681	168	-99.93	399,352	513	-99.87
MADAGASCAR	1,948,387	1,275,353	-34.54	2,267,606	928,507	-59.05
SOMALIA	225,249	991,890	340.35	261,020	692,831	165.43
KENYA	121,282	425,221	250.61	240,590	333,478	38.61
REUNION	24,584	15,689	-36.18	48,578	23,677	-51.26
MOZAMBIQUE	727,030	63,715	-91.24	961,193	117,743	-87.75
GHANA	90,717	505,785	457.54	189,652	417,147	119.95
LIBERIA	0	49,310	-	0	31,010	-
ANGOLA	903,255	3,000,245	232.16	1,662,830	12,067,269	625.71
CONGO	0	492	-	0	1,102	-
CAMEROON	35,581	15,116	-57.52	69,485	36,410	-47.60

TABEL 5. PERKEMBANGAN EKSPOR INDONESIA MENURUT KOMODITI DAN NEGARA TUJUAN

JENIS BARANG	BERAT BERSIH (KG)		PERUB	NILAI FOB (US \$)		PERUB
	JAN-AGT 2008	JAN-AGT 2009	%	JAN-AGT 2008	JAN-AGT 2009	%
	(1)	(2)	(3)	(4)	(5)	(6)
NIGERIA	295,234	535,088	81.24	637,105	1,963,407	208.18
GABON	15,428	694	-95.50	34,437	3,089	-91.03
COTE D'IVOIRE	46,316	7,755	-83.26	55,634	10,273	-81.53
SENEGAL	888	8,332	838.29	2,296	27,617	1,102.83
MAURITANIA	250,099	238,310	-4.71	750,803	988,489	31.66
BENIN	89,513	172,131	92.30	180,048	247,176	37.28
BURKINA FASO	0	3,645	-	0	11,025	-
SEYCHELLES	416,762	13,146	-96.85	385,346	38,511	-90.01
UGANDA	0	3,614	-	0	11,991	-
NIGER	88	0	-100.00	250	0	-100.00
DJIBOUTI	1,912,292	128	-99.99	2,289,311	200	-99.99
SOUTH AFRICA	3,798,278	1,241,898	-67.30	7,826,342	2,967,282	-62.09
ZIMBABWE	5,074	0	-100.00	10,258	0	-100.00
ZAMBIA	139,326	0	-100.00	299,140	0	-100.00
MAURITIUS	5,307,286	3,192,048	-39.86	7,563,376	4,644,884	-38.59
RWANDA	35	0	-100.00	250	0	-100.00
VIRGIN ISLANDS (BRITISH)	85	2,567	2,920.00	521	973	86.76
AUSTRALIA	144,520,740	55,111,874	-61.87	154,553,094	71,111,015	-53.99
NEW ZEALAND	3,654,235	4,587,449	25.54	5,000,899	4,437,770	-11.26
MICRONESIA, FEDERATED STATES	203	6,520	3,111.82	1,039	20,921	1,913.57
GUAM	17,804	1,188	-93.33	16,002	2,519	-84.26
PALAU	1,027	3	-99.71	2,521	60	-97.62
NEW CALEDONIA	53,021	52,086	-1.76	135,108	58,411	-56.77
SAINT VINCENT AND THE GRENAD	43	0	-100.00	43	0	-100.00
VANUATU	55,336	7,756	-85.98	115,092	20,033	-82.59
WALLIS AND FUTUNA ISLANDS	840	377	-55.12	1,824	939	-48.52
COOK ISLANDS	3,335	1,732	-48.07	22,279	5,569	-75.00
FIJI	56,391	177,303	214.42	118,938	329,292	176.86
SOLOMON ISLANDS	2,057,343	0	-100.00	1,737,730	0	-100.00
TONGA	1,088	5	-99.54	1,471	10	-99.32
EAST TIMOR	4,198,625	8,034,274	91.35	5,436,025	8,525,487	56.83
UNITED STATES	51,728,271	40,254,482	-22.18	125,821,894	106,876,253	-15.06
CANADA	1,319,563	3,446,019	161.15	5,607,709	5,373,036	-4.18
MEXICO	802,011	5,011,789	524.90	2,095,288	13,071,329	523.84
GUATEMALA	158,905	61,663	-61.20	416,774	174,037	-58.24
HONDURAS	294	0	-100.00	239	0	-100.00
NICARAGUA	2,716	8	-99.71	4,903	17	-99.65
PANAMA	1,197	197,286	16,381.70	1,290	125,902	9,659.84
SURINAME	16,874	0	-100.00	37,286	0	-100.00
CHILE	388,372	205,606	-47.06	608,691	314,167	-48.39
VENEZUELA	5,007	607,317	12,029.36	100,856	1,676,992	1,562.76
ARGENTINA	101,323	73,963	-27.00	715,408	859,430	20.13
BRAZIL	2,179,164	209,686	-90.38	8,063,361	480,290	-94.04
COLOMBIA	84,211	645,956	667.07	338,747	4,248,244	1,154.11
BOLIVIA	0	117,458	-	0	49,767	-
URUGUAY	44,350	17	-99.96	117,959	129	-99.89
ECUADOR	573,341	104,907	-81.70	1,264,615	193,064	-84.73
PERU	403,598	309,898	-23.22	823,151	545,278	-33.76
TRINIDAD AND TOBAGO	100,862	99,450	-1.40	105,779	294,288	178.21
BAHAMAS	35	0	-100.00	35	0	-100.00
JAMAICA	409	847	107.09	137	753	449.64
PUERTO RICO	405,514	138	-99.97	649,345	1,067	-99.84
BELIZE	26	0	-100.00	107	0	-100.00
DOMINICAN REPUBLIC	2,784	1,601	-42.49	3,645	2,281	-37.42
COSTA RICA	4,072	10,181	150.02	3,948	13,052	230.60
HAITI	0	53	-	0	118	-
BARBADOS	50,950	23,361	-54.15	61,340	17,540	-71.41
ANTIGUA AND BARBUDA	0	55	-	0	84	-
ANGUILLA	0	67	-	0	86	-
ARUBA	504	10	-98.02	4,796	25	-99.48
BERMUDA	2	513	25,550.00	60	2,091	3,385.00
CAYMAN ISLANDS	0	1,121	-	0	1,303	-
FRENCH GUIANA	5,045	5,067	0.44	15,075	15,571	3.29
FRENCH POLYNESIA	1,836,860	12,209	-99.34	1,525,517	16,851	-98.90
GRENADA	48	0	-100.00	235	0	-100.00
MARTINIQUE	4,262	1,556	-63.49	7,779	2,615	-66.38
NETHERLANDS ANTILLES	2,121	9,485	347.19	6,652	15,372	131.09
TURKS AND CAICOS ISLANDS	128	1,933	1,410.16	212	6,245	2,845.75
GUADELOUPE	3,873	5,157	33.15	9,040	6,313	-30.17
SAINT KITTS AND NEVIS	3,391	685	-79.80	2,001	955	-52.27
UNITED KINGDOM	11,845,810	8,252,200	-30.34	10,243,728	9,559,215	-6.68
NETHERLANDS	58,266,905	47,916,001	-17.76	59,544,328	40,330,315	-32.27
FRANCE	335,299	306,392	-8.62	1,964,478	1,006,758	-48.75
GERMANY, FED. REP. OF	39,594,480	6,036,647	-84.75	35,443,218	9,577,334	-72.98

TABEL 5. PERKEMBANGAN EKSPOR INDONESIA MENURUT KOMODITI DAN NEGARA TUJUAN

JENIS BARANG	BERAT BERSIH (KG)		PERUB	NILAI FOB (US \$)		PERUB
	JAN-AGT 2008	JAN-AGT 2009	%	JAN-AGT 2008	JAN-AGT 2009	%
	(1)	(2)	(3)	(4)	(5)	(6)
AUSTRIA	1,882	465,747	24,647.45	6,116	448,959	7,240.73
BELGIUM	2,680,751	2,340,141	-12.71	13,243,285	9,234,413	-30.27
SWITZERLAND	29,592,927	18,709,252	-36.78	185,345,033	44,792,937	-75.83
DENMARK	9,742,054	6,554,438	-32.72	7,281,069	3,149,903	-56.74
NORWAY	52,734	1,339	-97.46	196,356	6,446	-96.72
SWEDEN	410,773	87,700	-78.65	908,887	194,599	-78.59
FINLAND	17,557	3,443	-80.39	177,970	46,667	-73.78
IRELAND	6,526	589,845	8,938.38	11,828	412,844	3,390.40
ITALY	2,956,900	2,179,142	-26.30	9,632,325	3,946,158	-59.03
SPAIN	5,339,252	604,058	-88.69	6,351,073	1,300,079	-79.53
PORTUGAL	460,161	60,808	-86.79	1,331,042	133,942	-89.94
ICELAND	119,937	4,769	-96.02	258,000	3,142	-98.78
GREECE	181,034	25,771	-85.76	448,191	162,232	-63.80
LIECHTENSTEIN	0	5	-	0	306	-
DEMOCRATIC REPUBLIC OF THE C	955	0	-100.00	3,636	0	-100.00
HUNGARY	3,589	6,259	74.39	5,781	17,748	207.01
POLAND	132,652	225,843	70.25	382,872	641,305	67.50
ROMANIA	993,138	43,339	-95.64	1,277,630	58,751	-95.40
BULGARIA	10,092	1,454	-85.59	31,081	1,009	-96.75
YUGOSLAVIA	2,236	528	-76.39	4,492	1,639	-63.51
ALBANIA	135	0	-100.00	203	0	-100.00
KAZAKHSTAN	3,072	564,178	18,265.17	4,432	2,359,913	53,147.13
UKRAINE	18,105	77,680	329.05	36,742	162,178	341.40
LITHUANIA	163,185	2,051	-98.74	370,835	6,092	-98.36
LATVIA	0	44	-	0	196	-
ESTONIA	517,446	87,383	-83.11	1,409,975	125,825	-91.08
GEORGIA	99,556	0	-100.00	127,723	0	-100.00
CROATIA	11,177	4,968	-55.55	32,295	8,786	-72.79
BOSNIA AND HERZEGOVINA	170	0	-100.00	798	0	-100.00
MALTA	1,717	86	-94.99	4,684	413	-91.18
SLOVAKIA	377	23,303	6,081.17	2,438	60,536	2,383.02
SLOVENIA	5,534	20,597	272.19	20,884	104,090	398.42
CZECH REPUBLIC	3,739	292,108	7,712.46	11,577	752,113	6,396.61
REP. OF MACEDONIA	0	9,856	-	0	10,228	-
RUSSIA FEDERATION	1,842,147	290,609	-84.22	5,072,976	630,878	-87.56
<b>-TEMBAGA</b>	<b>189,320,397</b>	<b>207,427,561</b>	<b>9.56</b>	<b>1,609,257,445</b>	<b>1,235,918,992</b>	<b>-23.20</b>
JAPAN	2,613,819	7,933,647	203.53	130,828,644	318,028,327	143.09
HONG KONG	8,008,350	4,507,629	-43.71	56,590,478	19,488,814	-65.56
KOREA, REPUBLIC OF	4,643,970	6,141,446	32.25	150,052,637	98,602,453	-34.29
TAIWAN	11,517,975	6,523,454	-43.36	77,762,527	28,457,765	-63.40
CHINA	38,423,755	56,429,596	46.86	207,528,863	213,831,327	3.04
PAPUA NEW GUINEA	56	0	-100.00	89	0	-100.00
THAILAND	41,095,333	34,596,398	-15.81	325,626,739	153,174,242	-52.96
SINGAPORE	14,370,350	17,477,093	21.62	149,834,981	69,888,370	-53.36
PHILIPPINES	10,391,093	5,698,860	-45.16	86,039,188	29,058,505	-66.23
MALAYSIA	47,093,873	57,375,272	21.83	364,967,405	256,097,016	-29.83
BRUNEI DARUSSALAM	670	14	-97.91	338	52	-84.62
LAO PEOPLE'S DEMOCRATIC REPL	0	80	-	0	1,846	-
NEPAL	0	64,476	-	0	310,752	-
VIET NAM	5,306,468	7,329,674	38.13	43,387,527	34,190,718	-21.20
MALDIVES	533	2,149	303.19	5,347	20,316	279.95
INDIA	523,113	808,417	54.54	4,267,098	3,784,460	-11.31
PAKISTAN	96,604	895,403	826.88	654,700	3,092,573	372.36
BANGLADESH	0	255,420	-	0	1,095,253	-
IRAN (ISLAMIC REPUBLIC OF)	610	0	-100.00	9,627	0	-100.00
SAUDI ARABIA	0	5,227	-	0	83,575	-
KUWAIT	0	2,117	-	0	9,587	-
YEMEN	0	40,494	-	0	134,386	-
OMAN	0	412	-	0	3,329	-
UNITED ARAB EMIRATES	2,342	1,274	-45.60	12,585	9,070	-27.93
QATAR	3,021	0	-100.00	2,275	0	-100.00
BAHRAIN	0	59	-	0	656	-
ALGERIA	0	255	-	0	2,772	-
SUDAN	0	18	-	0	550	-
ETHIOPIA	0	8,794	-	0	31,911	-
MADAGASCAR	749,999	57,246	-92.37	540,000	32,802	-93.93
KENYA	5,984	0	-100.00	27,882	0	-100.00
ANGOLA	0	41	-	0	513	-
NIGERIA	0	22	-	0	930	-
SENEGAL	690	0	-100.00	6,880	0	-100.00
SEYCHELLES	59	1,182	1,903.39	128	960	650.00
SOUTH AFRICA	2,152	481	-77.65	8,695	456	-94.76
MAURITIUS	61	504	726.23	786	621	-20.99

TABEL 5. PERKEMBANGAN EKSPOR INDONESIA MENURUT KOMODITI DAN NEGARA TUJUAN

JENIS BARANG	BERAT BERSIH (KG)		PERUB	NILAI FOB (US \$)		PERUB
	JAN-AGT 2008	JAN-AGT 2009	%	JAN-AGT 2008	JAN-AGT 2009	%
(1)	(2)	(3)	(4)	(5)	(6)	(7)
VIRGIN ISLANDS (BRITISH)	959	130	-86.44	2,630	423	-83.92
AUSTRALIA	21,698	265,483	1,123.54	321,639	1,488,532	362.80
NEW ZEALAND	268,455	218,997	-18.42	252,662	118,656	-53.04
PALAU	0	1	-	0	19	-
NEW CALEDONIA	53	0	-100.00	150	0	-100.00
VANUATU	287	168	-41.46	521	186	-64.30
FIJI	2,372	2,054	-13.41	10,921	17,663	61.73
TONGA	37	0	-100.00	30	0	-100.00
TUVALU	0	437	-	0	655	-
EAST TIMOR	262,348	161	-99.94	207,391	153	-99.93
UNITED STATES	3,632,754	580,702	-84.01	8,792,032	3,372,696	-61.64
CANADA	53,147	48,564	-8.62	507,446	291,231	-42.61
MEXICO	0	416	-	0	700	-
PANAMA	0	199	-	0	393	-
CHILE	0	14	-	0	155	-
VENEZUELA	21	0	-100.00	177	0	-100.00
BRAZIL	11,755	37,894	222.36	120,664	449,501	272.52
PERU	13	0	-100.00	100	0	-100.00
PUERTO RICO	1	0	-100.00	3	0	-100.00
DOMINICAN REPUBLIC	249	0	-100.00	333	0	-100.00
COSTA RICA	0	130	-	0	182	-
NETHERLANDS ANTILLES	252	0	-100.00	1,105	0	-100.00
GUADELOUPE	114	0	-100.00	150	0	-100.00
UNITED KINGDOM	21,520	11,309	-47.45	94,114	152,946	62.51
NETHERLANDS	9,045	21,333	135.85	69,352	147,913	113.28
FRANCE	4,100	2,120	-48.29	17,283	69,032	299.42
GERMANY, FED. REP. OF	4,152	38,794	834.34	26,112	110,608	323.59
AUSTRIA	1,574	169	-89.26	15,285	2,924	-80.87
BELGIUM	76,707	9,378	-87.77	511,191	160,450	-68.61
SWITZERLAND	101	16	-84.16	827	50	-93.95
DENMARK	1,582	559	-64.66	1,174	522	-55.54
NORWAY	0	1	-	0	1,374	-
SWEDEN	78,424	239	-99.70	69,058	703	-98.98
FINLAND	12	0	-100.00	34	0	-100.00
ITALY	6,947	4,097	-41.02	28,925	15,371	-46.86
SPAIN	5,408	20,263	274.69	14,366	42,599	196.53
PORTUGAL	0	43	-	0	1,224	-
GREECE	2,036	8	-99.61	6,412	84	-98.69
ROMANIA	1	0	-100.00	25	0	-100.00
BULGARIA	0	6,014	-	0	27,912	-
YUGOSLAVIA	533	0	-100.00	806	0	-100.00
SLOVAKIA	2,761	339	-87.72	29,035	3,505	-87.93
CZECH REPUBLIC	99	375	278.79	73	5,723	7,739.73
<b>-SENG</b>	<b>2,525,662</b>	<b>2,860,747</b>	<b>13.27</b>	<b>5,777,987</b>	<b>3,426,871</b>	<b>-40.69</b>
JAPAN	1,517,166	937,601	-38.20	2,710,806	1,057,599	-60.99
HONG KONG	42,458	0	-100.00	62,953	0	-100.00
TAIWAN	100,966	334,450	231.25	51,710	172,343	233.29
CHINA	155,238	190,110	22.46	170,200	136,236	-19.96
PAPUA NEW GUINEA	172	0	-100.00	165	0	-100.00
THAILAND	55,031	17,000	-69.11	63,430	10,665	-83.19
SINGAPORE	65,332	199,272	205.01	129,118	190,091	47.22
PHILIPPINES	55,443	48,089	-13.26	85,067	96,617	13.58
MALAYSIA	40,043	40,000	-0.11	78,216	47,540	-39.22
VIET NAM	2,280	1,516	-33.51	14,572	3,991	-72.61
INDIA	68,075	19,000	-72.09	173,743	16,430	-90.54
PAKISTAN	54,015	0	-100.00	1,728,480	0	-100.00
LEBANON	0	855	-	0	4,685	-
EGYPT	0	3	-	0	5	-
TANZANIA, UNITED REPUBLIC OF	0	428	-	0	4,252	-
KENYA	8,000	0	-100.00	13,216	0	-100.00
GHANA	279	0	-100.00	833	0	-100.00
LIBERIA	0	560	-	0	6,080	-
ANGOLA	1,750	0	-100.00	1,500	0	-100.00
CAMEROON	1,339	0	-100.00	776	0	-100.00
NIGERIA	28,000	20,000	-28.57	32,270	20,000	-38.02
GAMBIA	0	251	-	0	235	-
AUSTRALIA	0	676	-	0	7,288	-
AMERICAN SAMOA	6,271	0	-100.00	9,093	0	-100.00
SAMOA	2,898	0	-100.00	8,126	0	-100.00
EAST TIMOR	288,577	1,047,076	262.84	353,475	1,649,110	366.54
UNITED STATES	18	3,313	18,305.56	100	3,135	3,035.00
GUATEMALA	0	135	-	0	188	-
UNITED KINGDOM	23	0	-100.00	132	0	-100.00

TABEL 5. PERKEMBANGAN EKSPOR INDONESIA MENURUT KOMODITI DAN NEGARA TUJUAN

JENIS BARANG	BERAT BERSIH (KG)		PERUB	NILAI FOB (US \$)		PERUB
	JAN-AGT 2008	JAN-AGT 2009	%	JAN-AGT 2008	JAN-AGT 2009	%
	(1)	(2)	(3)	(4)	(5)	(6)
NETHERLANDS	914	409	-55.25	5,792	326	-94.37
FRANCE	1	0	-100.00	2	0	-100.00
GERMANY, FED. REP. OF	0	1	-	0	19	-
SWEDEN	17,096	0	-100.00	21,162	0	-100.00
ITALY	0	2	-	0	36	-
PORTUGAL	14,208	0	-100.00	60,500	0	-100.00
POLAND	69	0	-100.00	2,550	0	-100.00
<b>-LOGAM TIDAK MULIA LAIN</b>	<b>188,515,691</b>	<b>164,230,316</b>	<b>-12.88</b>	<b>174,087,282</b>	<b>123,355,325</b>	<b>-29.14</b>
JAPAN	4,620,145	3,365,741	-27.15	21,986,363	17,593,816	-19.98
HONG KONG	1,064,342	505,948	-52.46	3,327,291	1,800,351	-45.89
KOREA, REPUBLIC OF	69,460,789	270,571	-99.61	7,067,994	655,703	-90.72
TAIWAN	221,804	110,034	-50.39	584,751	331,192	-43.36
CHINA	1,174,802	133,851,528	11,293.54	2,738,857	9,344,926	241.20
MACAU	5,414	2	-99.96	44	2	-95.45
PAPUA NEW GUINEA	368,803	587,213	59.22	1,826,881	1,973,022	8.00
THAILAND	2,229,009	2,159,774	-3.11	15,165,612	13,720,248	-9.53
SINGAPORE	17,179,712	9,189,586	-46.51	29,839,415	21,955,665	-26.42
PHILIPPINES	2,386,173	1,124,413	-52.88	4,388,877	2,898,639	-33.95
MALAYSIA	3,152,345	2,042,453	-35.21	12,503,939	7,512,153	-39.92
MYANMAR (FORM. BURMA)	575	0	-100.00	1,244	0	-100.00
CAMBODIA	19,659	10,892	-44.60	55,328	31,861	-42.41
BRUNEI DARUSSALAM	52,721	42,276	-19.81	118,617	230,655	94.45
LAO PEOPLE'S DEMOCRATIC REPL	12,832	5,531	-56.90	82,214	28,072	-65.85
VIET NAM	2,063,804	1,345,655	-34.80	13,880,768	8,253,496	-40.54
MALDIVES	27,740	24,876	-10.32	106,583	65,513	-38.53
INDIA	70,058,579	364,099	-99.48	3,461,886	1,300,714	-62.43
PAKISTAN	173,814	130,471	-24.94	674,813	468,474	-30.58
BANGLADESH	1,768	17,012	862.22	4,836	28,301	485.22
SRI LANKA	71,583	103,599	44.73	368,557	189,897	-48.48
AFGHANISTAN	0	210	-	0	688	-
IRAQ	79,543	0	-100.00	194,237	0	-100.00
IRAN (ISLAMIC REPUBLIC OF)	443,418	108,580	-75.51	804,179	366,187	-54.46
SAUDI ARABIA	315,518	180,699	-42.73	627,594	247,814	-60.51
ISRAEL	60,744	16,228	-73.28	99,490	23,580	-76.30
KUWAIT	44,410	24,915	-43.90	125,022	46,008	-63.20
JORDAN	17,247	27,811	61.25	49,253	55,104	11.88
LEBANON	83,693	38,526	-53.97	401,960	195,993	-51.24
YEMEN	748	21,240	2,739.57	2,510	23,916	852.83
OMAN	8,438	44,384	426.00	25,384	59,729	135.30
SYRIA ARAB REPUBLIC	84,376	111,724	32.41	86,391	123,322	42.75
TURKEY	73,830	17,879	-75.78	500,438	179,645	-64.10
UNITED ARAB EMIRATES	1,633,405	744,091	-54.45	3,472,975	1,602,232	-53.87
QATAR	200,030	44,551	-77.73	374,040	107,814	-71.18
BAHRAIN	21,569	96,469	347.26	28,641	115,832	304.43
CYPRUS	52,252	13,024	-75.07	61,004	34,725	-43.08
EGYPT	68,293	1,685	-97.53	183,114	38,898	-78.76
LIBYAN ARAB JAMAHIRIYA	72,190	102,145	41.49	135,540	113,861	-15.99
MOROCCO	16,431	142	-99.14	19,823	981	-95.05
TUNISIA	6,020	0	-100.00	9,969	0	-100.00
ALGERIA	288	1,140	295.83	8,065	12,329	52.87
SUDAN	8,056	1	-99.99	111,956	60	-99.95
NAMIBIA	1,400	0	-100.00	100	0	-100.00
ETHIOPIA	61,853	45	-99.93	64,635	300	-99.54
TANZANIA, UNITED REPUBLIC OF	13,889	13,612	-1.99	63,085	39,600	-37.23
MADAGASCAR	14,891	2,339	-84.29	35,480	810	-97.72
KENYA	109,855	153,244	39.50	360,859	660,982	83.17
REUNION	12,225	7,887	-35.48	12,935	9,040	-30.11
MOZAMBIQUE	275	8,402	2,955.27	560	78,124	13,850.71
BOTSWANA	0	6	-	0	23	-
GHANA	0	198	-	0	68,398	-
LIBERIA	19,351	3,425	-82.30	92,211	107,718	16.82
GUINEA	0	81	-	0	76	-
ANGOLA	15,393	14,695	-4.53	56,133	32,465	-42.16
CONGO	0	177	-	0	1,258	-
NIGERIA	636,669	200,862	-68.45	1,958,901	272,686	-86.08
SIERRA LEONE	4,129	0	-100.00	21,501	0	-100.00
COTE D'IVOIRE	0	552	-	0	2,134	-
SENEGAL	0	270	-	0	250	-
BENIN	57,534	0	-100.00	42,080	0	-100.00
BURKINA FASO	23	10	-56.52	50	300	500.00
GAMBIA	0	12,415	-	0	34,779	-
U.S. VIRGIN ISLANDS	200	0	-100.00	520	0	-100.00
SEYCHELLES	27,463	4	-99.99	46,624	11	-99.98

TABEL 5. PERKEMBANGAN EKSPOR INDONESIA MENURUT KOMODITI DAN NEGARA TUJUAN

JENIS BARANG	BERAT BERSIH (KG)		PERUB	NILAI FOB (US \$)		PERUB
	JAN-AGT 2008	JAN-AGT 2009	%	JAN-AGT 2008	JAN-AGT 2009	%
	(1)	(2)	(3)	(4)	(5)	(6)
UGANDA	30,360	0	-100.00	85,620	0	-100.00
CENTRAL AFRICAN REPUBLIC	250	0	-100.00	2,730	0	-100.00
SAO TOME AND PRINCIPE	7,277	0	-100.00	8,700	0	-100.00
SOUTH AFRICA	232,500	359,226	54.51	863,039	1,341,965	55.49
COMOROS	952	0	-100.00	3,646	0	-100.00
MAURITIUS	21,024	2,526	-87.99	54,493	12,746	-76.61
VIRGIN ISLANDS (BRITISH)	266	0	-100.00	418	0	-100.00
AUSTRALIA	1,438,969	1,140,351	-20.75	8,722,955	5,272,851	-39.55
NEW ZEALAND	114,600	58,090	-49.31	382,043	313,385	-17.97
GUAM	13,840	11,361	-17.91	23,580	20,817	-11.72
PALAU	8	7	-12.50	35	138	294.29
NEW CALEDONIA	84,792	79,576	-6.15	318,710	259,153	-18.69
SAINT VINCENT AND THE GRENAD	4,662	0	-100.00	44,100	0	-100.00
VANUATU	1,688	9,603	468.90	632	30,106	4,663.61
AMERICAN SAMOA	0	146	-	0	90	-
COOK ISLANDS	0	66	-	0	98	-
FIJI	14,214	13,686	-3.71	91,925	72,238	-21.42
SAMOA	1,989	875	-56.01	9,989	3,724	-62.72
SOLOMON ISLANDS	0	8	-	0	54	-
TONGA	1,444	0	-100.00	1,114	0	-100.00
EAST TIMOR	386,011	864,081	123.85	307,506	679,063	120.83
UNITED STATES	1,507,954	894,791	-40.66	12,466,678	7,292,166	-41.51
CANADA	207,945	87,224	-58.05	2,423,543	477,326	-80.30
MEXICO	15,898	10,414	-34.49	92,904	36,984	-60.19
GUATEMALA	42	329	683.33	71	656	823.94
HONDURAS	0	96	-	0	336	-
PANAMA	18,260	46,240	153.23	93,781	417,239	344.91
SURINAME	242	1	-99.59	1,700	334	-80.35
CHILE	10,631	5,841	-45.06	98,588	76,399	-22.51
VENEZUELA	4,859	3,674	-24.39	20,754	9,388	-54.77
ARGENTINA	39,739	42,175	6.13	535,118	936,828	75.07
BRAZIL	84,589	84,305	-0.34	919,766	1,286,994	39.93
COLOMBIA	1,753	3,697	110.90	10,653	20,321	90.75
BOLIVIA	42	0	-100.00	450	0	-100.00
URUGUAY	3,437	867	-74.77	44,699	2,300	-94.85
ECUADOR	184	313	70.11	2,528	4,980	96.99
PERU	100	826	726.00	303	1,388	358.09
TRINIDAD AND TOBAGO	5,906	17,936	203.69	15,807	41,733	164.02
BAHAMAS	1,901	0	-100.00	4,968	0	-100.00
JAMAICA	17,869	81	-99.55	35,404	1,981	-94.40
PUERTO RICO	2,436	372	-84.73	7,187	1,638	-77.21
BELIZE	252	3	-98.81	1,028	9	-99.12
DOMINICAN REPUBLIC	1,652	3,766	127.97	4,807	17,481	263.66
COSTA RICA	5,305	651	-87.73	11,453	935	-91.84
BARBADOS	21,319	10,205	-52.13	49,446	26,220	-46.97
ANTIGUA AND BARBUDA	288	103	-64.24	698	290	-58.45
ANGUILLA	0	359	-	0	1,278	-
ARUBA	1,238	892	-27.95	2,141	832	-61.14
BERMUDA	484	806	66.53	2,937	4,965	69.05
CAYMAN ISLANDS	28	0	-100.00	45	0	-100.00
FRENCH GUIANA	229	894	290.39	793	1,003	26.48
FRENCH POLYNESIA	21,786	13,706	-37.09	35,426	27,897	-21.25
GRENADA	2,403	0	-100.00	5,056	0	-100.00
MARTINIQUE	4,961	972	-80.41	7,228	1,454	-79.88
NETHERLANDS ANTILLES	3,831	859	-77.58	19,305	3,026	-84.33
SAINT LUCIA	13,278	7,963	-40.03	29,569	24,924	-15.71
TURKS AND CAICOS ISLANDS	22	0	-100.00	42	0	-100.00
GADELOUPE	627	1,388	121.37	1,119	1,122	0.27
UNITED KINGDOM	1,286,215	335,258	-73.93	3,748,154	1,345,104	-64.11
NETHERLANDS	288,833	159,354	-44.83	1,782,244	1,608,161	-9.77
FRANCE	236,186	220,500	-6.64	687,287	518,876	-24.50
GERMANY, FED. REP. OF	2,062,120	1,458,971	-29.25	7,015,900	4,080,210	-41.84
AUSTRIA	16,800	7,878	-53.11	185,320	24,872	-86.58
BELGIUM	205,094	83,446	-59.31	426,016	141,595	-66.76
SWITZERLAND	34,900	21,577	-38.17	471,516	334,610	-29.04
LUXEMBOURG	2,100	60	-97.14	6,216	216	-96.53
DENMARK	36,979	86,829	134.81	266,757	302,501	13.40
NORWAY	7,454	1,407	-81.12	36,142	41,393	14.53
SWEDEN	144,846	68,910	-52.43	579,180	1,123,010	93.90
FINLAND	3,093	2,837	-8.28	25,819	53,113	105.71
IRELAND	116,238	7,060	-93.93	218,662	11,333	-94.82
ITALY	632,440	390,804	-38.21	1,060,222	884,374	-16.59
SPAIN	358,674	226,873	-36.75	905,712	632,107	-30.21
PORTUGAL	21,227	4,233	-80.06	25,936	4,323	-83.33

TABEL 5. PERKEMBANGAN EKSPOR INDONESIA MENURUT KOMODITI DAN NEGARA TUJUAN

JENIS BARANG	BERAT BERSIH (KG)		PERUB	NILAI FOB (US \$)		PERUB
	JAN-AGT 2008	JAN-AGT 2009	%	JAN-AGT 2008	JAN-AGT 2009	%
	(1)	(2)	(3)	(4)	(5)	(6)
GREECE	45,175	10,611	-76.51	100,332	63,886	-36.33
LIECHTENSTEIN	0	45	-	0	2,900	-
DEMOCRATIC REPUBLIC OF THE C	57	0	-100.00	14,706	0	-100.00
HUNGARY	6,261	1,054	-83.17	21,390	4,144	-80.63
POLAND	6,743	5,231	-22.42	181,893	35,039	-80.74
ROMANIA	660	124	-81.21	1,941	7,180	269.91
BULGARIA	3,762	5,991	59.25	23,433	23,313	-0.51
YUGOSLAVIA	0	265	-	0	512	-
ALBANIA	0	500	-	0	477	-
AZERBAIJAN	3	0	-100.00	919	0	-100.00
KAZAKHSTAN	976	0	-100.00	55,712	0	-100.00
UKRAINE	2,237	4,612	106.17	14,294	52,371	266.38
LITHUANIA	425	115	-72.94	875	1,925	120.00
LATVIA	385	209	-45.71	822	538	-34.55
ESTONIA	16,240	39,456	142.96	22,283	73,131	228.19
CROATIA	2,928	11,423	290.13	15,565	35,042	125.13
MALTA	3,475	2,345	-32.52	3,378	2,582	-23.56
SLOVAKIA	2	92	4,500.00	10	2,290	22,800.00
SLOVENIA	570	3,203	461.93	609	6,920	1,036.29
CZECH REPUBLIC	3,009	1,112	-63.04	21,844	1,582	-92.76
SOUTH GEORGIA AND THE SOUTH	141	0	-100.00	121	0	-100.00
RUSSIA FEDERATION	1,045	21,238	1,932.34	36,713	168,468	358.88
<b>-PAKAIAN JADI</b>	<b>284,674,188</b>	<b>266,083,693</b>	<b>-6.53</b>	<b>4,138,173,857</b>	<b>3,935,052,693</b>	<b>-4.91</b>
JAPAN	6,530,576	6,974,968	6.80	83,909,090	98,187,406	17.02
HONG KONG	442,468	566,213	27.97	8,076,706	11,474,362	42.07
KOREA, DEMOCRATIC PEOPLE'S R	182	908	398.90	4,275	11,397	166.60
KOREA, REPUBLIC OF	1,019,274	2,198,404	115.68	16,392,841	26,282,341	60.33
TAIWAN	221,820	195,995	-11.64	3,422,399	3,472,826	1.47
CHINA	689,232	615,201	-10.74	15,725,687	13,426,071	-14.62
MONGOLIA	81	71	-12.35	2,573	2,658	3.30
MACAU	61	165	170.49	1,257	1,488	18.38
PAPUA NEW GUINEA	333,730	174,139	-47.82	1,432,913	622,462	-56.56
THAILAND	872,754	786,029	-9.94	8,247,366	7,814,900	-5.24
SINGAPORE	3,062,452	2,669,582	-12.83	29,518,342	28,029,746	-5.04
PHILIPPINES	338,835	479,697	41.57	2,996,608	4,927,393	64.43
MALAYSIA	7,186,758	8,570,071	19.25	46,005,495	64,291,898	39.75
MYANMAR (FORM. BURMA)	14,530	3,291	-77.35	214,593	34,584	-83.88
CAMBODIA	2,796	947	-66.13	19,309	4,149	-78.51
BRUNEI DARUSSALAM	199,234	128,442	-35.53	1,632,808	1,128,934	-30.86
LAO PEOPLE'S DEMOCRATIC REPL	53,269	30,903	-41.99	325,113	121,702	-62.57
NEPAL	47,879	75,802	58.32	456,992	650,331	42.31
VIET NAM	301,729	257,040	-14.81	1,971,194	2,332,321	18.32
MALDIVES	53,664	30,987	-42.26	234,073	224,142	-4.24
INDIA	218,195	179,470	-17.75	2,545,110	2,137,325	-16.02
PAKISTAN	320,463	431,260	34.57	3,096,514	3,179,359	2.68
BANGLADESH	10,392	40,333	288.12	48,965	238,515	387.11
SRI LANKA	985,311	992,033	0.68	5,065,169	5,014,070	-1.01
AFGHANISTAN	417	0	-100.00	16,016	0	-100.00
IRAQ	0	47,552	-	0	490,609	-
IRAN (ISLAMIC REPUBLIC OF)	142,638	246,028	72.48	1,035,182	1,238,233	19.62
SAUDI ARABIA	4,914,774	5,443,490	10.76	46,877,277	50,697,891	8.15
ISRAEL	21,868	43,284	97.93	562,451	841,367	49.59
KUWAIT	363,823	450,115	23.72	3,349,451	4,297,156	28.29
JORDAN	2,726	65,613	2,306.93	46,138	464,845	907.51
LEBANON	25,552	21,195	-17.05	402,935	446,807	10.89
YEMEN	518,244	584,222	12.73	4,871,192	4,034,048	-17.19
OMAN	14,697	7,525	-48.80	138,410	73,825	-46.66
SYRIA ARAB REPUBLIC	0	22,644	-	0	287,400	-
TURKEY	447,465	312,491	-30.16	9,598,001	7,458,886	-22.29
UNITED ARAB EMIRATES	8,712,878	6,854,283	-21.33	96,476,126	86,848,779	-9.98
QATAR	17,114	3,311	-80.65	269,965	107,411	-60.21
BAHRAIN	71,992	64,935	-9.80	464,117	414,237	-10.75
CYPRUS	20,275	29,142	43.73	345,653	460,555	33.24
EGYPT	980,000	915,933	-6.54	12,270,640	10,997,652	-10.37
LIBYAN ARAB JAMAHIRIYA	211,844	288,103	36.00	850,227	1,525,819	79.46
MOROCCO	5,486	2,975	-45.77	78,633	74,318	-5.49
TUNISIA	3,339	7,232	116.59	19,881	35,625	79.19
ALGERIA	118,991	137,380	15.45	1,394,311	1,204,508	-13.61
SUDAN	1,221,523	1,904,081	55.88	13,421,288	16,039,755	19.51
ERITREA	345	580	68.12	21,652	30,565	41.16
NAMIBIA	10,902	95	-99.13	26,177	260	-99.01
ETHIOPIA	95,974	55,848	-41.81	1,020,361	578,880	-43.27
TANZANIA, UNITED REPUBLIC OF	1,627,631	1,031,713	-36.61	973,606	566,504	-41.81

TABEL 5. PERKEMBANGAN EKSPOR INDONESIA MENURUT KOMODITI DAN NEGARA TUJUAN

JENIS BARANG	BERAT BERSIH (KG)		PERUB	NILAI FOB (US \$)		PERUB
	JAN-AGT 2008	JAN-AGT 2009	%	JAN-AGT 2008	JAN-AGT 2009	%
	(1)	(2)	(3)	(4)	(5)	(6)
MADAGASCAR	120,192	69,537	-42.15	75,908	33,952	-55.27
SOMALIA	40,463	40,769	0.76	154,025	163,624	6.23
KENYA	551,782	512,197	-7.17	1,020,548	1,437,981	40.90
REUNION	26,620	38,176	43.41	171,217	215,101	25.63
MOZAMBIQUE	208,369	232,090	11.38	607,715	436,043	-28.25
EQUATORIAL GUINEA	28,471	0	-100.00	52,801	0	-100.00
TOGO	6,969,736	4,360,105	-37.44	11,555,320	11,520,465	-0.30
GHANA	139,765	148,453	6.22	320,781	336,977	5.05
LIBERIA	132,453	58,623	-55.74	161,771	265,680	64.23
GUINEA	1,031,098	913,324	-11.42	1,183,065	2,463,646	108.24
ANGOLA	901,808	611,638	-32.18	47,122	35,929	-23.75
CONGO	323,996	241,502	-25.46	396,236	375,177	-5.31
CAMEROON	384,000	266,433	-30.62	585,120	1,281,893	119.08
NIGERIA	158,591	407,390	156.88	343,048	1,176,643	243.00
SIERRA LEONE	9,471	12,317	30.05	184,048	156,127	-15.17
GABON	102,457	59,752	-41.68	471,938	31,005	-93.43
COTE D'IVOIRE	151,695	448,997	195.99	264,619	341,852	29.19
SENEGAL	1,592,726	984,805	-38.17	1,494,347	901,413	-39.68
MAURITANIA	94,341	78,892	-16.38	514,710	353,850	-31.25
MALI	0	12,000	-	0	18,832	-
BENIN	1,832,501	1,092,902	-40.36	8,829,622	4,302,263	-51.27
GAMBIA	225,549	171,719	-23.87	251,160	676,799	169.47
U.S. VIRGIN ISLANDS	231	0	-100.00	2,462	0	-100.00
SEYCHELLES	6,720	7,678	14.26	37,190	33,333	-10.37
UGANDA	81,943	148,434	81.14	395,599	356,991	-9.76
NIGER	45,994	345,491	651.17	50,354	2,733,900	5,329.36
DJIBOUTI	94,913	16,399	-82.72	440,117	33,615	-92.36
SAINT HELENA	0	400	-	0	4,864	-
SAO TOME AND PRINCIPE	6,953	8,645	24.33	5,860	3,430	-41.47
SWAZILAND	0	4	-	0	86	-
SOUTH AFRICA	658,413	1,018,078	54.63	8,666,807	11,341,224	30.86
ZIMBABWE	2,536	0	-100.00	10,229	0	-100.00
MALAWI	22,632	37,425	65.36	17,525	30,541	74.27
COMOROS	2,526	2,984	18.13	9,528	12,498	31.17
MAURITIUS	111,523	81,153	-27.23	684,222	552,455	-19.26
VIRGIN ISLANDS (BRITISH)	46	835	1,715.22	195	2,934	1,404.62
AUSTRALIA	1,528,876	1,398,398	-8.53	28,209,270	26,980,966	-4.35
NEW ZEALAND	187,131	130,318	-30.36	3,064,494	2,384,891	-22.18
MICRONESIA, FEDERATED STATES	2,012	0	-100.00	10,262	0	-100.00
GUAM	2,254	4,025	78.57	13,284	23,225	74.83
PALAU	791	322	-59.29	5,643	6,371	12.90
NEW CALEDONIA	80,988	38,367	-52.63	614,124	368,982	-39.92
NIUE	0	35	-	0	2,428	-
NORTHERN MARIANA ISLANDS	108	57	-47.22	729	4,737	549.79
SAINT VINCENT AND THE GRENAD	3	77	2,466.67	8	89	1,012.50
VANUATU	17,496	16,010	-8.49	22,622	21,023	-7.07
WALLIS AND FUTUNA ISLANDS	11,708	3,738	-68.07	17,494	7,066	-59.61
AMERICAN SAMOA	6,275	9,650	53.78	47,097	99,434	111.13
COOK ISLANDS	3,334	786	-76.42	50,909	10,219	-79.93
FIJI	59,797	47,816	-20.04	516,550	385,978	-25.28
SOLOMON ISLANDS	4,195	0	-100.00	20,368	0	-100.00
TONGA	0	18,596	-	0	42,919	-
TUVALU	5,009	779	-84.45	12,602	2,050	-83.73
UNITED STATES MINOR OUTLYING	0	5,636	-	0	37,688	-
EAST TIMOR	110,252	572,502	419.27	104,801	322,861	208.07
UNITED STATES	155,322,405	144,584,369	-6.91	2,436,194,429	2,229,745,754	-8.47
CANADA	4,178,130	4,148,934	-0.70	85,269,575	81,537,317	-4.38
MEXICO	2,621,696	1,672,893	-36.19	35,538,498	26,797,069	-24.60
GUATEMALA	29,662	5,747	-80.63	165,894	38,145	-77.01
HONDURAS	335	2,147	540.90	4,411	109,477	2,381.91
NICARAGUA	18,293	0	-100.00	40,352	0	-100.00
PANAMA	899,758	836,726	-7.01	10,060,744	10,502,744	4.39
SURINAME	25,308	24,427	-3.48	89,114	85,672	-3.86
CHILE	243,742	235,157	-3.52	3,574,223	3,876,768	8.46
VENEZUELA	36,642	41,519	13.31	355,529	289,204	-18.66
ARGENTINA	198,764	211,888	6.60	3,944,299	4,935,430	25.13
BRAZIL	830,361	979,796	18.00	6,180,964	7,692,900	24.46
COLOMBIA	12,796	9,266	-27.59	355,103	164,163	-53.77
BOLIVIA	410	321	-21.71	12,685	14,664	15.60
URUGUAY	34,122	24,417	-28.44	653,937	536,856	-17.90
PARAGUAY	1,559	5,386	245.48	25,869	134,067	418.25
ECUADOR	12,998	8,044	-38.11	218,758	158,418	-27.58
PERU	15,167	14,960	-1.36	340,568	258,015	-24.24
GUYANA	21,524	3,008	-86.02	39,531	3,195	-91.92

TABEL 5. PERKEMBANGAN EKSPOR INDONESIA MENURUT KOMODITI DAN NEGARA TUJUAN

JENIS BARANG	BERAT BERSIH (KG)		PERUB	NILAI FOB (US \$)		PERUB
	JAN-AGT 2008	JAN-AGT 2009	%	JAN-AGT 2008	JAN-AGT 2009	%
	(1)	(2)	(3)	(4)	(5)	(6)
TRINIDAD AND TOBAGO	9,878	2,028	-79.47	68,762	8,404	-87.78
BAHAMAS	3,920	3,201	-18.34	25,819	10,524	-59.24
JAMAICA	5,257	382	-92.73	29,822	5,844	-80.40
PUERTO RICO	139,129	229,913	65.25	1,687,212	2,151,489	27.52
BELIZE	22,857	18,915	-17.25	247,220	80,786	-67.32
DOMINICAN REPUBLIC	8,287	4,275	-48.41	86,154	29,398	-65.88
EL SALVADOR	9,269	107	-98.85	45,828	1,914	-95.82
COSTA RICA	19,409	11,295	-41.81	172,862	142,274	-17.70
HAITI	0	40	-	0	78	-
BARBADOS	161	487	202.48	11,120	16,780	50.90
ANTIGUA AND BARBUDA	342	300	-12.28	3,895	1,437	-63.11
ARUBA	1,309	3,329	154.32	35,858	28,141	-21.52
BERMUDA	3,295	4,274	29.71	28,211	18,488	-34.47
CAYMAN ISLANDS	346	295	-14.74	4,214	343	-91.86
DOMINICA	4,737	0	-100.00	19,866	0	-100.00
FRENCH GUIANA	4,030	293	-92.73	24,544	20,774	-15.36
FRENCH POLYNESIA	68,546	28,016	-59.13	278,994	269,450	-3.42
GREENLAND	46	0	-100.00	1,198	0	-100.00
GRENADA	16	0	-100.00	82	0	-100.00
MARTINIQUE	11,585	8,479	-26.81	48,949	37,083	-24.24
NETHERLANDS ANTILLES	231,614	209,802	-9.42	2,223,726	1,902,000	-14.47
SAINT LUCIA	1,382	1,545	11.79	10,265	8,964	-12.67
SAN MARINO	0	976	-	0	20,865	-
TURKS AND CAICOS ISLANDS	142	908	539.44	305	640	109.84
GUADELOUPE	9,913	2,673	-73.04	33,463	24,678	-26.25
SAINT KITTS AND NEVIS	2,134	4,244	98.88	12,719	39,238	208.50
UNITED KINGDOM	13,618,910	12,584,835	-7.59	225,482,362	227,172,941	0.75
NETHERLANDS	4,885,856	5,150,089	5.41	89,936,264	95,306,785	5.97
FRANCE	4,297,969	4,279,848	-0.42	77,423,431	74,002,785	-4.42
GERMANY, FED. REP. OF	19,160,763	17,576,647	-8.27	350,027,671	335,835,613	-4.05
AUSTRIA	293,469	238,668	-18.67	6,220,232	6,326,199	1.70
BELGIUM	5,782,992	4,368,119	-24.47	116,516,593	98,204,924	-15.72
SWITZERLAND	559,357	481,340	-13.95	9,496,183	9,080,327	-4.38
LUXEMBOURG	1,090	471	-56.79	9,650	7,040	-27.05
GIBRALTAR	0	21	-	0	321	-
MONACO	158	229	44.94	4,063	7,297	79.60
DENMARK	260,414	184,136	-29.29	4,229,170	2,950,431	-30.24
NORWAY	252,589	261,068	3.36	4,596,352	5,978,759	30.08
SWEDEN	633,516	477,902	-24.56	8,361,837	8,590,159	2.73
FINLAND	28,502	34,643	21.55	449,185	418,674	-6.79
IRELAND	460,064	563,519	22.49	7,244,108	8,311,374	14.73
ITALY	2,776,407	2,167,609	-21.93	58,488,257	53,937,569	-7.78
SPAIN	3,422,611	3,469,958	1.38	45,366,686	52,120,268	14.89
PORTUGAL	42,968	103,814	141.61	487,451	1,372,252	181.52
ICELAND	12	0	-100.00	768	0	-100.00
GREECE	160,574	130,784	-18.55	3,039,424	2,785,199	-8.36
ANDORRA	377	2,922	675.07	4,573	55,600	1,115.83
DEMOCRATIC REPUBLIC OF THE C	175,061	86,136	-50.80	823,532	212,144	-74.24
HUNGARY	19,901	20,441	2.71	356,132	398,442	11.88
POLAND	237,622	220,494	-7.21	3,265,072	3,581,596	9.69
ROMANIA	28,369	24,059	-15.19	505,989	432,315	-14.56
BULGARIA	5,881	4,737	-19.45	84,011	143,366	70.65
YUGOSLAVIA	13,896	15,001	7.95	262,690	304,684	15.99
ALBANIA	202	3	-98.51	308	62	-79.87
AZERBAIJAN	0	2,249	-	0	42,263	-
KAZAKHSTAN	18,396	22,580	22.74	619,723	600,564	-3.09
UKRAINE	810,661	409,140	-49.53	11,972,853	7,913,284	-33.91
LITHUANIA	7,040	72	-98.98	39,235	216	-99.45
LATVIA	23,076	10,135	-56.08	328,650	132,192	-59.78
ESTONIA	64,772	24,119	-62.76	682,058	306,867	-55.01
GEORGIA	47	0	-100.00	1,050	0	-100.00
CROATIA	32,204	23,402	-27.33	320,923	227,399	-29.14
BOSNIA AND HERZEGOVINA	0	978	-	0	15,952	-
MALTA	55,927	9,672	-82.71	420,387	84,399	-79.92
SLOVAKIA	48,531	147,926	204.81	819,977	2,221,160	170.88
SLOVENIA	10,819	11,603	7.25	205,406	357,897	74.24
CZECH REPUBLIC	114,495	106,676	-6.83	3,116,593	3,220,481	3.33
RUSSIA FEDERATION	770,488	904,886	17.44	21,208,889	25,535,078	20.40
<b>-KAIN TENUN</b>	<b>186,187,218</b>	<b>143,547,688</b>	<b>-22.90</b>	<b>1,001,799,310</b>	<b>776,305,909</b>	<b>-22.51</b>
JAPAN	21,002,882	18,694,650	-10.99	93,254,219	75,646,770	-18.88
HONG KONG	2,182,485	2,365,659	8.39	16,011,499	15,251,005	-4.75
KOREA, DEMOCRATIC PEOPLE'S R	40,497	0	-100.00	105,939	0	-100.00
KOREA, REPUBLIC OF	3,788,227	3,932,625	3.81	14,129,205	13,258,312	-6.16

TABEL 5. PERKEMBANGAN EKSPOR INDONESIA MENURUT KOMODITI DAN NEGARA TUJUAN

JENIS BARANG	BERAT BERSIH (KG)		PERUB	NILAI FOB (US \$)		PERUB
	JAN-AGT 2008	JAN-AGT 2009	%	JAN-AGT 2008	JAN-AGT 2009	%
	(1)	(2)	(3)	(4)	(5)	(6)
TAIWAN	3,618,982	4,405,496	21.73	17,646,368	20,689,099	17.24
CHINA	7,465,354	3,536,720	-52.62	29,043,394	20,941,236	-27.90
MACAU	108,161	70,024	-35.26	682,774	396,529	-41.92
PAPUA NEW GUINEA	190,040	279,556	47.10	1,098,070	1,755,190	59.84
THAILAND	5,386,231	4,513,024	-16.21	28,884,427	38,347,768	32.76
SINGAPORE	3,855,170	2,201,404	-42.90	37,568,366	16,644,791	-55.69
PHILIPPINES	2,477,053	2,265,712	-8.53	14,614,957	9,374,994	-35.85
MALAYSIA	14,110,972	11,296,682	-19.94	59,599,332	46,739,818	-21.58
MYANMAR (FORM. BURMA)	551,716	625,884	13.44	3,939,891	4,359,188	10.64
CAMBODIA	1,414,550	461,225	-67.39	6,537,277	2,668,814	-59.18
BRUNEI DARUSSALAM	99,533	94,233	-5.32	699,867	657,478	-6.06
LAO PEOPLE'S DEMOCRATIC REPL	242,649	197,767	-18.50	1,140,635	797,470	-30.09
NEPAL	2,322	18,056	677.61	14,629	83,850	473.18
VIET NAM	3,271,767	3,997,421	22.18	18,658,353	20,141,106	7.95
MALDIVES	99,355	29,425	-70.38	158,584	129,598	-18.28
INDIA	1,839,385	783,689	-57.39	10,969,896	5,166,326	-52.90
PAKISTAN	191,518	362,401	89.23	964,395	1,981,066	105.42
BANGLADESH	3,617,780	3,676,913	1.63	17,096,102	17,399,932	1.78
SRI LANKA	3,089,880	2,731,234	-11.61	26,272,804	18,212,013	-30.68
AFGHANISTAN	48,380	237,388	390.67	384,479	1,633,731	324.92
IRAQ	34,253	2,907	-91.51	194,431	14,915	-92.33
IRAN (ISLAMIC REPUBLIC OF)	484,641	489,328	0.97	3,203,768	3,465,752	8.18
SAUDI ARABIA	8,827,965	9,969,500	12.93	62,118,879	70,358,398	13.26
ISRAEL	26,720	66,495	148.86	97,369	207,200	112.80
KUWAIT	618,116	660,636	6.88	5,016,286	4,884,343	-2.63
JORDAN	754,848	568,583	-24.68	4,433,415	3,667,743	-17.27
LEBANON	222,667	203,647	-8.54	1,274,962	1,156,984	-9.25
YEMEN	607,618	528,622	-13.00	3,420,897	2,764,441	-19.19
OMAN	547,508	338,394	-38.19	3,222,416	2,134,158	-33.77
SYRIA ARAB REPUBLIC	1,210,640	1,173,235	-3.09	7,742,549	7,277,496	-6.01
TURKEY	19,751,506	14,192,705	-28.14	97,043,758	66,028,342	-31.96
UNITED ARAB EMIRATES	16,888,462	13,341,966	-21.00	119,188,373	103,474,720	-13.18
QATAR	70,396	89,878	27.67	503,307	647,601	28.67
BAHRAIN	55,212	58,317	5.62	465,296	421,907	-9.33
CYPRUS	76,432	73,440	-3.91	537,699	491,470	-8.60
EGYPT	1,000,134	1,204,681	20.45	6,677,847	7,345,585	10.00
LIBYAN ARAB JAMAHIRIYA	309,828	328,981	6.18	1,914,122	2,101,685	9.80
MOROCCO	610,469	456,923	-25.15	3,590,319	2,522,846	-29.73
TUNISIA	57,383	32,614	-43.16	281,958	140,233	-50.26
ALGERIA	245,975	30,005	-87.80	657,019	27,009	-95.89
SUDAN	313,421	290,378	-7.35	1,912,426	1,660,603	-13.17
LESOTHO	1,163,284	413,685	-64.44	3,612,243	1,286,528	-64.38
ETHIOPIA	121,679	39,725	-67.35	573,518	194,446	-66.10
TANZANIA, UNITED REPUBLIC OF	1,841	1,522	-17.33	870	1,968	126.21
MADAGASCAR	5,920	3,047	-48.53	15,920	8,593	-46.02
SOMALIA	28,143	23,215	-17.51	218,104	85,540	-60.78
KENYA	634,336	420,643	-33.69	3,131,319	2,217,327	-29.19
REUNION	1,915	2,690	40.47	9,530	14,700	54.25
MOZAMBIQUE	11,869	11,261	-5.12	104,466	67,682	-35.21
BOTSWANA	11,025	0	-100.00	64,069	0	-100.00
TOGO	95,272	141,297	48.31	429,330	837,201	95.00
GHANA	128,087	91,343	-28.69	772,871	522,423	-32.40
GUINEA	49,087	15,801	-67.81	56,545	31,325	-44.60
ANGOLA	5,897	0	-100.00	37,724	0	-100.00
NIGERIA	121,474	15,148	-87.53	786,022	109,670	-86.05
GABON	7,490	5,654	-24.51	4,875	3,450	-29.23
COTE D'IVOIRE	91,289	92,750	1.60	331,858	284,488	-14.27
SENEGAL	2,899	8,034	177.13	2,700	8,175	202.78
MALI	162,526	0	-100.00	821,830	0	-100.00
BENIN	53,698	47,353	-11.82	488,343	300,013	-38.57
BURKINA FASO	0	60,186	-	0	168,323	-
GAMBIA	14,795	4,078	-72.44	135,156	17,909	-86.75
SEYCHELLES	3,840	45	-98.83	33,783	410	-98.79
UGANDA	57,223	13,545	-76.33	376,428	101,650	-73.00
NIGER	54,405	0	-100.00	223,035	0	-100.00
DJIBOUTI	28,011	33,013	17.86	201,593	142,969	-29.08
SAO TOME AND PRINCIPE	0	1,608	-	0	600	-
SOUTH AFRICA	3,203,263	1,535,261	-52.07	17,683,021	8,714,769	-50.72
ZIMBABWE	325,613	108,520	-66.67	1,227,276	444,910	-63.75
MAURITIUS	584,538	300,139	-48.65	2,739,687	1,780,601	-35.01
AUSTRALIA	1,652,093	1,252,113	-24.21	6,883,746	5,050,938	-26.63
NEW ZEALAND	236,150	249,348	5.59	1,614,735	1,658,048	2.68
MICRONESIA, FEDERATED STATES	5,904	9,775	65.57	56,170	81,074	44.34
GUAM	48	205	327.08	67	389	480.60

TABEL 5. PERKEMBANGAN EKSPOR INDONESIA MENURUT KOMODITI DAN NEGARA TUJUAN

JENIS BARANG	BERAT BERSIH (KG)		PERUB	NILAI FOB (US \$)		PERUB
	JAN-AGT 2008	JAN-AGT 2009	%	JAN-AGT 2008	JAN-AGT 2009	%
	(1)	(2)	(3)	(4)	(5)	(6)
PALAU	1,165	3,295	182.83	2,212	6,775	206.28
NEW CALEDONIA	2,529	192	-92.41	6,394	261	-95.92
VANUATU	3,377	303	-91.03	2,273	633	-72.15
AMERICAN SAMOA	965	6,608	584.77	5,402	51,923	861.18
COOK ISLANDS	0	6	-	0	198	-
FIJI	135,314	121,110	-10.50	811,881	692,094	-14.75
TONGA	0	857	-	0	4,465	-
TOKELAU	0	18,944	-	0	108,231	-
EAST TIMOR	8,188	18,732	128.77	19,168	7,443	-61.17
UNITED STATES	6,853,217	3,733,129	-45.53	51,069,509	26,412,953	-48.28
CANADA	794,574	623,916	-21.48	5,122,756	3,713,114	-27.52
MEXICO	1,918,318	1,246,476	-35.02	10,033,168	6,263,596	-37.57
GUATEMALA	124,204	82,239	-33.79	1,045,250	570,382	-45.43
HONDURAS	180,391	60,527	-66.45	1,200,177	404,323	-66.31
NICARAGUA	505,492	15,918	-96.85	1,898,949	63,404	-96.66
PANAMA	690,874	342,795	-50.38	4,450,919	2,317,563	-47.93
CUBA	26,573	0	-100.00	62,847	0	-100.00
SURINAME	10,984	15,687	42.82	54,784	82,096	49.85
CHILE	101,246	228,086	125.28	728,863	902,905	23.88
VENEZUELA	67,281	159,108	136.48	362,113	784,841	116.74
ARGENTINA	174,550	75,646	-56.66	1,150,770	465,213	-59.57
BRAZIL	1,779,832	1,238,106	-30.44	12,422,015	6,516,144	-47.54
COLOMBIA	361,590	453,287	25.36	2,182,869	2,513,260	15.14
URUGUAY	80,827	107,851	33.43	262,007	250,389	-4.43
PARAGUAY	18,371	5,727	-68.83	113,781	32,190	-71.71
ECUADOR	14,259	90,839	537.06	118,809	575,385	384.29
PERU	628,275	153,570	-75.56	3,809,436	945,546	-75.18
TRINIDAD AND TOBAGO	0	1,218	-	0	12,731	-
JAMAICA	18,963	27,262	43.76	123,761	154,884	25.15
PUERTO RICO	9	50	455.56	171	498	191.23
DOMINICAN REPUBLIC	165,549	104,069	-37.14	967,479	576,913	-40.37
EL SALVADOR	91,431	41,651	-54.45	426,592	206,655	-51.56
COSTA RICA	364	34	-90.66	2,903	103	-96.45
HAITI	0	48,902	-	0	80,146	-
ANTIGUA AND BARBUDA	88	30	-65.91	335	15	-95.52
ARUBA	48	0	-100.00	95	0	-100.00
FRENCH GUIANA	0	1,022	-	0	3,375	-
FRENCH POLYNESIA	4,939	5,872	18.89	40,321	65,669	62.87
MARTINIQUE	78	29	-62.82	737	105	-85.75
NETHERLANDS ANTILLES	10	1,829	18,190.00	331	11,930	3,504.23
SAINT LUCIA	0	10	-	0	62	-
TURKS AND CAICOS ISLANDS	427	0	-100.00	913	0	-100.00
GUADELOUPE	1,696	9	-99.47	3,638	15	-99.59
SAINT KITTS AND NEVIS	354	53	-85.03	2,020	75	-96.29
UNITED KINGDOM	4,320,477	1,481,804	-65.70	18,690,418	7,818,618	-58.17
NETHERLANDS	4,534,557	2,151,146	-52.56	19,699,026	9,478,531	-51.88
FRANCE	657,008	613,021	-6.70	5,557,674	5,114,097	-7.98
GERMANY, FED. REP. OF	3,488,233	1,711,781	-50.93	18,123,060	8,910,446	-50.83
AUSTRIA	7,985	1,632	-79.56	100,992	49,904	-50.59
BELGIUM	2,483,442	3,509,579	41.32	8,562,479	11,889,545	38.86
SWITZERLAND	4,289	3,463	-19.26	57,500	40,761	-29.11
LUXEMBOURG	0	2	-	0	25	-
DENMARK	132,665	132,731	0.05	868,688	970,345	11.70
NORWAY	6,451	192	-97.02	38,352	1,620	-95.78
SWEDEN	57,955	26,189	-54.81	319,496	159,704	-50.01
FINLAND	443,483	210,607	-52.51	2,871,146	1,404,766	-51.07
IRELAND	100	200	100.00	381	1,350	254.33
ITALY	9,224,756	3,698,329	-59.91	32,763,771	13,171,361	-59.80
SPAIN	2,983,803	1,609,101	-46.07	12,627,706	7,579,752	-39.98
PORTUGAL	318,284	247,490	-22.24	1,430,480	719,085	-49.73
GREECE	561,829	299,808	-46.64	3,079,155	1,707,287	-44.55
DEMOCRATIC REPUBLIC OF THE C	0	1,254	-	0	720	-
HUNGARY	222,471	207,376	-6.79	1,546,661	1,260,673	-18.49
POLAND	874,012	554,171	-36.59	5,762,953	3,639,009	-36.86
ROMANIA	68,041	43,784	-35.65	453,072	288,909	-36.23
BULGARIA	33,867	780,683	2,205.14	245,308	3,296,873	1,243.97
YUGOSLAVIA	76	1,025	1,248.68	367	741	101.91
ALBANIA	21	0	-100.00	32	0	-100.00
BELARUS	32,695	4,344	-86.71	271,059	38,015	-85.98
KAZAKHSTAN	245	247	0.82	6,006	5,915	-1.52
KYRGYZSTAN	0	665	-	0	6,227	-
UKRAINE	257,706	91,780	-64.39	2,011,848	685,021	-65.95
UZBEKISTAN	88,558	29,188	-67.04	328,347	105,675	-67.82
LITHUANIA	12,452	61,807	396.36	70,513	360,505	411.26

TABEL 5. PERKEMBANGAN EKSPOR INDONESIA MENURUT KOMODITI DAN NEGARA TUJUAN

JENIS BARANG	BERAT BERSIH (KG)		PERUB	NILAI FOB (US \$)		PERUB
	JAN-AGT 2008	JAN-AGT 2009	%	JAN-AGT 2008	JAN-AGT 2009	%
	(1)	(2)	(3)	(4)	(5)	(6)
LATVIA	246	33	-86.59	4,802	366	-92.38
ESTONIA	10,545	7,692	-27.06	50,605	26,571	-47.49
GEORGIA	0	3,187	-	0	34,736	-
CROATIA	25,289	64,091	153.43	164,468	245,575	49.31
MALTA	8	316	3,850.00	102	1,983	1,844.12
SLOVAKIA	5,500	4,449	-19.11	34,121	36,068	5.71
SLOVENIA	18,741	1,112,130	5,834.21	204,158	4,768,383	2,235.63
CZECH REPUBLIC	72,592	31,924	-56.02	510,776	194,018	-62.02
RUSSIA FEDERATION	199,787	36,046	-81.96	1,228,748	288,592	-76.51
<b>-TEKSTIL LAINNYA</b>	<b>761,195,278</b>	<b>749,663,175</b>	<b>-1.51</b>	<b>1,896,314,300</b>	<b>1,524,228,133</b>	<b>-19.62</b>
JAPAN	57,226,243	41,751,579	-27.04	182,584,045	127,179,381	-30.34
HONG KONG	11,451,667	8,419,689	-26.48	34,572,873	29,181,290	-15.59
KOREA, DEMOCRATIC PEOPLE'S R	939	450,678	47,895.53	528	962,040	182,104.55
KOREA, REPUBLIC OF	61,499,241	70,713,445	14.98	171,726,346	162,787,638	-5.21
TAIWAN	20,327,125	18,919,700	-6.92	47,132,854	36,901,314	-21.71
CHINA	38,247,296	48,084,540	25.72	76,157,830	78,601,898	3.21
MONGOLIA	170	0	-100.00	6	0	-100.00
MACAU	74,273	16,110	-78.31	385,980	234,974	-39.12
PAPUA NEW GUINEA	152,870	86,308	-43.54	367,257	207,804	-43.42
THAILAND	22,211,198	13,837,123	-37.70	59,245,891	29,698,195	-49.87
SINGAPORE	7,481,055	3,980,183	-46.80	23,456,929	13,427,300	-42.76
PHILIPPINES	13,620,937	10,129,353	-25.63	33,270,303	20,128,071	-39.50
MALAYSIA	20,528,824	15,261,968	-25.66	55,622,635	36,245,830	-34.84
MYANMAR (FORM. BURMA)	536,777	70,991	-86.77	1,513,925	419,205	-72.31
CAMBODIA	470,832	450,190	-4.38	2,398,842	2,381,768	-0.71
BRUNEI DARUSSALAM	164,349	132,684	-19.27	534,990	502,955	-5.99
LAO PEOPLE'S DEMOCRATIC REPL	286	207,540	72,466.43	3	789,319	26,310,533.33
NEPAL	298	390	30.87	3,375	2,500	-25.93
VIET NAM	24,318,512	25,151,839	3.43	48,632,090	35,443,766	-27.12
MALDIVES	53,485	76,085	42.25	484,819	257,464	-46.89
INDIA	17,926,352	23,559,604	31.42	49,762,456	48,463,824	-2.61
PAKISTAN	19,371,464	17,225,972	-11.08	41,342,622	28,829,282	-30.27
BANGLADESH	9,879,948	10,610,637	7.40	26,977,114	23,428,637	-13.15
SRI LANKA	6,536,716	7,636,915	16.83	19,080,093	19,486,003	4.54
AFGHANISTAN	11,874	52,709	343.90	11,057	169,499	1,432.96
IRAQ	113	0	-100.00	20	0	-100.00
IRAN (ISLAMIC REPUBLIC OF)	8,288,796	4,371,856	-47.26	19,405,698	7,912,466	-59.23
SAUDI ARABIA	2,386,859	1,714,922	-28.15	10,050,347	7,057,004	-29.78
ISRAEL	4,073,635	9,175,203	125.23	10,005,085	15,841,739	58.34
KUWAIT	77,011	71,921	-6.61	513,132	605,175	17.94
JORDAN	400,998	358,070	-10.71	1,137,255	787,118	-30.79
LEBANON	116,748	205,736	76.22	284,837	421,996	48.15
YEMEN	626,149	785,915	25.52	2,678,771	2,800,855	4.56
OMAN	27,321	18,986	-30.51	68,904	13,752	-80.04
SYRIA ARAB REPUBLIC	2,903,354	5,565,012	91.68	6,785,120	9,224,922	35.96
TURKEY	57,288,700	68,488,131	19.55	134,596,139	115,867,366	-13.91
UNITED ARAB EMIRATES	5,179,218	2,860,522	-44.77	23,648,000	11,411,887	-51.74
QATAR	32,283	40,607	25.78	60,914	66,702	9.50
BAHRAIN	398	4,593	1,054.02	1,487	45,432	2,955.28
CYPRUS	13,539	10,466	-22.70	54,570	56,165	2.92
EGYPT	24,990,429	26,799,389	7.24	48,017,394	42,761,995	-10.94
LIBYAN ARAB JAMAHIRIYA	236	150,154	63,524.58	7,467	256,581	3,336.20
MOROCCO	2,012,852	1,728,323	-14.14	3,649,532	2,848,131	-21.96
TUNISIA	324,989	553,431	70.29	912,496	1,171,591	28.39
ALGERIA	1,443,144	1,395,471	-3.30	3,898,722	3,393,963	-12.95
SUDAN	76,525	30,106	-60.66	140,653	113,656	-19.19
NAMIBIA	1,152	705	-38.80	1,677	734	-56.23
ETHIOPIA	1,915,700	1,100,375	-42.56	5,610,935	2,549,199	-54.57
TANZANIA, UNITED REPUBLIC OF	150,068	50,932	-66.06	295,928	90,170	-69.53
MADAGASCAR	210,127	218,207	3.85	601,047	359,293	-40.22
SOMALIA	0	17,040	-	0	54,178	-
KENYA	1,012,879	1,571,523	55.15	3,052,078	3,330,884	9.13
REUNION	39,632	31,288	-21.05	84,740	84,424	-0.37
MOZAMBIQUE	1,293	21,273	1,545.24	2,672	71,996	2,594.46
BOTSWANA	0	17,800	-	0	46,547	-
TOGO	253,134	156,402	-38.21	647,630	845,663	30.58
GHANA	441,233	401,957	-8.90	1,864,786	1,629,326	-12.63
LIBERIA	120	1,067	789.17	10	6,967	69,570.00
GUINEA	33,242	46,034	38.48	93,779	102,100	8.87
ANGOLA	11,018	11,142	1.13	26,736	23,001	-13.97
CONGO	24,100	129	-99.46	38,390	197	-99.49
CAMEROON	161,276	88,050	-45.40	294,714	118,624	-59.75
NIGERIA	162,391	186,478	14.83	432,670	753,500	74.15

TABEL 5. PERKEMBANGAN EKSPOR INDONESIA MENURUT KOMODITI DAN NEGARA TUJUAN

JENIS BARANG	BERAT BERSIH (KG)		PERUB	NILAI FOB (US \$)		PERUB
	JAN-AGT 2008	JAN-AGT 2009	%	JAN-AGT 2008	JAN-AGT 2009	%
	(1)	(2)	(3)	(4)	(5)	(6)
SIERRA LEONE	36,179	14,601	-59.64	127,108	75,360	-40.71
GABON	22,484	3,650	-83.77	51,583	6,044	-88.28
COTE D'IVOIRE	231,217	169,084	-26.87	684,891	468,522	-31.59
SENEGAL	296,907	209,940	-29.29	632,322	676,757	7.03
MAURITANIA	161,439	208,758	29.31	520,425	660,857	26.98
MALI	100	13,556	13,456.00	1,695	72,161	4,157.29
BENIN	188,492	60,682	-67.81	1,887,906	346,963	-81.62
BURKINA FASO	16,224	32,448	100.00	48,688	95,001	95.12
GAMBIA	27,795	34,548	24.30	77,882	73,019	-6.24
U.S. VIRGIN ISLANDS	1,045	0	-100.00	743	0	-100.00
SEYCHELLES	7,636	6,209	-18.69	21,372	18,942	-11.37
UGANDA	449	55,778	12,322.72	8,438	156,727	1,757.40
NIGER	21,076	26,921	27.73	256,590	201,030	-21.65
CHAD	186	0	-100.00	186	0	-100.00
DJIBOUTI	68,400	219,167	220.42	116,850	185,613	58.85
SAO TOME AND PRINCIPE	12,201	4,927	-59.62	11,540	1,800	-84.40
SWAZILAND	11,859	12,412	4.66	27,558	26,861	-2.53
SOUTH AFRICA	2,839,894	2,963,228	4.34	8,398,584	7,740,395	-7.84
ZIMBABWE	7,566	11,128	47.08	30,292	17,061	-43.68
ZAMBIA	94,531	43,508	-53.97	199,024	77,195	-61.21
MALAWI	143	95	-33.57	258	250	-3.10
MAURITIUS	774,711	924,176	19.29	2,212,093	1,959,720	-11.41
VIRGIN ISLANDS (BRITISH)	961	1,435	49.32	4,222	5,726	35.62
AUSTRALIA	11,411,059	10,972,215	-3.85	27,199,789	21,661,684	-20.36
NEW ZEALAND	2,051,410	1,766,885	-13.87	5,671,659	3,779,423	-33.36
MICRONESIA, FEDERATED STATES	2,982	5,325	78.57	5,464	22,600	313.62
GUAM	7,612	5,260	-30.90	19,527	18,381	-5.87
PALAU	1,084	0	-100.00	4,263	0	-100.00
NEW CALEDONIA	50,424	23,777	-52.85	237,983	120,260	-49.47
SAINT VINCENT AND THE GRENAD	1,028	1,627	58.27	1,654	2,348	41.96
VANUATU	31,868	33,018	3.61	30,189	107,359	255.62
WALLIS AND FUTUNA ISLANDS	3,568	6,098	70.91	5,465	12,001	119.60
AMERICAN SAMOA	0	400	-	0	2,495	-
COOK ISLANDS	3,615	6,462	78.76	50,399	43,942	-12.81
FIJI	45,703	43,115	-5.66	194,227	247,316	27.33
KIRIBATI	0	1,113	-	0	2,099	-
SAMOA	2,538	1,598	-37.04	7,875	6,796	-13.70
SOLOMON ISLANDS	1,480	6,026	307.16	4,130	6,014	45.62
TONGA	3,529	743	-78.95	4,122	7,094	72.10
TUVALU	189	792	319.05	487	1,698	248.67
EAST TIMOR	192,009	275,015	43.23	371,487	229,625	-38.19
UNITED STATES	61,990,241	53,468,529	-13.75	143,474,996	100,319,871	-30.08
CANADA	4,771,675	4,403,437	-7.72	11,331,995	8,926,264	-21.23
MEXICO	9,297,281	12,542,045	34.90	21,747,456	23,646,446	8.73
GUATEMALA	740,593	935,481	26.32	1,604,494	2,488,952	55.12
HONDURAS	818,306	204,177	-75.05	1,586,175	398,384	-74.88
NICARAGUA	787	59	-92.50	1,500	121	-91.93
PANAMA	690	36,335	5,165.94	6,364	192,936	2,931.68
CUBA	102,208	0	-100.00	194,922	0	-100.00
SURINAME	146,635	190,709	30.06	337,960	271,471	-19.67
CHILE	2,482,726	1,939,027	-21.90	6,699,676	4,364,004	-34.86
VENEZUELA	2,667,101	2,225,162	-16.57	6,482,686	5,048,070	-22.13
ARGENTINA	13,023,946	14,289,602	9.72	33,304,573	31,128,324	-6.53
BRAZIL	76,753,762	89,419,544	16.50	167,353,649	168,564,853	0.72
COLOMBIA	3,564,788	6,907,063	93.76	7,467,300	12,165,974	62.92
BOLIVIA	0	12,000	-	0	1	-
URUGUAY	330,558	351,831	6.44	987,703	979,923	-0.79
PARAGUAY	32,135	31,885	-0.78	96,652	79,119	-18.14
ECUADOR	1,182,773	325,834	-72.45	3,145,143	527,024	-83.24
PERU	996,585	1,235,235	23.95	2,870,689	2,572,561	-10.39
GUYANA	9,115	55,328	507.00	17,793	96,344	441.47
TRINIDAD AND TOBAGO	19,074	4,919	-74.21	49,254	9,766	-80.17
BAHAMAS	1,590	7,337	361.45	4,873	37,651	672.65
JAMAICA	136,826	111,393	-18.59	260,376	222,332	-14.61
PUERTO RICO	5,402	4,633	-14.24	14,216	19,930	40.19
BELIZE	1,622	1,190	-26.63	6,610	1,563	-76.35
DOMINICAN REPUBLIC	182,566	196,005	7.36	631,462	450,017	-28.73
EL SALVADOR	325,524	343,708	5.59	802,445	686,496	-14.45
COSTA RICA	62,525	48,505	-22.42	391,132	193,683	-50.48
HAITI	0	87,861	-	0	155,082	-
BARBADOS	941	361	-61.64	2,762	297	-89.25
ANTIGUA AND BARBUDA	1,266	1,182	-6.64	4,483	3,519	-21.50
ANGUILLA	0	1,071	-	0	4,604	-
ARUBA	371	406	9.43	2,900	933	-67.83

TABEL 5. PERKEMBANGAN EKSPOR INDONESIA MENURUT KOMODITI DAN NEGARA TUJUAN

JENIS BARANG	BERAT BERSIH (KG)		PERUB	NILAI FOB (US \$)		PERUB
	JAN-AGT 2008	JAN-AGT 2009	%	JAN-AGT 2008	JAN-AGT 2009	%
	(1)	(2)	(3)	(4)	(5)	(6)
BERMUDA	404	745	84.41	2,286	2,634	15.22
CAYMAN ISLANDS	1,766	0	-100.00	523	0	-100.00
DOMINICA	387	0	-100.00	1,215	0	-100.00
FRENCH GUIANA	17,853	58,166	225.81	53,513	79,651	48.84
FRENCH POLYNESIA	128,407	86,682	-32.49	336,249	248,379	-26.13
GRENADA	95	0	-100.00	467	0	-100.00
MARTINIQUE	11,133	15,570	39.85	54,108	40,782	-24.63
NETHERLANDS ANTILLES	17,178	25,051	45.83	58,586	52,547	-10.31
NORFOLK ISLANDS	0	256	-	0	471	-
SAINT LUCIA	2,882	0	-100.00	12,092	0	-100.00
TURKS AND CAICOS ISLANDS	349	144	-58.74	610	37	-93.93
GUADELOUPE	12,293	19,056	55.02	52,417	61,036	16.44
SAINT KITTS AND NEVIS	7,417	227	-96.94	9,923	4,302	-56.65
UNITED KINGDOM	9,866,829	9,256,216	-6.19	21,825,102	16,293,325	-25.35
NETHERLANDS	4,100,250	2,703,059	-34.08	10,427,041	6,955,044	-33.30
FRANCE	1,139,085	1,495,799	31.32	5,492,123	3,687,768	-32.85
GERMANY, FED. REP. OF	20,445,968	15,441,201	-24.48	49,422,358	35,256,682	-28.66
AUSTRIA	34,110	31,097	-8.83	88,730	196,657	121.64
BELGIUM	19,566,528	16,941,179	-13.42	42,618,626	25,471,173	-40.23
SWITZERLAND	113,036	36,404	-67.79	352,978	87,890	-75.10
LUXEMBOURG	0	1	-	0	2	-
DENMARK	376,143	358,453	-4.70	1,708,482	1,227,571	-28.15
NORWAY	166,576	222,380	33.50	1,207,554	1,729,868	43.25
SWEDEN	1,517,920	868,760	-42.77	5,847,358	3,882,694	-33.60
FINLAND	1,353,309	1,523,026	12.54	3,530,469	3,215,411	-8.92
IRELAND	215,957	206,417	-4.42	506,508	231,082	-54.38
ITALY	27,395,618	21,735,223	-20.66	61,388,067	38,998,896	-36.47
SPAIN	12,740,199	11,596,104	-8.98	30,185,833	22,245,158	-26.31
PORTUGAL	4,375,218	5,448,628	24.53	12,451,063	12,504,103	0.43
ICELAND	6,301	0	-100.00	45,771	0	-100.00
GREECE	2,717,755	2,430,469	-10.57	7,284,035	5,881,881	-19.25
DEMOCRATIC REPUBLIC OF THE C	65,992	74,947	13.57	153,156	184,484	20.45
HUNGARY	1,509,793	1,185,174	-21.50	3,061,766	1,767,504	-42.27
POLAND	2,786,830	1,975,711	-29.11	6,411,854	3,627,761	-43.42
ROMANIA	449,812	492,427	9.47	1,352,207	1,797,950	32.96
BULGARIA	261,568	146,463	-44.01	516,800	193,746	-62.51
YUGOSLAVIA	6,164	892	-85.53	38,428	3,908	-89.83
ALBANIA	10,691	247	-97.69	13,072	430	-96.71
AZERBAIJAN	4,192	0	-100.00	16,179	0	-100.00
KAZAKHSTAN	300	319	6.33	600	354	-41.00
KYRGYZSTAN	209,858	140,270	-33.16	690,767	438,782	-36.48
MOLDOVA, REPUBLIC OF	494	0	-100.00	180	0	-100.00
UKRAINE	305,853	111,075	-63.68	793,323	194,488	-75.48
UZBEKISTAN	2,130	32,292	1,416.06	290	91,169	31,337.59
LITHUANIA	1,471,373	169,053	-88.51	2,945,491	302,078	-89.74
LATVIA	185,729	184,312	-0.76	376,573	508,259	34.97
ESTONIA	103,107	35,991	-65.09	296,920	95,363	-67.88
GEORGIA	0	3,129	-	0	8,272	-
CROATIA	9,139	36,356	297.81	40,152	83,424	107.77
MALTA	9,275	2,668	-71.23	28,038	11,594	-58.65
SLOVAKIA	2,191	1,449	-33.87	26,100	7,598	-70.89
SLOVENIA	446,866	348,418	-22.03	1,046,871	881,492	-15.80
CZECH REPUBLIC	234,997	251,269	6.92	550,411	480,837	-12.64
SOUTH GEORGIA AND THE SOUTH	812	0	-100.00	697	0	-100.00
REP. OF MACEDONIA	0	130	-	0	58	-
RUSSIA FEDERATION	1,732,548	1,347,248	-22.24	8,749,931	3,584,628	-59.03
<b>-BARANG DARI KARET</b>	<b>307,792,404</b>	<b>322,622,899</b>	<b>4.82</b>	<b>1,013,924,285</b>	<b>1,031,892,788</b>	<b>1.77</b>
JAPAN	48,230,991	42,615,678	-11.64	171,157,080	182,576,629	6.67
HONG KONG	2,187,806	2,497,260	14.14	11,349,153	11,634,874	2.52
KOREA, DEMOCRATIC PEOPLE'S R	0	10,780	-	0	54,978	-
KOREA, REPUBLIC OF	3,433,659	3,053,302	-11.08	5,592,129	5,727,071	2.41
TAIWAN	3,658,040	2,675,142	-26.87	12,584,169	8,325,523	-33.84
CHINA	4,931,741	47,466,345	862.47	19,156,256	78,008,691	307.22
MONGOLIA	7,425	0	-100.00	22,275	0	-100.00
PAPUA NEW GUINEA	1,308,794	1,057,453	-19.20	4,022,063	4,049,508	0.68
THAILAND	6,380,481	3,775,788	-40.82	23,542,642	14,071,292	-40.23
SINGAPORE	4,215,841	3,400,108	-19.35	39,235,790	30,185,209	-23.07
PHILIPPINES	8,035,268	9,748,252	21.32	15,020,699	23,607,820	57.17
MALAYSIA	13,929,231	13,735,473	-1.39	34,696,976	35,102,581	1.17
MYANMAR (FORM. BURMA)	426,188	390,635	-8.34	1,237,451	1,257,869	1.65
CAMBODIA	428,600	200,503	-53.22	1,345,816	703,076	-47.76
BRUNEI DARUSSALAM	289,488	282,007	-2.58	733,374	886,419	20.87
LAO PEOPLE'S DEMOCRATIC REPL	14,697	39,666	169.89	45,374	138,538	205.32

TABEL 5. PERKEMBANGAN EKSPOR INDONESIA MENURUT KOMODITI DAN NEGARA TUJUAN

JENIS BARANG	BERAT BERSIH (KG)		PERUB	NILAI FOB (US \$)		PERUB
	JAN-AGT 2008	JAN-AGT 2009	%	JAN-AGT 2008	JAN-AGT 2009	%
	(1)	(2)	(3)	(4)	(5)	(6)
NEPAL	5,434	0	-100.00	10,240	0	-100.00
VIET NAM	3,956,286	2,575,281	-34.91	12,666,499	7,426,472	-41.37
MALDIVES	3,584	26,965	652.37	4,797	55,233	1,051.41
INDIA	908,705	951,713	4.73	2,548,566	2,732,519	7.22
PAKISTAN	2,139,954	1,952,263	-8.77	5,405,084	4,335,756	-19.78
BANGLADESH	1,411,983	1,485,667	5.22	3,112,415	3,267,009	4.97
SRI LANKA	1,204,227	1,121,356	-6.88	3,104,774	3,010,468	-3.04
AFGHANISTAN	0	85,767	-	0	226,933	-
IRAQ	14,755	246,065	1,567.67	49,692	783,184	1,476.08
IRAN (ISLAMIC REPUBLIC OF)	1,603,409	1,853,844	15.62	4,855,431	5,508,685	13.45
SAUDI ARABIA	12,529,194	11,975,441	-4.42	36,334,837	37,371,598	2.85
ISRAEL	888,269	1,060,065	19.34	2,401,591	2,891,124	20.38
KUWAIT	250,996	212,102	-15.50	827,280	623,714	-24.61
JORDAN	1,128,179	698,892	-38.05	2,793,521	1,865,929	-33.21
LEBANON	883,440	1,541,518	74.49	2,700,645	5,089,951	88.47
YEMEN	1,965,348	2,593,222	31.95	5,958,802	8,054,187	35.16
OMAN	845,426	416,164	-50.77	2,511,635	1,272,877	-49.32
SYRIA ARAB REPUBLIC	1,001,842	1,442,745	44.01	2,606,976	3,402,311	30.51
TURKEY	3,666,299	3,013,212	-17.81	10,583,624	8,933,200	-15.59
UNITED ARAB EMIRATES	16,042,743	13,452,862	-16.14	49,190,397	40,028,897	-18.62
QATAR	297,800	360,140	20.93	961,695	1,230,640	27.97
BAHRAIN	172,360	81,724	-52.59	558,367	268,987	-51.83
CYPRUS	99,547	88,303	-11.30	306,317	330,203	7.80
EGYPT	7,135,053	3,953,110	-44.60	19,316,937	11,314,195	-41.43
LIBYAN ARAB JAMAHIRIYA	1,397,917	1,579,548	12.99	4,156,660	5,034,526	21.12
MOROCCO	335,457	340,075	1.38	1,032,171	1,011,189	-2.03
TUNISIA	115,642	162,922	40.88	249,795	301,758	20.80
ALGERIA	255,574	497,461	94.64	828,119	1,437,144	73.54
SUDAN	526,341	211,301	-59.85	1,734,096	668,095	-61.47
NAMIBIA	0	9,500	-	0	35,700	-
ETHIOPIA	0	7,410	-	0	16,900	-
TANZANIA, UNITED REPUBLIC OF	33	0	-100.00	9	0	-100.00
MADAGASCAR	454	3,895	757.93	250	3,610	1,344.00
KENYA	85,286	154,831	81.54	216,194	381,797	76.60
REUNION	10,453	31,289	199.33	38,939	126,735	225.47
BOTSWANA	0	7,957	-	0	24,863	-
EQUATORIAL GUINEA	0	370	-	0	965	-
TOGO	0	4,937	-	0	15,112	-
GHANA	249,985	262,151	4.87	565,154	658,610	16.54
LIBERIA	0	5,264	-	0	13,177	-
ANGOLA	49,315	0	-100.00	182,956	0	-100.00
CAMEROON	5,195	6,150	18.38	17,793	19,396	9.01
NIGERIA	1,513,028	1,020,737	-32.54	4,572,636	3,194,934	-30.13
GABON	1	0	-100.00	14	0	-100.00
COTE D'IVOIRE	62,175	55,403	-10.89	203,461	154,475	-24.08
SENEGAL	35,477	40,801	15.01	127,417	130,523	2.44
MALI	0	12	-	0	64	-
BENIN	19,015	8,542	-55.08	61,899	21,216	-65.72
SEYCHELLES	644	418	-35.09	1,210	1,166	-3.64
UGANDA	106,949	45,632	-57.33	254,260	67,586	-73.42
CHAD	0	9	-	0	40	-
DJIBOUTI	100,719	10,883	-89.19	316,428	28,590	-90.96
SAO TOME AND PRINCIPE	0	605	-	0	220	-
SOUTH AFRICA	2,793,966	2,176,973	-22.08	8,130,513	6,236,898	-23.29
ZIMBABWE	124,026	8,168	-93.41	350,230	29,410	-91.60
MALAWI	0	25,838	-	0	66,192	-
COMOROS	320	0	-100.00	1,254	0	-100.00
MAURITIUS	304,037	283,443	-6.77	923,165	825,217	-10.61
AUSTRALIA	6,834,052	8,861,645	29.67	22,462,824	27,971,250	24.52
NEW ZEALAND	1,801,364	1,738,277	-3.50	5,714,730	5,831,615	2.05
NEW CALEDONIA	15,514	16,948	9.24	52,645	56,251	6.85
VANUATU	28,464	4,565	-83.96	93,392	17,036	-81.76
COOK ISLANDS	0	77	-	0	887	-
FIJI	132,618	104,543	-21.17	408,704	360,514	-11.79
SAMOA	33,766	4,765	-85.89	137,206	14,744	-89.25
SOLOMON ISLANDS	0	20,420	-	0	74,432	-
EAST TIMOR	388,403	433,585	11.63	645,038	731,055	13.34
UNITED STATES	66,220,793	56,804,396	-14.22	219,510,622	208,242,709	-5.13
CANADA	3,133,197	4,285,299	36.77	9,680,227	14,524,802	50.05
MEXICO	1,227,462	1,317,873	7.37	3,151,626	3,237,809	2.73
GUATEMALA	284,842	81,439	-71.41	858,319	239,014	-72.15
HONDURAS	167,287	85,857	-48.68	438,921	276,304	-37.05
PANAMA	180,335	309,738	71.76	566,752	951,749	67.93
SURINAME	35,471	46,479	31.03	106,264	125,338	17.95

TABEL 5. PERKEMBANGAN EKSPOR INDONESIA MENURUT KOMODITI DAN NEGARA TUJUAN

JENIS BARANG	BERAT BERSIH (KG)		PERUB	NILAI FOB (US \$)		PERUB
	JAN-AGT 2008	JAN-AGT 2009	%	JAN-AGT 2008	JAN-AGT 2009	%
	(1)	(2)	(3)	(4)	(5)	(6)
CHILE	117,666	92,687	-21.23	285,345	241,501	-15.37
VENEZUELA	249,171	134,998	-45.82	935,261	570,136	-39.04
ARGENTINA	971,443	753,789	-22.41	2,625,681	1,613,602	-38.55
BRAZIL	710,468	1,020,128	43.59	2,361,225	3,084,797	30.64
COLOMBIA	1,200,455	1,554,356	29.48	3,158,881	3,407,950	7.88
BOLIVIA	45,765	49,953	9.15	152,880	182,473	19.36
URUGUAY	43,237	32,782	-24.18	145,080	110,128	-24.09
PARAGUAY	104,997	11,190	-89.34	316,952	40,705	-87.16
ECUADOR	81,214	154,195	89.86	276,066	413,914	49.93
PERU	784,463	435,374	-44.50	1,457,341	1,024,980	-29.67
GUYANA	12,009	0	-100.00	28,552	0	-100.00
TRINIDAD AND TOBAGO	56,848	69,498	22.25	205,851	204,992	-0.42
JAMAICA	288,402	154,210	-46.53	842,716	484,979	-42.45
PUERTO RICO	122,476	540,979	341.70	482,141	1,595,812	230.98
DOMINICAN REPUBLIC	241,368	210,239	-12.90	538,368	536,445	-0.36
EL SALVADOR	22,171	168,714	660.97	64,988	402,659	519.59
COSTA RICA	337,586	253,021	-25.05	1,003,169	694,260	-30.79
HAITI	0	18,722	-	0	58,571	-
BARBADOS	20,018	23,401	16.90	67,063	74,147	10.56
ARUBA	12,752	0	-100.00	33,601	0	-100.00
DOMINICA	96,555	20,484	-78.79	259,514	57,338	-77.91
FRENCH POLYNESIA	32,514	1,134	-96.51	119,584	1,440	-98.80
NETHERLANDS ANTILLES	20,402	164	-99.20	37,799	265	-99.30
GUADELOUPE	95	8	-91.58	245	7	-97.14
UNITED KINGDOM	11,063,214	11,273,805	1.90	35,025,995	33,284,719	-4.97
NETHERLANDS	6,796,415	6,686,044	-1.62	20,292,239	20,157,742	-0.66
FRANCE	2,952,689	2,939,029	-0.46	9,432,015	8,962,172	-4.98
GERMANY, FED. REP. OF	11,374,374	10,557,106	-7.19	51,002,981	53,696,214	5.28
AUSTRIA	40,576	34,583	-14.77	220,560	186,135	-15.61
BELGIUM	6,250,559	7,640,537	22.24	20,209,570	23,576,040	16.66
SWITZERLAND	97,391	157,947	62.18	339,790	802,550	136.19
LUXEMBOURG	1,877	2,350	25.20	5,228	8,845	69.19
DENMARK	1,286,745	572,063	-55.54	3,413,763	1,521,647	-55.43
NORWAY	446,304	28,645	-93.58	1,316,017	127,528	-90.31
SWEDEN	674,620	587,326	-12.94	2,272,486	2,317,545	1.98
FINLAND	1,128,487	497,217	-55.94	3,333,253	2,228,624	-33.14
IRELAND	744,177	642,921	-13.61	2,101,577	1,927,437	-8.29
ITALY	8,031,489	7,717,364	-3.91	27,071,596	23,627,656	-12.72
SPAIN	1,927,918	1,859,259	-3.56	6,975,555	6,157,344	-11.73
PORTUGAL	607,482	602,421	-0.83	2,342,157	2,237,671	-4.46
ICELAND	0	10,692	-	0	39,051	-
GREECE	906,897	650,737	-28.25	3,263,402	2,238,713	-31.40
DEMOCRATIC REPUBLIC OF THE C	13,995	0	-100.00	12,482	0	-100.00
HUNGARY	158,111	11,548	-92.70	673,374	34,035	-94.95
POLAND	938,461	350,077	-62.70	3,772,326	1,308,546	-65.31
ROMANIA	181,413	34,403	-81.04	680,868	136,215	-79.99
BULGARIA	12,122	22,629	86.68	38,114	82,072	115.33
ALBANIA	0	12,183	-	0	39,276	-
ARMENIA	84,332	0	-100.00	281,646	0	-100.00
AZERBAIJAN	21,330	14,776	-30.73	28,680	59,656	108.01
KAZAKHSTAN	9,481	0	-100.00	26,901	0	-100.00
MOLDOVA, REPUBLIC OF	11,023	0	-100.00	34,984	0	-100.00
TURKMENISTAN	23,018	0	-100.00	69,215	0	-100.00
UKRAINE	429,917	98,013	-77.20	1,544,185	259,203	-83.21
LITHUANIA	253,932	110,608	-56.44	864,735	377,232	-56.38
LATVIA	430,450	98,451	-77.13	1,255,965	286,812	-77.16
ESTONIA	187,634	31,645	-83.13	703,821	121,667	-82.71
GEORGIA	253,701	47,260	-81.37	865,935	174,349	-79.87
CROATIA	101,827	61,111	-39.99	384,273	216,121	-43.76
MALTA	35,116	11,316	-67.78	79,473	30,091	-62.14
SLOVAKIA	113	2,421	2,042.48	3,264	35,191	978.16
SLOVENIA	200,587	163,293	-18.59	591,458	567,870	-3.99
CZECH REPUBLIC	99,906	104,083	4.18	607,390	491,781	-19.03
RUSSIA FEDERATION	233,986	73,766	-68.47	1,045,447	258,170	-75.31
<b>-SHEET</b>	<b>121,632,142</b>	<b>59,378,308</b>	<b>-51.18</b>	<b>322,983,653</b>	<b>91,280,647</b>	<b>-71.74</b>
JAPAN	26,644,289	3,810,447	-85.70	69,547,782	5,451,037	-92.16
HONG KONG	128,338	446,538	247.94	407,163	628,184	54.28
KOREA, REPUBLIC OF	2,486,177	580,106	-76.67	6,543,340	928,378	-85.81
TAIWAN	1,543,240	5,262,116	240.98	4,221,570	8,112,027	92.16
CHINA	11,167,243	16,063,094	43.84	29,222,647	23,343,455	-20.12
SINGAPORE	9,501,187	4,031,500	-57.57	25,438,661	6,219,195	-75.55
PHILIPPINES	2,301,467	20,160	-99.12	6,290,193	32,760	-99.48
MALAYSIA	1,027,760	465,891	-54.67	3,004,863	778,474	-74.09

TABEL 5. PERKEMBANGAN EKSPOR INDONESIA MENURUT KOMODITI DAN NEGARA TUJUAN

JENIS BARANG	BERAT BERSIH (KG)		PERUB	NILAI FOB (US \$)		PERUB
	JAN-AGT 2008	JAN-AGT 2009	%	JAN-AGT 2008	JAN-AGT 2009	%
(1)	(2)	(3)	(4)	(5)	(6)	(7)
VIET NAM	941,022	1,676,284	78.13	2,614,776	2,004,572	-23.34
INDIA	1,927,843	6,601,091	242.41	5,045,171	10,206,892	102.31
PAKISTAN	13,440	100,800	650.00	38,371	133,359	247.55
SRI LANKA	0	794,262	-	0	1,277,690	-
IRAN (ISLAMIC REPUBLIC OF)	56,771	0	-100.00	167,814	0	-100.00
ISRAEL	20,160	0	-100.00	62,093	0	-100.00
TURKEY	1,478,857	470,890	-68.16	4,113,582	762,420	-81.47
UNITED ARAB EMIRATES	38,466	93,384	142.77	111,095	146,617	31.97
EGYPT	1,108,800	0	-100.00	2,908,372	0	-100.00
ALGERIA	68,040	40,320	-40.74	178,945	47,174	-73.64
KENYA	0	36,612	-	0	56,749	-
SOUTH AFRICA	3,264,000	96,000	-97.06	8,347,623	146,736	-98.24
AUSTRALIA	383,215	40,320	-89.48	963,097	108,233	-88.76
UNITED STATES	12,718,617	7,571,093	-40.47	34,351,963	12,773,495	-62.82
CANADA	4,452,838	1,649,393	-62.96	12,005,008	2,743,580	-77.15
MEXICO	1,512,000	20,160	-98.67	4,065,164	59,875	-98.53
CHILE	301,440	161,280	-46.50	818,563	251,193	-69.31
VENEZUELA	866,880	0	-100.00	2,212,257	0	-100.00
ARGENTINA	519,263	132,438	-74.50	1,414,050	190,718	-86.51
BRAZIL	4,236,107	368,658	-91.30	11,188,622	581,713	-94.80
COLOMBIA	759,360	2,400	-99.68	2,015,110	3,480	-99.83
PERU	60,660	0	-100.00	159,521	0	-100.00
COSTA RICA	60,480	0	-100.00	142,733	0	-100.00
UNITED KINGDOM	1,955,521	40,320	-97.94	5,219,765	64,310	-98.77
NETHERLANDS	4,365,120	1,284,464	-70.57	11,594,799	2,087,729	-81.99
FRANCE	928,860	1,866,593	100.96	2,467,862	2,942,764	19.24
GERMANY, FED. REP. OF	3,596,002	748,480	-79.19	9,535,701	1,305,009	-86.31
AUSTRIA	0	2	-	0	37	-
BELGIUM	6,824,635	461,758	-93.23	17,973,945	724,824	-95.97
LUXEMBOURG	95,999	0	-100.00	284,136	0	-100.00
NORWAY	0	19,200	-	0	28,128	-
ITALY	817,740	567,175	-30.64	2,130,270	896,459	-57.92
SPAIN	4,923,716	1,362,784	-72.32	13,215,291	2,067,616	-84.35
GREECE	0	58,626	-	0	79,126	-
POLAND	3,615,494	384,245	-89.37	9,683,238	587,554	-93.93
ROMANIA	887,040	0	-100.00	2,342,491	0	-100.00
BULGARIA	136,080	0	-100.00	361,973	0	-100.00
BELARUS	219,671	73,224	-66.67	669,875	102,422	-84.71
UKRAINE	1,270,527	40,320	-96.83	3,435,100	122,170	-96.44
LITHUANIA	201,366	350,566	74.09	543,962	553,694	1.79
ESTONIA	0	75,012	-	0	167,235	-
SLOVENIA	611,933	76,800	-87.45	1,652,805	126,912	-92.32
CZECH REPUBLIC	58	0	-100.00	43	0	-100.00
RUSSIA FEDERATION	1,594,420	1,433,502	-10.09	4,272,248	2,436,652	-42.97
<b>-CRUMB RUBBER</b>	<b>1,487,525,633</b>	<b>1,242,826,155</b>	<b>-16.45</b>	<b>3,995,872,780</b>	<b>1,770,225,164</b>	<b>-55.70</b>
JAPAN	242,660,449	163,903,707	-32.46	660,159,041	232,183,115	-64.83
HONG KONG	285,810	564,479	97.50	758,564	731,532	-3.56
KOREA, DEMOCRATIC PEOPLE'S R	0	294,840	-	0	372,825	-
KOREA, REPUBLIC OF	72,419,057	68,133,893	-5.92	197,762,374	96,891,790	-51.01
TAIWAN	12,973,750	9,741,541	-24.91	34,842,339	13,813,774	-60.35
CHINA	226,209,005	349,421,552	54.47	618,814,621	488,968,034	-20.98
SINGAPORE	100,382,176	62,154,929	-38.08	257,507,783	87,648,769	-65.96
PHILIPPINES	2,016,000	2,963,520	47.00	5,706,166	4,185,074	-26.66
MALAYSIA	1,552,320	23,415,268	1,408.40	4,046,942	33,685,861	732.38
VIET NAM	3,134,876	12,422,886	296.28	8,550,943	16,601,823	94.15
INDIA	16,772,716	64,834,273	286.55	45,632,137	93,636,080	105.20
PAKISTAN	1,834,556	4,152,954	126.37	4,903,912	5,704,710	16.33
SRI LANKA	161,279	1,028,160	537.50	447,732	1,607,852	259.11
IRAN (ISLAMIC REPUBLIC OF)	5,725,429	5,987,506	4.58	14,787,242	8,808,005	-40.44
ISRAEL	161,280	907,200	462.50	487,356	1,327,969	172.48
TURKEY	26,336,787	19,653,468	-25.38	69,883,696	28,930,620	-58.60
UNITED ARAB EMIRATES	443,520	443,520	0.00	1,171,293	545,594	-53.42
EGYPT	2,661,120	3,810,240	43.18	7,940,174	5,467,357	-31.14
ALGERIA	315,000	22,680	-92.80	922,604	31,864	-96.55
ETHIOPIA	181,440	0	-100.00	424,336	0	-100.00
KENYA	846,718	967,680	14.29	2,170,261	1,354,881	-37.57
DJIBOUTI	866,879	0	-100.00	2,320,687	0	-100.00
SOUTH AFRICA	16,569,591	16,601,042	0.19	44,840,976	24,102,663	-46.25
AUSTRALIA	10,241,265	5,725,439	-44.09	27,138,762	7,969,053	-70.64
NEW ZEALAND	1,209,599	161,280	-86.67	3,280,232	224,397	-93.16
EAST TIMOR	0	189,000	-	0	239,558	-
UNITED STATES	421,671,427	219,466,070	-47.95	1,116,385,100	317,698,926	-71.54
CANADA	33,630,740	27,349,199	-18.68	89,814,977	39,887,961	-55.59

TABEL 5. PERKEMBANGAN EKSPOR INDONESIA MENURUT KOMODITI DAN NEGARA TUJUAN

JENIS BARANG	BERAT BERSIH (KG)		PERUB	NILAI FOB (US \$)		PERUB
	JAN-AGT 2008	JAN-AGT 2009	%	JAN-AGT 2008	JAN-AGT 2009	%
	(1)	(2)	(3)	(4)	(5)	(6)
MEXICO	13,921,600	5,307,680	-61.87	37,490,574	7,665,635	-79.55
PANAMA	0	100,800	-	0	138,096	-
CUBA	80,640	0	-100.00	231,427	0	-100.00
CHILE	1,733,755	0	-100.00	4,537,341	0	-100.00
VENEZUELA	5,365,080	3,409,888	-36.44	14,714,639	4,512,786	-69.33
ARGENTINA	12,752,038	14,557,197	14.16	33,803,827	20,994,449	-37.89
BRAZIL	44,061,626	22,424,493	-49.11	120,695,276	32,727,229	-72.88
COLOMBIA	8,693,997	3,908,517	-55.04	23,406,398	5,784,875	-75.29
ECUADOR	3,810,240	3,648,960	-4.23	10,201,156	5,214,288	-48.89
EL SALVADOR	0	308,700	-	0	479,210	-
COSTA RICA	725,759	685,440	-5.56	1,743,476	947,592	-45.65
NORFOLK ISLANDS	0	20,160	-	0	24,696	-
UNITED KINGDOM	9,732,236	7,828,797	-19.56	26,621,934	11,530,243	-56.69
NETHERLANDS	17,118,177	21,274,443	24.28	46,576,034	30,787,480	-33.90
FRANCE	34,618,459	14,446,022	-58.27	92,329,037	21,049,300	-77.20
GERMANY, FED. REP. OF	39,259,935	19,339,313	-50.74	108,363,182	27,841,719	-74.31
AUSTRIA	181,440	0	-100.00	375,780	0	-100.00
BELGIUM	14,398,599	6,995,516	-51.42	38,975,360	9,293,731	-76.15
LUXEMBOURG	1,368,960	2,681,280	95.86	3,734,185	3,728,745	-0.15
NORWAY	134,400	0	-100.00	368,544	0	-100.00
SWEDEN	242,120	463,680	91.51	716,777	761,253	6.20
FINLAND	60,480	705,600	1,066.67	147,837	1,081,390	631.47
IRELAND	371,700	90,720	-75.59	996,352	131,251	-86.83
ITALY	13,772,217	5,833,380	-57.64	37,581,117	8,783,922	-76.63
SPAIN	22,890,765	14,317,368	-37.45	61,744,936	20,838,273	-66.25
GREECE	771,120	40,320	-94.77	1,952,499	63,118	-96.77
HUNGARY	1,544,758	3,349,080	116.80	3,936,086	4,529,034	15.06
POLAND	16,384,727	7,164,358	-56.27	43,688,878	10,572,141	-75.80
ROMANIA	9,156,836	6,512,939	-28.87	24,291,018	9,788,419	-59.70
BULGARIA	294,840	1,769,040	500.00	934,360	2,483,619	165.81
YUGOSLAVIA	186,480	0	-100.00	510,923	0	-100.00
UKRAINE	2,406,222	0	-100.00	6,072,852	0	-100.00
LITHUANIA	1,935,360	7,076,158	265.62	5,743,409	9,746,755	69.70
SLOVENIA	7,534,798	3,850,560	-48.90	20,681,319	5,503,987	-73.39
CZECH REPUBLIC	120,960	0	-100.00	309,533	0	-100.00
RUSSIA FEDERATION	632,520	399,420	-36.85	1,696,464	601,841	-64.52
<b>-CREPE</b>	<b>19,165,693</b>	<b>20,001,556</b>	<b>4.36</b>	<b>50,769,736</b>	<b>30,049,255</b>	<b>-40.81</b>
JAPAN	948,238	346,560	-63.45	2,678,429	508,831	-81.00
KOREA, REPUBLIC OF	98,280	35,280	-64.10	272,848	47,217	-82.69
TAIWAN	100,800	141,120	40.00	300,788	202,205	-32.77
CHINA	1,897,039	1,831,676	-3.45	4,704,398	2,574,622	-45.27
SINGAPORE	303,668	191,531	-36.93	782,737	283,330	-63.80
PHILIPPINES	0	40,320	-	0	55,648	-
MALAYSIA	625,996	885,020	41.38	1,690,985	1,232,133	-27.14
VIET NAM	559,679	2,167,679	287.31	1,405,202	3,090,868	119.96
INDIA	665,280	282,239	-57.58	1,666,364	422,537	-74.64
PAKISTAN	0	100,800	-	0	117,428	-
SRI LANKA	40,320	0	-100.00	118,488	0	-100.00
ISRAEL	262,080	0	-100.00	689,673	0	-100.00
TURKEY	141,120	221,759	57.14	408,946	294,160	-28.07
UNITED ARAB EMIRATES	0	40,320	-	0	64,649	-
MOROCCO	20,160	0	-100.00	56,851	0	-100.00
SOUTH AFRICA	100,800	20,160	-80.00	280,828	27,000	-90.39
MAURITIUS	443	0	-100.00	1,200	0	-100.00
AUSTRALIA	120,960	141,120	16.67	360,686	214,802	-40.45
UNITED STATES	8,440,969	7,458,223	-11.64	22,489,332	11,236,437	-50.04
CANADA	1,935,360	1,794,240	-7.29	5,210,181	2,745,803	-47.30
MEXICO	120,959	100,800	-16.67	327,051	170,704	-47.81
CHILE	0	20,159	-	0	27,653	-
ARGENTINA	161,279	262,080	62.50	438,950	374,094	-14.78
BRAZIL	1,115,279	90,720	-91.87	3,050,951	138,197	-95.47
PERU	20,160	0	-100.00	54,432	0	-100.00
UNITED KINGDOM	80,640	20,160	-75.00	222,163	36,490	-83.58
NETHERLANDS	20,160	1,270	-93.70	54,432	2,085	-96.17
FRANCE	60,496	262,080	333.22	139,632	411,346	194.59
GERMANY, FED. REP. OF	201,600	0	-100.00	466,526	0	-100.00
SWITZERLAND	9	0	-100.00	72	0	-100.00
SWEDEN	0	80,640	-	0	111,888	-
ITALY	221,760	3,122,880	1,308.23	528,625	5,142,196	872.75
SPAIN	231,839	221,760	-4.35	666,546	330,802	-50.37
PORTUGAL	100,800	0	-100.00	266,176	0	-100.00
GREECE	20,160	20,160	0.00	59,674	30,018	-49.70
POLAND	45,360	0	-100.00	142,095	0	-100.00

TABEL 5. PERKEMBANGAN EKSPOR INDONESIA MENURUT KOMODITI DAN NEGARA TUJUAN

JENIS BARANG	BERAT BERSIH (KG)		PERUB	NILAI FOB (US \$)		PERUB
	JAN-AGT 2008	JAN-AGT 2009	%	JAN-AGT 2008	JAN-AGT 2009	%
(1)	(2)	(3)	(4)	(5)	(6)	(7)
YUGOSLAVIA	282,240	0	-100.00	715,175	0	-100.00
UKRAINE	221,760	0	-100.00	519,300	0	-100.00
LITHUANIA	0	100,800	-	0	156,112	-
<b>-BUNGKIL KELAPA</b>	<b>202,413,237</b>	<b>113,725,986</b>	<b>-43.81</b>	<b>27,878,468</b>	<b>15,235,956</b>	<b>-45.35</b>
JAPAN	145,618	1,034,800	610.63	31,939	167,916	425.74
KOREA, REPUBLIC OF	125,699,928	54,476,873	-56.66	16,495,101	7,038,263	-57.33
TAIWAN	4,901,612	1,024,050	-79.11	429,845	190,911	-55.59
CHINA	60,000	154,940	158.23	9,747	28,629	193.72
SINGAPORE	4,574,636	1,362,217	-70.22	695,064	562,609	-19.06
MALAYSIA	0	6,342,101	-	0	879,862	-
BRUNEI DARUSSALAM	1,209	0	-100.00	3,049	0	-100.00
VIET NAM	46,369,361	34,141,318	-26.37	6,966,420	3,821,725	-45.14
INDIA	12,000,930	0	-100.00	1,653,113	0	-100.00
PAKISTAN	0	380,000	-	0	67,640	-
SAUDI ARABIA	0	4,250	-	0	3,500	-
UNITED ARAB EMIRATES	0	1	-	0	3	-
AUSTRALIA	37,600	150,073	299.13	5,828	24,963	328.33
UNITED STATES	0	150,196	-	0	58,470	-
UNITED KINGDOM	0	136,520	-	0	30,286	-
NETHERLANDS	8,622,343	14,368,647	66.64	1,588,362	2,361,179	48.65
<b>-DEDAK/BEKATUL</b>	<b>262,462,978</b>	<b>236,095,142</b>	<b>-10.05</b>	<b>44,681,827</b>	<b>31,555,107</b>	<b>-29.38</b>
JAPAN	46,216,690	39,158,679	-15.27	8,606,081	5,377,475	-37.52
HONG KONG	26	0	-100.00	90	0	-100.00
KOREA, REPUBLIC OF	187,181,796	98,323,750	-47.47	31,239,868	13,481,785	-56.84
TAIWAN	230,410	30,680	-86.68	29,954	2,821	-90.58
SINGAPORE	0	319,040	-	0	24,706	-
PHILIPPINES	0	34,298,000	-	0	4,371,812	-
MALAYSIA	0	152	-	0	706	-
VIET NAM	28,834,053	63,964,841	121.84	4,805,833	8,295,802	72.62
UNITED STATES	3	0	-100.00	1	0	-100.00
<b>-LAINNYA</b>	<b>1,700,927,559</b>	<b>1,676,552,151</b>	<b>-1.43</b>	<b>245,386,626</b>	<b>111,890,976</b>	<b>-54.40</b>
JAPAN	17,496,939	21,515,097	22.96	4,854,056	3,978,497	-18.04
HONG KONG	2,220,656	7,474	-99.66	260,678	8,434	-96.76
KOREA, REPUBLIC OF	269,102,570	171,909,740	-36.12	38,644,026	13,089,678	-66.13
TAIWAN	2,036,296	513,179	-74.80	501,948	231,972	-53.79
CHINA	6,830,780	78,563,868	1,050.14	740,679	4,498,525	507.35
THAILAND	13,387,565	37,257,741	178.30	3,583,109	3,151,795	-12.04
SINGAPORE	1,150,146	21,618,186	1,779.60	689,623	1,380,140	100.13
PHILIPPINES	26,500	36,355,326	137,089.91	31,747	2,030,225	6,295.01
MALAYSIA	6,639,623	5,217,189	-21.42	1,471,561	3,450,457	134.48
MYANMAR (FORM. BURMA)	34,000	0	-100.00	13,666	0	-100.00
BRUNEI DARUSSALAM	19,977	77,991	290.40	18,346	74,021	303.47
VIET NAM	61,803,923	119,644,087	93.59	8,159,963	9,151,558	12.15
INDIA	1,226,246	2,429,741	98.14	509,698	448,724	-11.96
PAKISTAN	188,548	0	-100.00	67,110	0	-100.00
BANGLADESH	261,105	355,682	36.22	107,534	127,192	18.28
SRI LANKA	0	837,000	-	0	950,641	-
IRAQ	125	0	-100.00	1	0	-100.00
IRAN (ISLAMIC REPUBLIC OF)	0	175	-	0	5,070	-
SAUDI ARABIA	41,500,041	2,378	-99.99	5,861,543	1,352	-99.98
JORDAN	280,000	0	-100.00	44,800	0	-100.00
LEBANON	34,500	0	-100.00	38,631	0	-100.00
QATAR	0	1	-	0	27	-
EGYPT	0	654,900	-	0	122,960	-
GHANA	240,360	11,998	-95.01	116,162	8,504	-92.68
NIGERIA	863,360	817,260	-5.34	458,479	470,547	2.63
SOUTH AFRICA	155,999	24,375,000	15,525.10	230,530	1,553,110	573.71
AUSTRALIA	31,105,747	72,911,358	134.40	5,189,586	5,547,937	6.91
NEW ZEALAND	415,890,714	255,476,062	-38.57	57,007,651	13,158,433	-76.92
GUAM	0	150	-	0	3,840	-
EAST TIMOR	0	946	-	0	262	-
UNITED STATES	4,310	8,611	99.79	67,454	149,137	121.09
PANAMA	0	398	-	0	33,103	-
UNITED KINGDOM	26,000	18,000	-30.77	34,380	702	-97.96
NETHERLANDS	675,947,152	690,401,840	2.14	97,658,954	40,984,689	-58.03
FRANCE	340,000	1,292,000	280.00	85,680	244,540	185.41
GERMANY, FED. REP. OF	115,192,608	48,180,033	-58.17	15,937,650	2,759,074	-82.69
SWITZERLAND	7,501,769	2,998,730	-60.03	1,006,744	184,930	-81.63
ITALY	27,900,000	83,100,010	197.85	956,162	4,090,900	327.85
UKRAINE	140,000	0	-100.00	79,375	0	-100.00
RUSSIA FEDERATION	1,380,000	0	-100.00	959,100	0	-100.00

TABEL 5. PERKEMBANGAN EKSPOR INDONESIA MENURUT KOMODITI DAN NEGARA TUJUAN

JENIS BARANG	BERAT BERSIH (KG)		PERUB	NILAI FOB (US \$)		PERUB
	JAN-AGT 2008	JAN-AGT 2009	%	JAN-AGT 2008	JAN-AGT 2009	%
(1)	(2)	(3)	(4)	(5)	(6)	(7)
<b>-MINYAK ATSIRI LAINNYA</b>	<b>2,896,007</b>	<b>2,731,619</b>	<b>-5.68</b>	<b>107,635,299</b>	<b>54,859,999</b>	<b>-49.03</b>
JAPAN	96,270	40,043	-58.41	2,071,619	829,102	-59.98
HONG KONG	22,674	25,951	14.45	159,033	145,459	-8.54
KOREA, REPUBLIC OF	25,467	7,595	-70.18	35,705	27,758	-22.26
TAIWAN	474	20,922	4,313.92	13,098	34,896	166.42
CHINA	146,162	69,984	-52.12	1,595,578	713,290	-55.30
THAILAND	17,538	4,222	-75.93	97,209	86,401	-11.12
SINGAPORE	742,372	759,538	2.31	27,980,415	13,047,056	-53.37
PHILIPPINES	4,200	5,117	21.83	97,744	91,899	-5.98
MALAYSIA	4,644	2,318	-50.09	36,302	61,727	70.04
BRUNEI DARUSSALAM	0	6	-	0	114	-
VIET NAM	1,900	50	-97.37	2,428	2,713	11.74
MALDIVES	352	666	89.20	1,736	20,787	1,097.41
INDIA	348,174	389,942	12.00	8,362,963	5,850,507	-30.04
PAKISTAN	8,400	24,105	186.96	51,065	549,296	975.68
SRI LANKA	381	21	-94.49	7,800	1,932	-75.23
SAUDI ARABIA	1,000	654	-34.60	9,385	15,000	59.83
TURKEY	16,200	47,729	194.62	166,594	482,204	189.45
UNITED ARAB EMIRATES	45,680	72,104	57.85	3,339,716	2,122,003	-36.46
BAHRAIN	0	50	-	0	7,275	-
EGYPT	1,000	800	-20.00	107,700	28,300	-73.72
GUINEA	18	0	-100.00	190	0	-100.00
NIGERIA	0	3,842	-	0	5,976	-
BENIN	2,156	0	-100.00	14,802	0	-100.00
SOUTH AFRICA	2,890	2,732	-5.47	31,700	25,480	-19.62
AUSTRALIA	1,991	3,881	94.93	36,201	58,166	60.68
NEW ZEALAND	722	150	-79.22	7,516	2,079	-72.34
GUAM	257	0	-100.00	4,212	0	-100.00
EAST TIMOR	0	5,430	-	0	743	-
UNITED STATES	664,950	399,955	-39.85	21,254,516	9,145,661	-56.97
CANADA	2,841	4,987	75.54	45,056	64,300	42.71
MEXICO	44,109	41,224	-6.54	618,225	390,848	-36.78
ARGENTINA	230	5,316	2,211.30	30,980	11,490	-62.91
BRAZIL	16,837	16,383	-2.70	157,817	260,427	65.02
COLOMBIA	0	3,331	-	0	31,972	-
URUGUAY	0	1,452	-	0	73,389	-
UNITED KINGDOM	48,293	60,628	25.54	3,425,705	1,635,688	-52.25
NETHERLANDS	122,167	164,730	34.84	8,447,939	5,834,365	-30.94
FRANCE	137,430	194,982	41.88	8,408,553	4,525,927	-46.17
GERMANY, FED. REP. OF	130,790	90,366	-30.91	8,112,169	2,537,109	-68.72
AUSTRIA	0	7	-	0	150	-
BELGIUM	551	8	-98.55	29,953	502	-98.32
SWITZERLAND	124,776	148,237	18.80	9,666,180	4,168,030	-56.88
NORWAY	78	0	-100.00	3,261	0	-100.00
FINLAND	0	50	-	0	4,800	-
IRELAND	49	1	-97.96	525	125	-76.19
ITALY	40,198	38,693	-3.74	733,519	460,735	-37.19
SPAIN	57,386	73,417	27.94	2,445,290	1,504,318	-38.48
ROMANIA	14,400	0	-100.00	24,900	0	-100.00
<b>-WANGI-WANGIAN DARI MINYAK A1</b>	<b>43,181,159</b>	<b>44,066,507</b>	<b>2.05</b>	<b>154,648,747</b>	<b>163,883,915</b>	<b>5.97</b>
JAPAN	1,819,202	1,832,328	0.72	8,330,866	8,844,209	6.16
HONG KONG	1,142,170	1,154,362	1.07	11,980,884	12,814,238	6.96
KOREA, DEMOCRATIC PEOPLE'S R	0	5,803	-	0	7,018	-
KOREA, REPUBLIC OF	172,014	134,531	-21.79	1,340,721	1,036,524	-22.69
TAIWAN	3,107,865	3,001,671	-3.42	3,912,209	4,439,112	13.47
CHINA	800,269	495,279	-38.11	1,891,082	1,713,128	-9.41
MONGOLIA	15,481	5,545	-64.18	37,625	16,070	-57.29
MACAU	675	0	-100.00	9,662	0	-100.00
PAPUA NEW GUINEA	259,097	304,742	17.62	614,606	575,834	-6.31
THAILAND	4,592,067	4,315,017	-6.03	23,759,276	24,030,384	1.14
SINGAPORE	1,934,414	2,341,855	21.06	11,250,105	13,679,454	21.59
PHILIPPINES	2,037,337	4,001,921	96.43	12,830,477	16,971,571	32.28
MALAYSIA	6,642,918	7,011,523	5.55	19,618,148	21,034,293	7.22
MYANMAR (FORM. BURMA)	158,643	87,852	-44.62	978,798	492,326	-49.70
CAMBODIA	4,322	25,110	480.98	32,833	41,292	25.76
BRUNEI DARUSSALAM	334,929	352,071	5.12	1,297,633	1,460,758	12.57
NEPAL	45,131	13,339	-70.44	60,776	16,597	-72.69
VIET NAM	847,446	791,828	-6.56	7,127,270	6,815,290	-4.38
MALDIVES	390,209	341,996	-12.36	787,714	683,344	-13.25
INDIA	1,088,989	1,044,038	-4.13	3,125,718	2,687,932	-14.01
PAKISTAN	862,787	823,886	-4.51	2,334,169	3,346,087	43.35
BANGLADESH	30,882	63,295	104.96	80,418	246,160	206.10

TABEL 5. PERKEMBANGAN EKSPOR INDONESIA MENURUT KOMODITI DAN NEGARA TUJUAN

JENIS BARANG	BERAT BERSIH (KG)		PERUB	NILAI FOB (US \$)		PERUB
	JAN-AGT 2008	JAN-AGT 2009	%	JAN-AGT 2008	JAN-AGT 2009	%
	(1)	(2)	(3)	(4)	(5)	(6)
SRI LANKA	51,284	228,462	345.48	102,214	182,343	78.39
IRAQ	9,430	41,485	339.93	21,916	99,413	353.61
IRAN (ISLAMIC REPUBLIC OF)	122,819	185,122	50.73	373,293	555,542	48.82
SAUDI ARABIA	487,672	663,267	36.01	1,008,635	1,052,988	4.40
KUWAIT	4,096	4,532	10.64	28,945	58,658	102.65
JORDAN	34,601	46,940	35.66	107,135	132,139	23.34
LEBANON	19,108	15,612	-18.30	64,495	48,982	-24.05
YEMEN	617,310	951,094	54.07	1,317,180	1,984,577	50.67
OMAN	43	3	-93.02	42	44	4.76
SYRIA ARAB REPUBLIC	3,979	0	-100.00	41,006	0	-100.00
TURKEY	94	67	-28.72	2,647	27	-98.98
UNITED ARAB EMIRATES	7,663,259	6,085,109	-20.59	21,906,025	18,633,946	-14.94
QATAR	5,718	4,999	-12.57	60,415	38,735	-35.89
BAHRAIN	148	1,008	581.08	899	5,227	481.42
CYPRUS	16,066	9,614	-40.16	61,305	34,052	-44.45
EGYPT	25,351	30,237	19.27	161,225	164,269	1.89
LIBYAN ARAB JAMAHIRIYA	132,494	206,500	55.86	392,421	723,014	84.24
MOROCCO	825	7,129	764.12	14,900	84,677	468.30
TUNISIA	0	391	-	0	1,036	-
ALGERIA	0	10,078	-	0	28,650	-
SUDAN	97,669	27,228	-72.12	512,476	75,887	-85.19
NAMIBIA	134,640	37,800	-71.93	231,200	62,318	-73.05
ETHIOPIA	0	19	-	0	10	-
TANZANIA, UNITED REPUBLIC OF	414,115	510,651	23.31	670,992	998,839	48.86
MADAGASCAR	92,446	85,581	-7.43	33,213	23,248	-30.00
SOMALIA	0	66,290	-	0	113,181	-
KENYA	1,049,324	792,217	-24.50	1,932,127	1,512,926	-21.70
REUNION	4,629	1,548	-66.56	11,659	1,240	-89.36
MOZAMBIQUE	1,951	0	-100.00	7,003	0	-100.00
EQUATORIAL GUINEA	6,556	22,858	248.66	12,384	48,457	291.29
TOGO	0	8,145	-	0	46,602	-
GHANA	300,270	298,321	-0.65	764,194	2,364,121	209.36
LIBERIA	1,642	1,346	-18.03	1,923	1,596	-17.00
GUINEA	24,098	8,683	-63.97	70,447	2,800	-96.03
ANGOLA	135,360	226,800	67.55	225,600	369,443	63.76
CAMEROON	27,856	11,397	-59.09	59,888	25,469	-57.47
NIGERIA	1,237,224	599,756	-51.52	2,372,781	1,301,701	-45.14
GABON	18,408	26,317	42.97	44,812	67,480	50.58
COTE D'IVOIRE	9,657	6,627	-31.38	18,115	10,245	-43.44
SENEGAL	331,123	386,201	16.63	296,649	354,606	19.54
BENIN	192,607	286,259	48.62	421,435	751,715	78.37
BURKINA FASO	8,923	7,104	-20.39	15,860	9,081	-42.74
GAMBIA	9,824	13,691	39.36	17,743	36,693	106.80
SEYCHELLES	26,184	25,887	-1.13	52,325	74,496	42.37
UGANDA	169,334	366,501	116.44	340,810	705,180	106.91
NIGER	400	0	-100.00	725	0	-100.00
CHAD	17,636	1,469	-91.67	29,664	1,828	-93.84
DJIBOUTI	257,179	234,082	-8.98	286,210	421,647	47.32
SAO TOME AND PRINCIPE	26,927	318	-98.82	56,503	925	-98.36
SOUTH AFRICA	114,702	60,958	-46.86	426,319	332,235	-22.07
ZIMBABWE	0	1,631	-	0	5,613	-
ZAMBIA	7,616	0	-100.00	32,961	0	-100.00
COMOROS	388	0	-100.00	1,471	0	-100.00
MAURITIUS	104,325	143,120	37.19	293,146	349,344	19.17
RWANDA	0	20,780	-	0	38,460	-
AUSTRALIA	240,325	125,481	-47.79	760,143	503,910	-33.71
NEW ZEALAND	9,192	15,728	71.11	67,356	133,485	98.18
MICRONESIA, FEDERATED STATES	3,572	2,377	-33.45	6,432	4,329	-32.70
GUAM	2,233	745	-66.64	19,359	1,410	-92.72
PALAU	0	259	-	0	5,113	-
NEW CALEDONIA	529	1,026	93.95	871	2,289	162.80
NORTHERN MARIANA ISLANDS	224	8,303	3,606.70	542	24,976	4,508.12
SAINT VINCENT AND THE GRENAD	0	1,113	-	0	1,265	-
VANUATU	56,665	29,063	-48.71	79,055	50,099	-36.63
WALLIS AND FUTUNA ISLANDS	4,056	3,667	-9.59	11,192	10,856	-3.00
AMERICAN SAMOA	282	472	67.38	1,116	2,940	163.44
COOK ISLANDS	1,582	249	-84.26	3,693	285	-92.28
FIJI	108,047	90,729	-16.03	288,201	275,227	-4.50
KIRIBATI	22,874	8,502	-62.83	37,121	24,350	-34.40
SAMOA	27,945	20,373	-27.10	47,693	34,863	-26.90
SOLOMON ISLANDS	42,565	34,690	-18.50	66,505	170,863	156.92
TONGA	33,849	55,673	64.47	64,163	74,186	15.62
TUVALU	366	213	-41.80	904	565	-37.50
EAST TIMOR	526,119	1,297,682	146.65	594,609	1,632,988	174.63

TABEL 5. PERKEMBANGAN EKSPOR INDONESIA MENURUT KOMODITI DAN NEGARA TUJUAN

JENIS BARANG	BERAT BERSIH (KG)		PERUB	NILAI FOB (US \$)		PERUB
	JAN-AGT 2008	JAN-AGT 2009	%	JAN-AGT 2008	JAN-AGT 2009	%
	(1)	(2)	(3)	(4)	(5)	(6)
UNITED STATES	187,538	246,187	31.27	581,871	921,929	58.44
CANADA	812	16,210	1,896.31	2,121	17,226	712.16
MEXICO	1,833	3,111	69.72	142,713	144,731	1.41
PANAMA	23,650	0	-100.00	31,625	0	-100.00
SURINAME	9,407	9,765	3.81	28,901	30,377	5.11
CHILE	9,465	8,909	-5.87	34,024	18,364	-46.03
ARGENTINA	150	224	49.33	2,840	2,022	-28.80
BRAZIL	0	614	-	0	21,989	-
COLOMBIA	420	28	-93.33	4,900	1,995	-59.29
BOLIVIA	5,009	0	-100.00	6,330	0	-100.00
TRINIDAD AND TOBAGO	0	2,518	-	0	2,939	-
BAHAMAS	91	0	-100.00	983	0	-100.00
PUERTO RICO	0	21	-	0	128	-
BELIZE	21,897	15,294	-30.15	92,312	88,376	-4.26
DOMINICAN REPUBLIC	0	262	-	0	371	-
COSTA RICA	143	0	-100.00	287	0	-100.00
HAITI	0	12,600	-	0	23,625	-
BARBADOS	3,692	17,298	368.53	5,021	35,062	598.31
ARUBA	324	0	-100.00	9,271	0	-100.00
BERMUDA	846	26	-96.93	15,170	77	-99.49
FRENCH POLYNESIA	8	1,822	22,675.00	41	4,386	10,597.56
MARTINIQUE	53	510	862.26	183	759	314.75
NETHERLANDS ANTILLES	0	3,377	-	0	19,662	-
TURKS AND CAICOS ISLANDS	0	22	-	0	84	-
GUADELOUPE	29	4	-86.21	53	11	-79.25
UNITED KINGDOM	486,921	393,637	-19.16	1,885,788	1,484,863	-21.26
NETHERLANDS	163,260	126,193	-22.70	387,202	675,187	74.38
FRANCE	249,513	209,943	-15.86	1,745,017	1,595,657	-8.56
GERMANY, FED. REP. OF	8,970	1,438	-83.97	36,877	4,829	-86.91
AUSTRIA	95	137	44.21	5,085	5,362	5.45
BELGIUM	23,975	71,748	199.26	51,450	154,823	200.92
SWITZERLAND	871	3,559	308.61	7,297	42,534	482.90
DENMARK	56	10	-82.14	44	38	-13.64
NORWAY	272	241	-11.40	5,254	3,793	-27.81
SWEDEN	99,508	601	-99.40	100,856	2,845	-97.18
FINLAND	0	654	-	0	3,784	-
IRELAND	500	1	-99.80	38,590	10	-99.97
ITALY	165,435	148,612	-10.17	311,669	287,033	-7.90
SPAIN	12,389	4,315	-65.17	97,383	58,532	-39.90
PORTUGAL	34,068	0	-100.00	36,657	0	-100.00
MONTSERAT	0	5,929	-	0	8,415	-
GREECE	42,164	33,496	-20.56	100,932	92,383	-8.47
DEMOCRATIC REPUBLIC OF THE C	96,143	21,018	-78.14	189,932	30,160	-84.12
HUNGARY	8,286	2	-99.98	20,113	4	-99.98
POLAND	27	5	-81.48	282	54	-80.85
ROMANIA	927	274	-70.44	19,729	7,201	-63.50
BULGARIA	627	358	-42.90	11,551	4,204	-63.60
YUGOSLAVIA	16	0	-100.00	24	0	-100.00
TURKMENISTAN	5,147	0	-100.00	18,069	0	-100.00
UKRAINE	46,988	28,560	-39.22	103,161	100,691	-2.39
LITHUANIA	359	0	-100.00	3,887	0	-100.00
LATVIA	40,938	0	-100.00	92,335	0	-100.00
ESTONIA	300	0	-100.00	3,094	0	-100.00
CROATIA	439	0	-100.00	280	0	-100.00
MALTA	5,215	4,956	-4.97	8,422	6,768	-19.64
SLOVENIA	0	331	-	0	490	-
CZECH REPUBLIC	141	136	-3.55	11,444	4,693	-58.99
RUSSIA FEDERATION	37,660	55,980	48.65	42,399	134,124	216.34
<b>ROTAN OLAHAN</b>	<b>21,084,517</b>	<b>18,926,535</b>	<b>-10.23</b>	<b>20,068,374</b>	<b>18,983,935</b>	<b>-5.40</b>
JAPAN	17,315	53,279	207.70	33,622	100,874	200.02
HONG KONG	1,254,098	668,403	-46.70	1,164,162	650,844	-44.09
KOREA, REPUBLIC OF	9,684	69,068	613.22	7,840	21,480	173.98
TAIWAN	206,859	364,131	76.03	187,560	225,566	20.26
CHINA	15,653,942	14,134,151	-9.71	13,082,130	13,098,583	0.13
THAILAND	401,336	537,841	34.01	379,172	516,909	36.33
SINGAPORE	1,760,923	1,484,453	-15.70	1,953,137	1,781,388	-8.79
MALAYSIA	394,747	382,080	-3.21	290,916	438,173	50.62
BRUNEI DARUSSALAM	0	2	-	0	5	-
VIET NAM	0	16,400	-	0	21,326	-
MALDIVES	38	25	-34.21	60	60	0.00
INDIA	287,869	175,189	-39.14	280,176	173,961	-37.91
PAKISTAN	6,000	29,000	383.33	4,740	8,465	78.59
SRI LANKA	98,253	39,222	-60.08	130,413	48,531	-62.79

TABEL 5. PERKEMBANGAN EKSPOR INDONESIA MENURUT KOMODITI DAN NEGARA TUJUAN

JENIS BARANG	BERAT BERSIH (KG)		PERUB	NILAI FOB (US \$)		PERUB
	JAN-AGT 2008	JAN-AGT 2009	%	JAN-AGT 2008	JAN-AGT 2009	%
	(1)	(2)	(3)	(4)	(5)	(6)
IRAQ	30,160	0	-100.00	12,567	0	-100.00
SAUDI ARABIA	104,701	157,122	50.07	107,194	55,043	-48.65
KUWAIT	3,851	18,771	387.43	2,920	14,900	410.27
JORDAN	42,689	72,729	70.37	53,999	84,843	57.12
LEBANON	0	2,097	-	0	2,750	-
SYRIA ARAB REPUBLIC	30,698	37,711	22.85	32,359	41,561	28.44
TURKEY	0	36,805	-	0	59,486	-
UNITED ARAB EMIRATES	1,869	906	-51.52	10,860	6,971	-35.81
QATAR	286	0	-100.00	2,016	0	-100.00
CYPRUS	7,632	5,227	-31.51	25,961	23,436	-9.73
MOROCCO	0	6,299	-	0	16,253	-
TUNISIA	0	3,495	-	0	9,520	-
REUNION	13,535	0	-100.00	17,903	0	-100.00
SOUTH AFRICA	44,102	61,166	38.69	62,616	67,941	8.50
MAURITIUS	14,864	5,850	-60.64	8,076	13,683	69.43
VIRGIN ISLANDS (BRITISH)	445	0	-100.00	2,555	0	-100.00
AUSTRALIA	26,797	40,351	50.58	158,884	124,707	-21.51
NEW ZEALAND	14,286	19,165	34.15	28,244	46,987	66.36
GUAM	1,090	86	-92.11	3,719	933	-74.91
NEW CALEDONIA	2,936	612	-79.16	8,831	3,182	-63.97
TONGA	236	0	-100.00	179	0	-100.00
EAST TIMOR	301	0	-100.00	64	0	-100.00
UNITED STATES	142,973	57,166	-60.02	550,672	258,379	-53.08
CANADA	10,489	4,956	-52.75	22,672	11,281	-50.24
MEXICO	7,893	0	-100.00	15,100	0	-100.00
CHILE	0	917	-	0	6,590	-
ARGENTINA	10,784	3,940	-63.46	19,124	6,717	-64.88
BRAZIL	597	0	-100.00	539	0	-100.00
COLOMBIA	7,195	1,524	-78.82	10,475	3,647	-65.18
URUGUAY	117	0	-100.00	252	0	-100.00
PERU	655	0	-100.00	6,624	0	-100.00
BAHAMAS	9,498	10,674	12.38	43,490	44,628	2.62
DOMINICAN REPUBLIC	13,177	231	-98.25	50,636	330	-99.35
FRENCH POLYNESIA	69	111	60.87	198	289	45.96
UNITED KINGDOM	22,523	9,063	-59.76	95,038	34,936	-63.24
NETHERLANDS	5,290	3,956	-25.22	12,651	26,782	111.70
FRANCE	56,179	39,512	-29.67	160,116	49,343	-69.18
GERMANY, FED. REP. OF	125,275	209,629	67.34	278,472	448,536	61.07
AUSTRIA	0	5,500	-	0	7,150	-
BELGIUM	90,426	10,914	-87.93	222,438	23,893	-89.26
SWITZERLAND	554	291	-47.47	3,735	2,592	-30.60
DENMARK	0	169	-	0	466	-
NORWAY	332	448	34.94	230	1,925	736.96
SWEDEN	2,238	0	-100.00	16,434	0	-100.00
FINLAND	8,000	3,913	-51.09	6,320	169	-97.33
IRELAND	74	317	328.38	187	794	324.60
ITALY	10,142	10,528	3.81	66,526	45,362	-31.81
SPAIN	34,171	32,807	-3.99	136,048	92,099	-32.30
PORTUGAL	604	48	-92.05	1,365	14	-98.97
GREECE	13	171	1,215.38	120	1,320	1,000.00
HUNGARY	3,438	7	-99.80	4,250	16	-99.62
POLAND	0	6,231	-	0	9,970	-
UKRAINE	54,790	29,642	-45.90	191,702	87,901	-54.15
SLOVAKIA	6,000	5,824	-2.93	8,461	16,601	96.21
CZECH REPUBLIC	3,930	16,053	308.47	3,130	19,076	509.46
RUSSIA FEDERATION	25,549	40,357	57.96	88,494	124,768	40.99
<b>-MINYAK KELAPA SAWIT</b>	<b>8,475,237,233</b>	<b>10,004,816,006</b>	<b>18.05</b>	<b>8,485,573,033</b>	<b>5,943,878,388</b>	<b>-29.95</b>
JAPAN	487,563	13,063,631	2,579.37	660,147	10,398,859	1,475.23
HONG KONG	18,498,884	265,045	-98.57	19,553,913	156,268	-99.20
KOREA, REPUBLIC OF	9,997,841	1,924,988	-80.75	9,609,275	1,080,541	-88.76
TAIWAN	649,937	780,909	20.15	843,835	662,280	-21.52
CHINA	1,107,991,921	1,771,796,296	59.91	1,105,459,553	1,073,255,727	-2.91
PAPUA NEW GUINEA	1,815,052	1,425,613	-21.46	2,469,199	1,396,388	-43.45
THAILAND	19,193,000	10,866,352	-43.38	19,336,795	4,163,136	-78.47
SINGAPORE	351,314,333	406,045,264	15.58	344,452,775	230,917,906	-32.96
PHILIPPINES	15,128,762	11,613,804	-23.23	19,312,429	12,445,893	-35.56
MALAYSIA	439,651,845	652,342,442	48.38	430,304,841	370,276,951	-13.95
MYANMAR (FORM. BURMA)	100,757,766	79,401,955	-21.20	108,287,647	50,289,479	-53.56
CAMBODIA	33,984	364,654	973.02	38,752	297,932	668.82
BRUNEI DARUSSALAM	773,523	453,087	-41.43	1,078,349	484,698	-55.05
VIET NAM	139,867,877	137,563,508	-1.65	142,612,436	81,970,042	-42.52
MALDIVES	1,112,552	520,770	-53.19	1,725,644	491,097	-71.54
INDIA	2,810,160,090	3,303,168,793	17.54	2,789,912,721	1,918,074,811	-31.25

TABEL 5. PERKEMBANGAN EKSPOR INDONESIA MENURUT KOMODITI DAN NEGARA TUJUAN

JENIS BARANG	BERAT BERSIH (KG)		PERUB	NILAI FOB (US \$)		PERUB
	JAN-AGT 2008	JAN-AGT 2009	%	JAN-AGT 2008	JAN-AGT 2009	%
	(1)	(2)	(3)	(4)	(5)	(6)
PAKISTAN	315,361,262	153,988,139	-51.17	325,224,484	99,213,605	-69.49
BANGLADESH	337,923,817	501,959,751	48.54	373,648,267	326,434,407	-12.64
SRI LANKA	33,185,612	1,500,000	-95.48	29,075,561	690,000	-97.63
AFGHANISTAN	0	6,367,682	-	0	5,403,417	-
IRAQ	3,468,960	0	-100.00	4,374,743	0	-100.00
IRAN (ISLAMIC REPUBLIC OF)	178,094,904	87,951,380	-50.62	186,114,497	58,669,848	-68.48
SAUDI ARABIA	125,952,167	138,834,519	10.23	125,938,260	98,013,288	-22.17
ISRAEL	75,204	159,797	112.48	100,179	124,582	24.36
JORDAN	143,741,163	33,852,959	-76.45	153,008,716	19,832,046	-87.04
YEMEN	5,256,777	8,108,846	54.26	6,641,871	5,668,478	-14.66
OMAN	2,998,000	4,949,778	65.10	3,072,950	3,756,882	22.26
SYRIA ARAB REPUBLIC	11,496,000	0	-100.00	12,377,820	0	-100.00
TURKEY	60,586,993	15,878,833	-73.79	60,071,615	9,816,836	-83.66
UNITED ARAB EMIRATES	845,143	37,839,670	4,377.31	1,144,947	25,911,418	2,163.11
BAHRAIN	0	41,720	-	0	33,210	-
EGYPT	234,682,677	299,255,392	27.51	225,210,495	194,642,905	-13.57
LIBYAN ARAB JAMAHIRIYA	0	19,710	-	0	20,745	-
TUNISIA	28,577,632	18,549,640	-35.09	28,613,482	11,324,770	-60.42
ALGERIA	100,049,464	33,177,714	-66.84	118,950,141	19,182,257	-83.87
SUDAN	56,052	40,240	-28.21	56,061	31,521	-43.77
ERITREA	0	36,754	-	0	32,680	-
NAMIBIA	49,627	0	-100.00	83,853	0	-100.00
ETHIOPIA	0	18,461	-	0	15,712	-
TANZANIA, UNITED REPUBLIC OF	3,495,760	22,920,817	555.67	3,867,481	12,942,812	234.66
MADAGASCAR	0	284,746	-	0	180,356	-
SOMALIA	0	112,212	-	0	79,467	-
KENYA	2,011,589	806,240	-59.92	2,489,942	618,613	-75.16
MOZAMBIQUE	4,905,529	0	-100.00	5,112,823	0	-100.00
EQUATORIAL GUINEA	74,771	182,643	144.27	96,441	179,612	86.24
TOGO	6,020,339	1,213,762	-79.84	7,297,464	1,051,675	-85.59
GHANA	14,774,423	12,982,275	-12.13	17,842,711	10,243,687	-42.59
LIBERIA	0	163,660	-	0	120,956	-
GUINEA	11,294,670	107,910	-99.04	12,188,939	88,471	-99.27
ANGOLA	6,265,587	13,106,689	109.19	6,676,489	10,042,302	50.41
CONGO	2,110,389	1,964,868	-6.90	2,438,953	1,481,147	-39.27
CAMEROON	2,911,757	2,694,287	-7.47	3,291,385	2,061,725	-37.36
NIGERIA	137,057	14,427,149	10,426.39	235,328	8,919,939	3,690.43
SIERRA LEONE	593,524	729,038	22.83	733,739	552,103	-24.75
GABON	572,890	1,798,716	213.97	823,715	1,703,553	106.81
COTE D'IVOIRE	30,428,518	13,224,424	-56.54	32,822,452	8,187,701	-75.05
SENEGAL	426,430	2,622,481	514.99	525,721	2,228,641	323.92
MAURITANIA	685,304	3,071,821	348.24	955,711	1,955,438	104.61
MALI	16,545	290,016	1,652.89	26,849	211,056	686.09
BENIN	4,545,229	10,843,149	138.56	6,361,378	8,421,060	32.38
GUINEA BISSAU	3,055,110	1,717,829	-43.77	3,226,932	1,485,325	-53.97
GAMBIA	1,732,710	13,222,584	663.12	2,012,394	10,045,188	399.17
SEYCHELLES	0	59,130	-	0	50,140	-
DJIBOUTI	2,355,820	2,761,581	17.22	2,615,823	2,103,585	-19.58
SAO TOME AND PRINCIPE	95,025	0	-100.00	115,500	0	-100.00
SOUTH AFRICA	95,226,873	96,877,532	1.73	94,722,378	55,866,994	-41.02
COMOROS	317,833	54,920	-82.72	491,046	59,582	-87.87
MAURITIUS	97,570	2,018,542	1,968.81	130,277	1,174,067	801.21
AUSTRALIA	5,999,838	77,108	-98.71	7,451,799	70,789	-99.05
NEW ZEALAND	0	84,090	-	0	67,261	-
MICRONESIA, FEDERATED STATES	61,884	156,521	152.93	110,340	172,855	56.66
NORTHERN MARIANA ISLANDS	16,201	47,744	194.70	21,956	46,733	112.85
VANUATU	330,785	121,339	-63.32	528,856	129,267	-75.56
AMERICAN SAMOA	0	59,815	-	0	62,447	-
COOK ISLANDS	14,220	0	-100.00	21,093	0	-100.00
FIJI	301,309	411,540	36.58	470,041	432,815	-7.92
KIRIBATI	57,423	30,876	-46.23	83,746	28,501	-65.97
MARSHALL ISLANDS	0	17,722	-	0	19,326	-
SAMOA	725,648	559,496	-22.90	1,135,985	603,674	-46.86
SOLOMON ISLANDS	0	174,325	-	0	175,657	-
TONGA	68,393	203,727	197.88	114,394	229,185	100.35
TUVALU	32,013	13,521	-57.76	53,742	19,944	-62.89
EAST TIMOR	700,247	3,375,347	382.02	1,066,725	3,715,706	248.33
UNITED STATES	48,213,257	20,138,288	-58.23	46,829,983	12,150,649	-74.05
PANAMA	125,269	5,225,601	4,071.50	197,494	2,266,139	1,047.45
SURINAME	0	129,492	-	0	100,659	-
BRAZIL	63,554,213	64,372,960	1.29	65,085,473	37,607,499	-42.22
URUGUAY	0	753,860	-	0	630,608	-
PARAGUAY	0	25,000	-	0	18,980	-
TRINIDAD AND TOBAGO	0	57,789	-	0	46,936	-

TABEL 5. PERKEMBANGAN EKSPOR INDONESIA MENURUT KOMODITI DAN NEGARA TUJUAN

JENIS BARANG	BERAT BERSIH (KG)		PERUB %	NILAI FOB (US \$)		PERUB %
	JAN-AGT 2008	JAN-AGT 2009		JAN-AGT 2008	JAN-AGT 2009	
	(1)	(2)	(3)	(4)	(5)	(6)
HAITI	0	4,561,604	-	0	2,703,306	-
UNITED KINGDOM	752,031	6,025,000	701.16	747,307	3,282,025	339.18
NETHERLANDS	699,845,012	776,434,304	10.94	660,452,497	440,928,355	-33.24
FRANCE	8,766,734	0	-100.00	10,105,588	0	-100.00
GERMANY, FED. REP. OF	243,772,264	281,007,812	15.27	227,879,224	153,623,388	-32.59
BELGIUM	21,042	0	-100.00	22,094	0	-100.00
SWITZERLAND	0	2,000,000	-	0	1,352,000	-
DENMARK	11,000,009	12,749,609	15.91	9,593,513	7,859,040	-18.08
SWEDEN	3,533,081	17,999,400	409.45	4,357,976	10,549,548	142.07
ITALY	250,071,579	419,480,721	67.74	246,407,395	218,146,218	-11.47
SPAIN	50,071,120	170,102,254	239.72	52,956,356	107,802,502	103.57
PORTUGAL	18,858,337	26,938,342	42.85	19,845,588	15,201,691	-23.40
GREECE	27,976,981	45,162,665	61.43	29,042,428	26,126,173	-10.04
DEMOCRATIC REPUBLIC OF THE C	22,261,493	22,156,932	-0.47	22,751,108	13,977,157	-38.56
POLAND	189,000	165,000	-12.70	216,930	139,377	-35.75
ROMANIA	21,870	976,390	4,364.52	24,451	743,831	2,942.13
BULGARIA	27,058,605	0	-100.00	31,545,475	0	-100.00
KAZAKHSTAN	43,740	42,300	-3.29	59,005	35,257	-40.25
UKRAINE	186,059,410	153,428,816	-17.54	178,879,427	94,538,793	-47.15
CROATIA	0	43,354	-	0	41,852	-
BOSNIA AND HERZEGOVINA	3,700,000	0	-100.00	3,441,000	0	-100.00
RUSSIA FEDERATION	7,046,589	15,118,225	114.55	7,605,920	10,996,435	44.58
<b>-MINYAK BIJI KELAPA SAWIT</b>	<b>796,197,610</b>	<b>1,035,631,735</b>	<b>30.07</b>	<b>937,408,689</b>	<b>634,418,575</b>	<b>-32.32</b>
JAPAN	6,000,000	109,240	-98.18	6,273,750	110,444	-98.24
KOREA, REPUBLIC OF	0	49	-	0	84	-
CHINA	145,278,136	229,597,024	58.04	160,398,399	135,677,636	-15.41
THAILAND	0	3,500,000	-	0	2,299,500	-
SINGAPORE	5,994,937	6,207,991	3.55	6,212,384	4,556,947	-26.65
PHILIPPINES	0	1,960,000	-	0	1,097,600	-
MALAYSIA	168,120,457	189,936,601	12.98	198,732,962	115,359,477	-41.95
MYANMAR (FORM. BURMA)	0	1,119,393	-	0	797,300	-
INDIA	67,232,752	114,556,689	70.39	75,824,854	72,100,432	-4.91
PAKISTAN	3,019,890	5,395,152	78.65	3,233,447	3,861,238	19.42
BANGLADESH	3,015,000	5,106,350	69.36	3,884,270	3,100,324	-20.18
SRI LANKA	1,399,523	1,000,000	-28.55	1,927,294	857,500	-55.51
IRAN (ISLAMIC REPUBLIC OF)	1,176,055	0	-100.00	1,258,378	0	-100.00
SAUDI ARABIA	1,040,430	800,370	-23.07	1,048,584	558,667	-46.72
JORDAN	5,800,000	193,302	-96.67	7,813,000	160,089	-97.95
OMAN	0	199,864	-	0	130,910	-
TURKEY	17,784,063	8,154,840	-54.15	20,245,793	5,469,864	-72.98
EGYPT	8,299,844	10,099,905	21.69	9,952,717	6,061,694	-39.10
MOROCCO	2,099,900	0	-100.00	2,968,590	0	-100.00
TUNISIA	2,449,890	1,246,000	-49.14	2,859,628	692,645	-75.78
ALGERIA	200,130	1,388,532	593.82	280,586	870,595	210.28
TANZANIA, UNITED REPUBLIC OF	0	499,999	-	0	304,250	-
MOZAMBIQUE	0	55,566	-	0	31,537	-
CONGO	0	128,196	-	0	89,756	-
NIGERIA	0	2,500,000	-	0	1,648,500	-
COTE D'IVOIRE	919,999	0	-100.00	1,180,000	0	-100.00
SENEGAL	300,000	0	-100.00	317,250	0	-100.00
MAURITANIA	0	150,000	-	0	76,125	-
BENIN	0	63,560	-	0	34,322	-
SOUTH AFRICA	11,220,322	7,647,000	-31.85	14,406,442	4,843,010	-66.38
MALAWI	0	332,250	-	0	174,432	-
UNITED STATES	15,099,733	40,199,998	166.23	17,213,704	20,741,000	20.49
ARGENTINA	0	8,748	-	0	8,542	-
BRAZIL	39,200,013	61,721,780	57.45	47,035,491	47,253,014	0.46
NETHERLANDS	228,903,793	224,263,154	-2.03	279,028,939	128,277,458	-54.03
GERMANY, FED. REP. OF	6,720,120	15,543,039	131.29	7,561,698	9,900,284	30.93
ITALY	11,592,749	17,726,719	52.91	15,100,385	11,187,001	-25.92
SPAIN	6,083,897	11,599,883	90.67	7,557,498	7,045,967	-6.77
PORTUGAL	704,000	1,169,964	66.19	778,562	755,231	-3.00
GREECE	4,736,181	8,994,783	89.92	5,090,503	6,862,231	34.80
DEMOCRATIC REPUBLIC OF THE C	0	1,030,000	-	0	704,510	-
TURKMENISTAN	21,006	21,006	0.00	27,182	17,708	-34.85
UKRAINE	31,019,340	46,920,775	51.26	38,037,290	30,177,418	-20.66
RUSSIA FEDERATION	765,450	14,484,013	1,792.22	1,159,109	10,523,333	807.88
<b>-MINYAK NABATI LAIN</b>	<b>747,781,331</b>	<b>433,056,456</b>	<b>-42.09</b>	<b>856,592,933</b>	<b>281,552,884</b>	<b>-67.13</b>
JAPAN	642,478	223,751	-65.17	846,138	222,475	-73.71
HONG KONG	106,126	7,806	-92.64	114,092	1,394	-98.78
KOREA, REPUBLIC OF	44,390,753	23,823,389	-46.33	54,146,577	13,837,922	-74.44
TAIWAN	1,413,680	1,306,751	-7.56	1,461,213	883,088	-39.56

TABEL 5. PERKEMBANGAN EKSPOR INDONESIA MENURUT KOMODITI DAN NEGARA TUJUAN

JENIS BARANG	BERAT BERSIH (KG)		PERUB	NILAI FOB (US \$)		PERUB
	JAN-AGT 2008	JAN-AGT 2009	%	JAN-AGT 2008	JAN-AGT 2009	%
	(1)	(2)	(3)	(4)	(5)	(6)
CHINA	205,569,197	101,852,415	-50.45	217,203,713	66,142,672	-69.55
PAPUA NEW GUINEA	35,974	0	-100.00	68,439	0	-100.00
THAILAND	59,940	414,008	590.70	67,074	320,170	377.34
SINGAPORE	2,136,626	10,475,603	390.29	2,526,917	7,291,011	188.53
PHILIPPINES	18,945	381,533	1,913.90	24,017	289,409	1,105.02
MALAYSIA	136,418,635	81,602,147	-40.18	160,040,822	53,934,652	-66.30
NEPAL	0	43,740	-	0	39,706	-
VIET NAM	2,290,815	8,669,158	278.43	1,625,857	3,055,261	87.92
MALDIVES	0	9,138	-	0	12,981	-
INDIA	20,317,257	26,318,981	29.54	20,263,285	10,579,820	-47.79
PAKISTAN	755,590	795,440	5.27	820,504	483,344	-41.09
BANGLADESH	91,965,735	1,699,540	-98.15	88,152,721	1,494,388	-98.30
SRI LANKA	1,125,780	0	-100.00	1,536,728	0	-100.00
IRAN (ISLAMIC REPUBLIC OF)	117,524	258,000	119.53	107,842	191,845	77.89
SAUDI ARABIA	425,600	0	-100.00	566,048	0	-100.00
JORDAN	511,788	450,198	-12.03	739,506	391,270	-47.09
LEBANON	0	18,620	-	0	15,455	-
SYRIA ARAB REPUBLIC	389,760	768,969	97.29	511,156	674,323	31.92
TURKEY	2,617,042	2,694,467	2.96	2,465,556	1,763,313	-28.48
UNITED ARAB EMIRATES	120,010	200,050	66.69	195,751	153,360	-21.66
EGYPT	4,716,337	1,153,671	-75.54	6,388,837	850,717	-86.68
MOROCCO	44,500	420,000	843.82	68,931	360,930	423.61
TUNISIA	1,592,149	980,000	-38.45	2,119,256	660,000	-68.86
ALGERIA	532,500	2,386,868	348.24	866,633	1,897,934	119.00
MADAGASCAR	181,300	355,910	96.31	171,894	178,452	3.82
EQUATORIAL GUINEA	123	251	104.07	823	3,150	282.75
GABON	0	18,620	-	0	20,907	-
MAURITANIA	199,810	420,000	110.20	254,748	193,200	-24.16
BENIN	0	148,800	-	0	93,744	-
SOUTH AFRICA	861,485	1,499,340	74.04	878,951	849,072	-3.40
AUSTRALIA	40,893	15,481	-62.14	45,781	13,889	-69.66
NEW ZEALAND	287,860	1,347,628	368.15	480,903	1,274,008	164.92
NORTHERN MARIANA ISLANDS	0	90	-	0	306	-
COOK ISLANDS	6,516	0	-100.00	9,665	0	-100.00
TONGA	0	7,661	-	0	5,974	-
EAST TIMOR	0	737	-	0	1,395	-
UNITED STATES	48,986,074	51,025,463	4.16	61,230,640	34,679,063	-43.36
CANADA	0	2,622	-	0	7,051	-
MEXICO	0	104,000	-	0	70,683	-
GUATEMALA	103	0	-100.00	506	0	-100.00
VENEZUELA	0	95,000	-	0	82,650	-
ARGENTINA	2,430	12,510	414.81	3,818	12,902	237.93
BRAZIL	300,000	416,000	38.67	435,000	345,696	-20.53
URUGUAY	18,620	0	-100.00	33,168	0	-100.00
EL SALVADOR	19,500	0	-100.00	21,158	0	-100.00
COSTA RICA	78,000	0	-100.00	82,836	0	-100.00
UNITED KINGDOM	4,235	6,851	61.77	21,743	36,642	68.52
NETHERLANDS	134,634,050	81,827,458	-39.22	170,365,571	52,692,480	-69.07
FRANCE	0	3,560	-	0	51,212	-
GERMANY, FED. REP. OF	21	1,184	5,538.10	178	1,625	812.92
SWITZERLAND	602	0	-100.00	3,317	0	-100.00
DENMARK	0	249,984	-	0	150,615	-
NORWAY	280	0	-100.00	2,297	0	-100.00
SWEDEN	154	1,299,848	843,957.14	672	819,404	121,835.12
IRELAND	62,000	0	-100.00	2,480	0	-100.00
ITALY	5,420,000	400	-99.99	8,131,000	14,800	-99.82
SPAIN	5,191,227	589,085	-88.65	7,317,943	297,452	-95.94
GREECE	1,840,255	79,290	-95.69	1,964,743	74,353	-96.22
DEMOCRATIC REPUBLIC OF THE C	1,000,000	0	-100.00	1,147,030	0	-100.00
POLAND	318,750	0	-100.00	368,963	0	-100.00
ROMANIA	1,194,186	676,531	-43.35	1,810,171	506,938	-72.00
BULGARIA	275,670	431,352	56.47	426,566	341,387	-19.97
KAZAKHSTAN	328,050	417,698	27.33	424,715	368,752	-13.18
TAJIKISTAN	183,870	0	-100.00	264,364	0	-100.00
UKRAINE	6,461,257	7,991,302	23.68	8,593,953	7,395,715	-13.94
UZBEKISTAN	784,869	443,419	-43.50	1,111,246	401,925	-63.83
LITHUANIA	70	65,610	93,628.57	437	54,456	12,361.33
LATVIA	71,160	100,780	41.62	101,885	81,610	-19.90
GEORGIA	173,952	107,297	-38.32	257,765	101,855	-60.49
CROATIA	72,000	90,000	25.00	78,469	73,064	-6.89
BOSNIA AND HERZEGOVINA	819	0	-100.00	3,818	0	-100.00
MALTA	66	12	-81.82	770	163	-78.83
SLOVENIA	0	164,693	-	0	121,150	-
CZECH REPUBLIC	125	6,768	5,314.40	1,300	10,392	699.38

TABEL 5. PERKEMBANGAN EKSPOR INDONESIA MENURUT KOMODITI DAN NEGARA TUJUAN

JENIS BARANG	BERAT BERSIH (KG)		PERUB	NILAI FOB (US \$)		PERUB
	JAN-AGT 2008	JAN-AGT 2009	%	JAN-AGT 2008	JAN-AGT 2009	%
	(1)	(2)	(3)	(4)	(5)	(6)
RUSSIA FEDERATION	20,466,208	16,078,978	-21.44	27,614,033	14,577,312	-47.21
<b>-STEARIN</b>	<b>92,247,022</b>	<b>99,051,786</b>	<b>7.38</b>	<b>101,023,209</b>	<b>68,048,304</b>	<b>-32.64</b>
JAPAN	1,797,357	1,609,307	-10.46	2,036,375	1,281,806	-37.05
HONG KONG	354,975	70,000	-80.28	412,538	44,870	-89.12
KOREA, REPUBLIC OF	4,282,150	7,785,140	81.80	4,678,622	5,811,793	24.22
TAIWAN	10,119,223	11,895,148	17.55	10,849,399	8,201,161	-24.41
CHINA	39,131,144	36,605,496	-6.45	42,599,265	24,251,201	-43.07
THAILAND	4,735,123	5,075,443	7.19	5,436,566	3,627,597	-33.27
SINGAPORE	464,999	824,653	77.35	580,422	611,279	5.32
PHILIPPINES	1,499,903	1,250,280	-16.64	1,708,663	922,784	-45.99
MALAYSIA	51,300	1,111,932	2,067.51	57,730	568,373	884.54
MYANMAR (FORM. BURMA)	271,000	119,500	-55.90	314,637	87,693	-72.13
VIET NAM	2,391,424	1,993,990	-16.62	2,675,387	1,398,303	-47.73
INDIA	464,350	940,416	102.52	496,533	650,964	31.10
PAKISTAN	133,000	102,000	-23.31	151,186	58,980	-60.99
BANGLADESH	3,276,000	3,057,000	-6.68	3,530,602	1,788,361	-49.35
SRI LANKA	201,518	193,450	-4.00	240,343	138,568	-42.35
IRAN (ISLAMIC REPUBLIC OF)	332,500	1,279,000	284.66	360,222	1,004,867	178.96
ISRAEL	0	97,999	-	0	72,240	-
JORDAN	48,000	86,794	80.82	53,568	75,894	41.68
LEBANON	17,000	0	-100.00	20,740	0	-100.00
SYRIA ARAB REPUBLIC	99,000	264,963	167.64	95,834	155,692	62.46
TURKEY	10,366,241	10,603,262	2.29	11,205,046	8,172,159	-27.07
UNITED ARAB EMIRATES	39,000	106,000	171.79	46,662	75,132	61.01
EGYPT	749,313	381,500	-49.09	837,823	259,154	-69.07
MOROCCO	16,850	0	-100.00	20,557	0	-100.00
TANZANIA, UNITED REPUBLIC OF	0	17,000	-	0	12,495	-
KENYA	17,000	85,585	403.44	20,100	53,985	168.58
MOZAMBIQUE	17,500	0	-100.00	21,000	0	-100.00
GHANA	17,500	34,000	94.29	18,550	19,312	4.11
CAMEROON	17,000	0	-100.00	20,400	0	-100.00
NIGERIA	222,000	289,000	30.18	269,710	200,365	-25.71
COTE D'IVOIRE	0	68,000	-	0	38,624	-
SOUTH AFRICA	352,015	449,382	27.66	375,361	318,102	-15.25
AUSTRALIA	262,121	116,887	-55.41	305,277	89,487	-70.69
NEW ZEALAND	0	17,000	-	0	16,320	-
EAST TIMOR	0	1,112	-	0	173	-
UNITED STATES	675,120	673,582	-0.23	824,033	523,074	-36.52
CANADA	65,000	73,000	12.31	79,911	50,111	-37.29
CHILE	23,999	40,849	70.21	29,683	25,748	-13.26
VENEZUELA	0	67,500	-	0	49,070	-
BRAZIL	17,000	0	-100.00	20,230	0	-100.00
COLOMBIA	0	186,000	-	0	142,038	-
ECUADOR	34,000	34,000	0.00	42,500	24,480	-42.40
PERU	51,000	51,000	0.00	59,126	34,935	-40.91
UNITED KINGDOM	670,000	305,500	-54.40	669,574	228,721	-65.84
NETHERLANDS	5,267,678	8,891,215	68.79	5,596,689	5,364,930	-4.14
FRANCE	72,835	192,000	163.61	86,958	132,736	52.64
GERMANY, FED. REP. OF	850,000	155,333	-81.73	931,915	111,787	-88.00
BELGIUM	0	51,000	-	0	28,050	-
SWEDEN	14,000	0	-100.00	15,839	0	-100.00
FINLAND	0	24,000	-	0	22,944	-
ITALY	179,000	100,000	-44.13	210,718	74,153	-64.81
SPAIN	596,000	723,294	21.36	700,217	506,533	-27.66
PORTUGAL	696,000	123,999	-82.18	835,295	85,672	-89.74
GREECE	97,000	32,000	-67.01	103,936	21,440	-79.37
POLAND	117,497	68,000	-42.13	129,496	57,512	-55.59
BULGARIA	131,388	64,263	-51.09	152,125	56,658	-62.76
UKRAINE	388,999	101,999	-73.78	439,704	78,375	-82.18
LATVIA	50,000	32,000	-36.00	54,627	25,488	-53.34
RUSSIA FEDERATION	504,000	530,013	5.16	601,515	396,115	-34.15
<b>-ASAM BERLEMAK LAIN</b>	<b>502,032,693</b>	<b>453,756,913</b>	<b>-9.62</b>	<b>420,244,022</b>	<b>255,379,529</b>	<b>-39.23</b>
JAPAN	7,857,351	5,335,778	-32.09	11,272,403	4,737,710	-57.97
HONG KONG	65,910	2,880	-95.63	43,649	3,271	-92.51
KOREA, REPUBLIC OF	19,929,553	31,245,919	56.78	14,263,771	14,183,669	-0.56
TAIWAN	587,760	3,712,176	531.58	447,002	2,141,950	379.18
CHINA	20,641,839	31,358,811	51.92	25,618,655	23,699,022	-7.49
THAILAND	2,365,444	3,597,331	52.08	3,790,829	4,348,318	14.71
SINGAPORE	15,625,885	17,534,224	12.21	20,953,622	15,230,209	-27.31
PHILIPPINES	40,093	3,472,535	8,561.20	49,844	3,213,366	6,346.85
MALAYSIA	16,949,004	11,550,426	-31.85	19,549,457	8,364,434	-57.21
MYANMAR (FORM. BURMA)	7,338,952	2,874,914	-60.83	3,986,424	885,524	-77.79

TABEL 5. PERKEMBANGAN EKSPOR INDONESIA MENURUT KOMODITI DAN NEGARA TUJUAN

JENIS BARANG	BERAT BERSIH (KG)		PERUB	NILAI FOB (US \$)		PERUB
	JAN-AGT 2008	JAN-AGT 2009	%	JAN-AGT 2008	JAN-AGT 2009	%
	(1)	(2)	(3)	(4)	(5)	(6)
NEPAL	36,260	0	-100.00	14,340	0	-100.00
VIET NAM	974	58,565	5,912.83	1,759	42,387	2,309.72
INDIA	181,221,059	99,978,417	-44.83	115,709,937	46,033,119	-60.22
PAKISTAN	8,042,566	13,771,291	71.23	3,652,708	4,570,473	25.13
BANGLADESH	377,000	2,570,914	581.94	170,388	1,103,415	547.59
SRI LANKA	3,451,233	6,912,370	100.29	3,477,419	4,950,805	42.37
IRAN (ISLAMIC REPUBLIC OF)	132,480	1,776,559	1,241.00	211,726	1,803,944	752.02
SAUDI ARABIA	72,000	48,180	-33.08	101,620	54,726	-46.15
JORDAN	4,034,560	40,085	-99.01	2,733,049	38,593	-98.59
SYRIA ARAB REPUBLIC	69,120	0	-100.00	87,644	0	-100.00
TURKEY	1,431,447	4,225,925	195.22	1,879,047	2,767,411	47.28
UNITED ARAB EMIRATES	30,400	700,330	2,203.72	105,836	703,200	564.42
EGYPT	3,556,732	8,243,720	131.78	2,322,490	3,617,772	55.77
TUNISIA	500,000	705,000	41.00	286,000	244,988	-14.34
ALGERIA	0	31,000	-	0	32,519	-
ETHIOPIA	36,260	0	-100.00	27,558	0	-100.00
TANZANIA, UNITED REPUBLIC OF	3,150,010	2,950,000	-6.35	2,067,308	1,367,000	-33.88
MADAGASCAR	37,240	164,390	341.43	13,034	71,690	450.02
MOZAMBIQUE	8,105,104	1,778,400	-78.06	5,197,694	939,368	-81.93
TOGO	126,910	409,240	222.46	105,335	143,080	35.83
ANGOLA	0	2,550,000	-	0	1,428,000	-
CAMEROON	878	0	-100.00	225	0	-100.00
NIGERIA	7,500,000	6,041,906	-19.44	4,417,500	2,165,833	-50.97
COTE D'IVOIRE	6,600,000	0	-100.00	3,950,250	0	-100.00
SENEGAL	72,250	220,000	204.50	46,050	91,300	98.26
MAURITANIA	0	2,500,000	-	0	952,500	-
DJIBOUTI	657,120	562,537	-14.39	493,728	303,696	-38.49
SOUTH AFRICA	3,941,751	7,347,242	86.40	2,751,522	3,884,029	41.16
MALAWI	473,300	2,198,750	364.56	300,709	873,185	190.38
AUSTRALIA	461,034	820,985	78.07	736,251	902,789	22.62
NEW ZEALAND	3,003	7,600	153.08	5,778	6,992	21.01
EAST TIMOR	0	135	-	0	6	-
UNITED STATES	22,843,237	15,938,427	-30.23	33,839,347	16,594,172	-50.96
CANADA	64,800	28,800	-55.56	88,441	26,179	-70.40
MEXICO	461,097	534,620	15.95	620,398	581,358	-6.29
GUATEMALA	0	1,520	-	0	1,550	-
VENEZUELA	14,400	0	-100.00	22,680	0	-100.00
ARGENTINA	441,875	798,836	80.78	629,461	672,940	6.91
BRAZIL	6,249,370	3,278,686	-47.54	8,771,162	3,160,645	-63.97
COLOMBIA	75,380	171,100	126.98	135,503	175,161	29.27
URUGUAY	14,400	14,400	0.00	23,573	13,997	-40.62
ECUADOR	14,400	30,400	111.11	21,600	27,512	27.37
JAMAICA	2,761	2,905	5.22	4,449	3,106	-30.19
COSTA RICA	84,800	0	-100.00	61,904	0	-100.00
UNITED KINGDOM	427,855	190,804	-55.40	673,339	204,079	-69.69
NETHERLANDS	39,572,111	42,658,778	7.80	53,707,360	31,887,100	-40.63
FRANCE	180,940	40,410	-77.67	457,158	79,325	-82.65
GERMANY, FED. REP. OF	2,063,434	1,776,774	-13.89	3,860,542	2,316,843	-39.99
BELGIUM	95,674	35,548	-62.84	127,434	55,107	-56.76
DENMARK	5,000,000	5,739,690	14.79	3,362,600	2,693,336	-19.90
SWEDEN	0	9,999,790	-	0	2,989,937	-
ITALY	6,832,089	36,099,831	428.39	4,850,288	15,091,573	211.15
SPAIN	92,013,911	57,293,157	-37.73	58,059,225	22,029,738	-62.06
GREECE	35,839	79,903	122.95	52,675	83,951	59.38
DEMOCRATIC REPUBLIC OF THE C	0	42,000	-	0	45,864	-
ROMANIA	6,903	0	-100.00	11,788	0	-100.00
BULGARIA	14,935	19,800	32.57	20,534	25,086	22.17
UKRAINE	0	1,580,199	-	0	611,240	-
RUSSIA FEDERATION	0	102,000	-	0	109,437	-
<b>-ALAT LISTRIK</b>	<b>374,603,629</b>	<b>291,557,221</b>	<b>-22.17</b>	<b>3,439,189,708</b>	<b>2,832,889,517</b>	<b>-17.63</b>
JAPAN	44,455,115	26,378,185	-40.66	625,534,391	398,519,181	-36.29
HONG KONG	7,752,477	5,724,256	-26.16	134,002,820	102,544,974	-23.48
KOREA, DEMOCRATIC PEOPLE'S R	458	0	-100.00	14,764	0	-100.00
KOREA, REPUBLIC OF	3,722,772	2,455,593	-34.04	47,545,461	46,556,114	-2.08
TAIWAN	3,109,834	1,658,472	-46.67	41,277,676	27,524,316	-33.32
CHINA	6,603,820	4,060,630	-38.51	91,447,383	64,835,627	-29.10
MONGOLIA	5,405	0	-100.00	37,115	0	-100.00
MACAU	19,235	0	-100.00	150,700	0	-100.00
PAPUA NEW GUINEA	4,094,880	3,903,521	-4.67	8,041,217	7,461,168	-7.21
THAILAND	21,945,640	11,815,357	-46.16	135,670,327	82,354,772	-39.30
SINGAPORE	34,186,322	22,155,242	-35.19	962,203,379	706,624,321	-26.56
PHILIPPINES	12,058,328	14,155,564	17.39	68,354,988	87,905,729	28.60
MALAYSIA	20,351,094	19,015,416	-6.56	123,135,966	115,584,190	-6.13

TABEL 5. PERKEMBANGAN EKSPOR INDONESIA MENURUT KOMODITI DAN NEGARA TUJUAN

JENIS BARANG	BERAT BERSIH (KG)		PERUB	NILAI FOB (US \$)		PERUB
	JAN-AGT 2008	JAN-AGT 2009	%	JAN-AGT 2008	JAN-AGT 2009	%
	(1)	(2)	(3)	(4)	(5)	(6)
MYANMAR (FORM. BURMA)	274,183	502,797	83.38	1,675,743	1,260,742	-24.77
CAMBODIA	160,412	22,771	-85.80	625,772	92,431	-85.23
BRUNEI DARUSSALAM	497,185	706,537	42.11	2,910,208	5,823,418	100.10
LAO PEOPLE'S DEMOCRATIC REPL	25	5,328	21,212.00	547	107,361	19,527.24
NEPAL	24,473	14	-99.94	104,400	745	-99.29
VIET NAM	14,725,432	9,875,540	-32.94	68,684,188	51,146,089	-25.53
MALDIVES	118,286	63,502	-46.31	261,302	214,370	-17.96
INDIA	16,947,120	15,425,978	-8.98	49,491,106	49,044,615	-0.90
PAKISTAN	1,353,631	950,309	-29.80	6,601,001	2,919,199	-55.78
BANGLADESH	138,985	196,464	41.36	656,529	5,121,853	680.14
SRI LANKA	907,416	1,654,001	82.28	3,453,268	4,992,263	44.57
AFGHANISTAN	228,516	169,268	-25.93	764,133	401,282	-47.49
IRAQ	7,508	37,343	397.38	15,785	78,515	397.40
IRAN (ISLAMIC REPUBLIC OF)	645,728	1,677,758	159.82	2,251,284	18,598,365	726.12
SAUDI ARABIA	8,438,970	5,332,993	-36.81	29,015,828	14,736,100	-49.21
ISRAEL	164,670	94,721	-42.48	832,410	485,659	-41.66
KUWAIT	1,306,055	672,194	-48.53	5,991,683	1,998,313	-66.65
JORDAN	454,769	382,856	-15.81	1,339,672	945,379	-29.43
LEBANON	880,970	1,109,327	25.92	3,252,543	2,776,675	-14.63
PALESTINA	126,160	0	-100.00	534,869	0	-100.00
YEMEN	1,107,880	1,787,274	61.32	3,934,001	4,739,323	20.47
OMAN	1,240,626	840,880	-32.22	6,442,560	2,613,265	-59.44
SYRIA ARAB REPUBLIC	135,448	161,339	19.12	424,117	1,222,187	188.17
TURKEY	2,381,352	1,443,008	-39.40	9,130,498	2,743,055	-69.96
UNITED ARAB EMIRATES	29,748,799	15,296,033	-48.58	147,207,988	66,807,354	-54.62
QATAR	2,252,140	2,131,397	-5.36	12,007,044	12,826,163	6.82
BAHRAIN	800,115	266,874	-66.65	7,115,788	613,382	-91.38
CYPRUS	189,785	137,007	-27.81	651,280	289,648	-55.53
EGYPT	3,246,883	2,098,061	-35.38	8,607,360	8,044,066	-6.54
LIBYAN ARAB JAMAHIRIYA	200,819	381,346	89.90	879,325	969,560	10.26
MOROCCO	635,554	349,122	-45.07	2,351,191	1,200,734	-48.93
TUNISIA	271,058	206,540	-23.80	1,842,760	1,046,582	-43.21
ALGERIA	672,049	991,201	47.49	1,997,264	5,450,011	172.87
SUDAN	8,065,950	7,107,462	-11.88	23,269,741	14,721,627	-36.73
ERITREA	359,776	219,987	-38.85	653,734	384,974	-41.11
NAMIBIA	9,494	0	-100.00	22,153	0	-100.00
ETHIOPIA	138,711	1,877,206	1,253.32	586,861	5,418,110	823.24
TANZANIA, UNITED REPUBLIC OF	320,284	787,126	145.76	1,443,920	1,831,430	26.84
MADAGASCAR	86,451	20,286	-76.53	313,222	261,231	-16.60
SOMALIA	0	15,357	-	0	36,496	-
KENYA	957,686	1,114,459	16.37	3,838,538	4,882,221	27.19
MOZAMBIQUE	472,157	279,599	-40.78	1,373,416	528,214	-61.54
BOTSWANA	0	84	-	0	357	-
EQUATORIAL GUINEA	72,315	166,939	130.85	138,804	311,106	124.13
TOGO	162,932	302,925	85.92	654,861	2,118,780	223.55
GHANA	1,581,705	603,687	-61.83	6,020,898	1,212,555	-79.86
LIBERIA	21,793	38,546	76.87	71,429	89,390	25.15
GUINEA	124,081	149,726	20.67	213,550	368,240	72.44
ANGOLA	172,784	144,796	-16.20	667,195	386,345	-42.09
CONGO	430	22,123	5,044.88	2,464	51,020	1,970.62
CAMEROON	339,381	240,542	-29.12	943,661	472,904	-49.89
NIGERIA	1,971,860	1,597,054	-19.01	11,251,513	4,279,976	-61.96
SIERRA LEONE	0	32,144	-	0	70,920	-
GABON	133,848	8,627	-93.55	537,786	32,124	-94.03
COTE D'IVOIRE	40,426	105,150	160.10	151,102	928,907	514.75
SENEGAL	171,684	126,316	-26.43	587,456	236,744	-59.70
MAURITANIA	83,799	9,247	-88.97	250,050	17,100	-93.16
MALI	4,011	34	-99.15	60,199	169	-99.72
BENIN	357,807	404,453	13.04	1,166,449	832,524	-28.63
BURKINA FASO	18	3,771	20,850.00	487	8,246	1,593.22
GAMBIA	16,499	1,442	-91.26	12,625	5,028	-60.17
SEYCHELLES	8,673	0	-100.00	36,740	0	-100.00
UGANDA	113,397	114,541	1.01	355,209	429,542	20.93
CENTRAL AFRICAN REPUBLIC	30,862	0	-100.00	71,279	0	-100.00
NIGER	0	4,359	-	0	9,363	-
CHAD	0	82	-	0	365	-
DJIBOUTI	319,890	835,748	161.26	1,086,602	1,999,711	84.03
SAO TOME AND PRINCIPE	0	1,194	-	0	450	-
SWAZILAND	143	1	-99.30	15,469	43	-99.72
SOUTH AFRICA	1,832,277	1,560,707	-14.82	6,665,800	5,368,243	-19.47
ZIMBABWE	5,814	0	-100.00	17,756	0	-100.00
ZAMBIA	51,417	25	-99.95	143,944	123	-99.91
MALAWI	2,824	0	-100.00	9,632	0	-100.00
BURUNDI	0	72,571	-	0	186,255	-

TABEL 5. PERKEMBANGAN EKSPOR INDONESIA MENURUT KOMODITI DAN NEGARA TUJUAN

JENIS BARANG	BERAT BERSIH (KG)		PERUB	NILAI FOB (US \$)		PERUB
	JAN-AGT 2008	JAN-AGT 2009	%	JAN-AGT 2008	JAN-AGT 2009	%
	(1)	(2)	(3)	(4)	(5)	(6)
MAURITIUS	48,782	46,977	-3.70	190,853	138,856	-27.24
RWANDA	2,203	0	-100.00	15,407	0	-100.00
VIRGIN ISLANDS (BRITISH)	236	321	36.02	3,092	2,997	-3.07
AUSTRALIA	10,529,951	6,584,115	-37.47	81,460,447	52,053,180	-36.10
NEW ZEALAND	1,403,648	3,257,801	132.10	7,781,261	19,944,380	156.31
GUAM	52	0	-100.00	1,189	0	-100.00
NEW CALEDONIA	278,722	5,151	-98.15	4,136,087	22,255	-99.46
VANUATU	140,382	60,371	-57.00	315,541	130,730	-58.57
AMERICAN SAMOA	14,370	0	-100.00	42,775	0	-100.00
COOK ISLANDS	2,819	0	-100.00	1,752	0	-100.00
FIJI	287,355	220,541	-23.25	764,199	553,347	-27.59
KIRIBATI	0	146	-	0	5,690	-
SAMOA	654,547	286,544	-56.22	5,266,938	1,480,602	-71.89
SOLOMON ISLANDS	292,294	281,525	-3.68	609,594	711,737	16.76
TONGA	45,313	52,989	16.94	110,679	123,326	11.43
EAST TIMOR	560,994	1,692,248	201.65	878,554	2,779,144	216.33
UNITED STATES	29,371,877	26,682,969	-9.15	280,426,928	330,818,549	17.97
CANADA	1,751,430	1,175,715	-32.87	8,629,512	7,408,998	-14.14
MEXICO	3,138,438	4,080,520	30.02	14,820,229	31,588,057	113.14
GUATEMALA	858,693	457,023	-46.78	1,884,597	532,727	-71.73
NICARAGUA	36,137	86,211	138.57	157,468	290,698	84.61
PANAMA	155,377	98,222	-36.78	884,908	403,504	-54.40
CUBA	382	0	-100.00	34,610	0	-100.00
SURINAME	164,106	39,384	-76.00	655,485	108,713	-83.41
CHILE	2,142,235	1,527,527	-28.69	8,008,918	3,730,520	-53.42
VENEZUELA	524,456	567,952	8.29	2,851,691	5,035,593	76.58
ARGENTINA	657,966	1,375,238	109.01	3,278,495	5,134,999	56.63
BRAZIL	5,163,932	3,266,782	-36.74	25,928,154	15,450,434	-40.41
COLOMBIA	862,474	741,940	-13.98	3,465,338	2,048,003	-40.90
BOLIVIA	51,553	323,540	527.59	192,476	687,225	257.04
URUGUAY	8,398	29,093	246.43	33,797	126,470	274.20
PARAGUAY	101,876	65,390	-35.81	371,416	135,733	-63.46
ECUADOR	679,171	428,645	-36.89	1,544,724	1,037,101	-32.86
PERU	329,089	216,961	-34.07	1,577,564	1,219,758	-22.68
TRINIDAD AND TOBAGO	591,574	157,913	-73.31	4,001,189	320,536	-91.99
JAMAICA	18,519	59,865	223.26	87,202	151,822	74.10
BELIZE	0	111	-	0	1,064	-
DOMINICAN REPUBLIC	207,021	104,208	-49.66	826,179	276,766	-66.50
EL SALVADOR	161,888	0	-100.00	968,385	0	-100.00
COSTA RICA	7,057	64,652	816.14	50,796	280,870	452.94
HAITI	165,353	18,277	-88.95	444,913	46,035	-89.65
ARUBA	18,859	2,155	-88.57	52,828	9,900	-81.26
FRENCH POLYNESIA	18,653	6,301	-66.22	147,655	33,380	-77.39
GRENADA	0	15,754	-	0	31,371	-
NETHERLANDS ANTILLES	4,505	28,296	528.10	20,551	76,086	270.23
SAINT LUCIA	0	59,591	-	0	131,481	-
SAN MARINO	4,833	9,666	100.00	66,564	123,600	85.69
UNITED KINGDOM	13,688,261	15,467,561	13.00	48,289,736	47,525,009	-1.58
NETHERLANDS	4,029,955	3,820,350	-5.20	22,252,921	31,409,094	41.15
FRANCE	3,044,093	3,204,673	5.28	89,171,887	117,845,822	32.16
GERMANY, FED. REP. OF	3,200,967	3,136,299	-2.02	39,790,511	40,085,919	0.74
AUSTRIA	110,191	34,028	-69.12	1,957,077	1,223,006	-37.51
BELGIUM	3,427,032	1,561,174	-54.45	9,963,913	6,703,032	-32.73
SWITZERLAND	246,024	420,865	71.07	2,741,375	2,632,792	-3.96
LUXEMBOURG	424	0	-100.00	31,192	0	-100.00
DENMARK	26,152	150,526	475.58	647,764	10,908,373	1,584.00
NORWAY	19,105	43,395	127.14	188,899	233,758	23.75
SWEDEN	416,334	374,010	-10.17	3,405,460	13,451,699	295.00
FINLAND	23,504	4,094	-82.58	420,949	131,379	-68.79
IRELAND	77,228	20,131	-73.93	186,173	85,389	-54.13
ITALY	4,036,167	2,404,031	-40.44	12,344,891	11,351,854	-8.04
SPAIN	8,149,117	5,904,383	-27.55	27,516,502	21,834,400	-20.65
PORTUGAL	457,624	367,383	-19.72	853,282	2,043,189	139.45
MONTSERRAT	0	438	-	0	3,031	-
GREECE	2,239,662	2,687,374	19.99	6,736,692	6,128,182	-9.03
DEMOCRATIC REPUBLIC OF THE C	219,310	37,814	-82.76	792,829	80,389	-89.86
HUNGARY	602,090	51,096	-91.51	2,940,763	1,356,669	-53.87
POLAND	437,274	1,103,537	152.37	9,256,341	35,121,393	279.43
ROMANIA	96,278	43,463	-54.86	626,702	518,766	-17.22
BULGARIA	58	23,102	39,731.03	2,996	348,779	11,541.49
YUGOSLAVIA	1	0	-100.00	2	0	-100.00
ALBANIA	2,392	11,940	399.16	10,948	45,842	318.72
AZERBAIJAN	0	354	-	0	49,684	-
BELARUS	76,584	16	-99.98	235,008	31	-99.99

TABEL 5. PERKEMBANGAN EKSPOR INDONESIA MENURUT KOMODITI DAN NEGARA TUJUAN

JENIS BARANG	BERAT BERSIH (KG)		PERUB	NILAI FOB (US \$)		PERUB
	JAN-AGT 2008	JAN-AGT 2009	%	JAN-AGT 2008	JAN-AGT 2009	%
	(1)	(2)	(3)	(4)	(5)	(6)
KAZAKHSTAN	123,862	10,304	-91.68	380,924	40,403	-89.39
UKRAINE	222,434	72,962	-67.20	758,498	247,995	-67.30
UZBEKISTAN	10,214	0	-100.00	34,406	0	-100.00
LITHUANIA	23,487	1	-100.00	94,454	40	-99.96
LATVIA	0	161	-	0	4,141	-
ESTONIA	2,881	0	-100.00	42,233	0	-100.00
GEORGIA	82,851	0	-100.00	229,371	0	-100.00
CROATIA	6,017	0	-100.00	91,846	0	-100.00
MALTA	52,426	0	-100.00	216,684	0	-100.00
SLOVAKIA	86,140	467,404	442.61	725,297	11,579,936	1,496.58
SLOVENIA	9	0	-100.00	14	0	-100.00
CZECH REPUBLIC	724,706	1,206,186	66.44	9,159,025	24,892,259	171.78
RUSSIA FEDERATION	565,694	489,201	-13.52	2,997,024	3,121,096	4.14
<b>-DIODE TRANSISTOR</b>	<b>614,502</b>	<b>668,689</b>	<b>8.82</b>	<b>103,125,157</b>	<b>74,627,434</b>	<b>-27.63</b>
JAPAN	93,499	87,720	-6.18	45,805,196	27,650,639	-39.63
HONG KONG	52,399	51,626	-1.48	23,152,313	21,142,167	-8.68
KOREA, REPUBLIC OF	3,101	7,488	141.47	318,583	2,580,025	709.84
TAIWAN	8,634	4,733	-45.18	1,549,426	1,252,953	-19.13
CHINA	14,092	6,650	-52.81	4,300,257	2,869,231	-33.28
THAILAND	2,142	4,346	102.89	50,738	21,650	-57.33
SINGAPORE	414,806	334,756	-19.30	20,546,469	11,135,294	-45.80
PHILIPPINES	1,031	7,921	668.28	17,126	1,271,210	7,322.69
MALAYSIA	6,328	58,402	822.91	711,163	1,037,407	45.87
BRUNEI DARUSSALAM	156	0	-100.00	485	0	-100.00
VIET NAM	23	268	1,065.22	966	3,616	274.33
INDIA	137	9	-93.43	370,318	634	-99.83
PAKISTAN	51	2,021	3,862.75	187	7,473	3,896.26
BANGLADESH	0	76	-	0	168	-
SRI LANKA	0	154	-	0	1,529	-
IRAN (ISLAMIC REPUBLIC OF)	1	87,572	8,757,100.00	75	1,029,847	1,373,029.33
ISRAEL	0	1	-	0	1,279	-
UNITED ARAB EMIRATES	17	98	476.47	169	802	374.56
AUSTRALIA	0	18	-	0	2,038	-
SOLOMON ISLANDS	0	1	-	0	13	-
EAST TIMOR	0	457	-	0	136	-
UNITED STATES	6,401	2,413	-62.30	1,678,091	850,408	-49.32
CANADA	1	4	300.00	5	15,900	317,900.00
MEXICO	1	6,200	619,900.00	1	1,791,624	179,162,300.00
PANAMA	19	1	-94.74	970	1	-99.90
CUBA	48	0	-100.00	45,528	0	-100.00
CHILE	0	6	-	0	96	-
ARGENTINA	7	0	-100.00	125	0	-100.00
BRAZIL	5	23	360.00	16	911	5,593.75
PERU	0	5	-	0	53	-
UNITED KINGDOM	5,287	1,527	-71.12	530,533	173,332	-67.33
NETHERLANDS	24	8	-66.67	830	215	-74.10
FRANCE	0	9	-	0	640	-
GERMANY, FED. REP. OF	5,957	3,976	-33.25	3,737,568	1,749,565	-53.19
AUSTRIA	186	0	-100.00	2,603	0	-100.00
BELGIUM	0	4	-	0	38	-
NORWAY	0	1	-	0	724	-
SWEDEN	4	0	-100.00	2,706	0	-100.00
FINLAND	134	17	-87.31	302,085	16,530	-94.53
GREECE	0	2	-	0	27	-
POLAND	0	172	-	0	19,229	-
ROMANIA	4	0	-100.00	186	0	-100.00
KAZAKHSTAN	2	2	0.00	10	27	170.00
UKRAINE	3	0	-100.00	4	0	-100.00
ESTONIA	1	0	-100.00	420	0	-100.00
RUSSIA FEDERATION	1	2	100.00	5	3	-40.00
<b>-AUDIO VISUAL</b>	<b>63,787,528</b>	<b>88,502,286</b>	<b>38.75</b>	<b>1,733,894,236</b>	<b>2,158,384,478</b>	<b>24.48</b>
JAPAN	5,244,936	4,393,658	-16.23	162,389,167	141,571,673	-12.82
HONG KONG	2,222,876	1,673,177	-24.73	150,422,962	110,083,800	-26.82
KOREA, DEMOCRATIC PEOPLE'S R	0	862	-	0	114,938	-
KOREA, REPUBLIC OF	976,620	1,801,585	84.47	94,391,813	101,899,168	7.95
TAIWAN	182,664	289,952	58.74	2,838,881	4,983,256	75.54
CHINA	1,779,482	1,406,424	-20.96	97,808,367	90,697,755	-7.27
MACAU	0	4,900	-	0	137,073	-
PAPUA NEW GUINEA	104,883	35,122	-66.51	566,613	339,547	-40.07
THAILAND	2,794,510	4,636,052	65.90	21,011,736	38,288,861	82.23
SINGAPORE	8,948,666	7,240,344	-19.09	282,162,066	201,827,398	-28.47
PHILIPPINES	612,660	4,620,025	654.09	4,110,679	54,100,324	1,216.09

TABEL 5. PERKEMBANGAN EKSPOR INDONESIA MENURUT KOMODITI DAN NEGARA TUJUAN

JENIS BARANG	BERAT BERSIH (KG)		PERUB	NILAI FOB (US \$)		PERUB
	JAN-AGT 2008	JAN-AGT 2009	%	JAN-AGT 2008	JAN-AGT 2009	%
	(1)	(2)	(3)	(4)	(5)	(6)
MALAYSIA	4,096,510	3,610,714	-11.86	66,866,730	56,001,447	-16.25
MYANMAR (FORM. BURMA)	79,414	91,523	15.25	198,223	382,431	92.93
CAMBODIA	9,985	20,225	102.55	21,000	136,224	548.69
BRUNEI DARUSSALAM	43,330	31,999	-26.15	454,309	66,391	-85.39
NEPAL	3,004	18,131	503.56	13,573	123,879	812.69
VIET NAM	733,800	681,430	-7.14	12,819,008	8,443,211	-34.14
MALDIVES	267	1,961	634.46	2,543	2,277	-10.46
INDIA	277,803	1,844,571	563.99	8,239,399	22,995,189	179.09
PAKISTAN	174,047	196,926	13.15	756,118	1,183,703	56.55
BANGLADESH	16,880	14,668	-13.10	88,036	106,745	21.25
SRI LANKA	33,499	101,737	203.70	214,182	768,048	258.60
IRAQ	50,186	94,624	88.55	1,497,586	1,480,753	-1.12
IRAN (ISLAMIC REPUBLIC OF)	631	1,030,064	163,143.11	3,466	13,648,763	393,690.05
SAUDI ARABIA	954,678	1,578,830	65.38	10,105,374	12,202,873	20.76
ISRAEL	716,967	265,187	-63.01	21,950,230	6,425,033	-70.73
KUWAIT	273,346	180,880	-33.83	7,081,595	3,121,757	-55.92
JORDAN	75,169	157,909	110.07	1,134,237	1,237,736	9.12
LEBANON	22,686	67,046	195.54	672,212	1,168,049	73.76
YEMEN	248,534	207,689	-16.43	1,107,184	552,776	-50.07
OMAN	136,797	134,691	-1.54	6,394,852	1,258,024	-80.33
SYRIA ARAB REPUBLIC	339,136	188,980	-44.28	1,426,503	1,090,586	-23.55
TURKEY	146,105	641,779	339.26	5,909,096	15,138,904	156.20
UNITED ARAB EMIRATES	3,509,271	4,393,138	25.19	59,148,205	59,580,617	0.73
QATAR	111,786	175,459	56.96	2,358,363	3,245,786	37.63
BAHRAIN	7,076	24,617	247.89	191,349	481,561	151.67
CYPRUS	67	124	85.07	10,998	22,512	104.69
EGYPT	147,332	104,398	-29.14	3,414,745	1,789,974	-47.58
LIBYAN ARAB JAMAHIRIYA	2,977	28,682	863.45	31,500	605,672	1,822.77
MOROCCO	8,438	410,351	4,763.13	248,172	4,847,624	1,853.33
TUNISIA	2	15,043	752,050.00	127	289,557	227,897.64
ALGERIA	0	21,075	-	0	406,114	-
SUDAN	85,248	17,815	-79.10	875,815	104,404	-88.08
NAMIBIA	0	49	-	0	9,223	-
ETHIOPIA	44,949	60,837	35.35	108,019	223,774	107.16
TANZANIA, UNITED REPUBLIC OF	729	45,900	6,196.30	363	507,813	139,793.39
KENYA	17,362	133,152	666.92	49,269	1,501,346	2,947.24
MOZAMBIQUE	0	9,500	-	0	44,000	-
EQUATORIAL GUINEA	0	38	-	0	2,509	-
TOGO	0	796	-	0	1,518	-
GHANA	50,026	266,605	432.93	232,317	1,125,341	384.40
LIBERIA	0	9	-	0	383	-
GUINEA	0	272	-	0	367	-
ANGOLA	50,543	139,714	176.43	186,967	878,513	369.88
CAMEROON	268	3,888	1,350.75	155	555,194	358,089.68
NIGERIA	964,765	1,467,276	52.09	2,820,712	7,627,513	170.41
GABON	0	593	-	0	734	-
COTE D'IVOIRE	4,260	0	-100.00	75,420	0	-100.00
SENEGAL	650	0	-100.00	61,400	0	-100.00
MAURITANIA	11,655	23,310	100.00	30,350	58,830	93.84
BENIN	13,003	1,698	-86.94	6,633	8,300	25.13
GAMBIA	249	558	124.10	244	545	123.36
SEYCHELLES	0	3,348	-	0	14,343	-
UGANDA	17,016	45	-99.74	125,624	679	-99.46
DJIBOUTI	24,087	0	-100.00	62,875	0	-100.00
SAO TOME AND PRINCIPE	712	914	28.37	600	811	35.17
SOUTH AFRICA	168,066	405,164	141.07	3,709,721	7,040,883	89.80
MAURITIUS	4,141	38,717	834.97	101,741	263,889	159.37
VIRGIN ISLANDS (BRITISH)	0	4	-	0	26,908	-
AUSTRALIA	975,749	4,707,939	382.49	31,495,943	98,364,111	212.31
NEW ZEALAND	298,566	406,180	36.04	8,681,264	9,423,445	8.55
NEW CALEDONIA	1	10,449	1,044,800.00	50	38,850	77,600.00
VANUATU	1,130	5,192	359.47	9,674	21,941	126.80
AMERICAN SAMOA	25	0	-100.00	229	0	-100.00
FIJI	5,550	1,949	-64.88	55,731	34,900	-37.38
SAMOA	0	3	-	0	71	-
TONGA	537	3,290	512.66	2,336	16,240	595.21
EAST TIMOR	778,132	803,435	3.25	752,056	1,830,764	143.43
UNITED STATES	8,064,918	11,859,068	47.05	246,968,304	400,164,348	62.03
CANADA	280,237	916,037	226.88	17,398,270	29,357,711	68.74
MEXICO	924,634	1,446,578	56.45	27,365,518	42,552,318	55.50
GUATEMALA	17,600	3,336	-81.05	130,658	23,269	-82.19
HONDURAS	0	4,373	-	0	72,739	-
PANAMA	281,061	318,593	13.35	7,651,626	6,688,041	-12.59
CUBA	344	0	-100.00	30,400	0	-100.00

TABEL 5. PERKEMBANGAN EKSPOR INDONESIA MENURUT KOMODITI DAN NEGARA TUJUAN

JENIS BARANG	BERAT BERSIH (KG)		PERUB	NILAI FOB (US \$)		PERUB
	JAN-AGT 2008	JAN-AGT 2009	%	JAN-AGT 2008	JAN-AGT 2009	%
	(1)	(2)	(3)	(4)	(5)	(6)
CHILE	111,687	129,043	15.54	2,378,224	1,562,322	-34.31
VENEZUELA	5,039	18,177	260.73	398,804	316,449	-20.65
ARGENTINA	20,375	248,349	1,118.89	687,725	2,401,480	249.19
BRAZIL	285,484	1,215,289	325.69	5,201,913	21,406,376	311.51
COLOMBIA	2,829	52,341	1,750.16	399,811	1,153,850	188.60
URUGUAY	1,326	1,790	34.99	75,398	56,101	-25.59
PARAGUAY	8,957	0	-100.00	261,442	0	-100.00
ECUADOR	1,318	15,588	1,082.70	9,961	236,254	2,271.79
PERU	4,931	16,035	225.19	1,077,840	1,347,812	25.05
JAMAICA	0	299	-	0	3,228	-
PUERTO RICO	2,906	8,009	175.60	583,557	330,769	-43.32
EL SALVADOR	75	42	-44.00	14,101	7,250	-48.59
COSTA RICA	218	100	-54.13	45,575	17,069	-62.55
FRENCH POLYNESIA	74	2,919	3,844.59	10,936	15,006	37.22
UNITED KINGDOM	421,101	2,075,649	392.91	21,986,839	54,150,645	146.29
NETHERLANDS	1,431,344	1,887,249	31.85	75,277,241	92,073,474	22.31
FRANCE	418,554	1,836,000	338.65	6,033,329	42,546,621	605.19
GERMANY, FED. REP. OF	3,472,544	3,280,848	-5.52	45,985,806	90,876,381	97.62
AUSTRIA	3,957	348,179	8,699.06	672,120	6,481,840	864.39
BELGIUM	5,065,013	3,341,606	-34.03	94,134,899	45,309,903	-51.87
SWITZERLAND	6,695	68,434	922.17	851,075	1,679,591	97.35
LUXEMBOURG	2	0	-100.00	9	0	-100.00
GIBRALTAR	132	60	-54.55	21,346	7,620	-64.30
DENMARK	57,682	78,818	36.64	345,467	1,443,618	317.87
NORWAY	9,134	3,585	-60.75	133,659	6,381	-95.23
SWEDEN	350,355	867,031	147.47	2,377,243	14,195,982	497.16
FINLAND	206,812	90,966	-56.02	2,947,513	1,044,234	-64.57
IRELAND	24	561	2,237.50	61	22,064	36,070.49
ITALY	153,512	1,300,798	747.36	5,003,425	35,249,506	604.51
SPAIN	149,597	910,843	508.86	3,367,116	23,954,101	611.41
PORTUGAL	1,187	296,466	24,876.07	202,594	5,259,113	2,495.89
GREECE	1,705	164,833	9,567.62	151,284	2,920,907	1,830.74
DEMOCRATIC REPUBLIC OF THE C	28,147	67,577	140.09	76,080	190,039	149.79
HUNGARY	184,588	592,033	220.73	2,946,868	14,131,259	379.53
POLAND	568,911	1,233,542	116.83	26,710,266	55,743,817	108.70
ROMANIA	25	112,290	449,060.00	37	1,962,971	5,305,227.03
BULGARIA	4,375	40,939	835.75	374,788	297,496	-20.62
YUGOSLAVIA	0	14,059	-	0	155,870	-
AZERBAIJAN	5,266	40	-99.24	174,452	11,730	-93.28
KAZAKHSTAN	4,806	59,503	1,138.10	983,177	1,328,125	35.09
UKRAINE	22,515	4,531	-79.88	4,689,436	451,800	-90.37
UZBEKISTAN	0	12,800	-	0	149,400	-
LATVIA	0	53,902	-	0	802,605	-
ESTONIA	32,588	0	-100.00	359,118	0	-100.00
GEORGIA	2,926	0	-100.00	19,772	0	-100.00
CROATIA	0	50	-	0	1,091	-
BOSNIA AND HERZEGOVINA	0	552	-	0	3,251	-
SLOVAKIA	29,897	495,193	1,556.33	1,461,364	15,135,416	935.70
SLOVENIA	10,954	0	-100.00	66,606	0	-100.00
CZECH REPUBLIC	1,494,037	1,398,820	-6.37	30,641,391	36,206,503	18.16
RUSSIA FEDERATION	1,030,691	613,372	-40.49	17,703,085	14,302,581	-19.21
<b>-FOTOGRAFI DAN OPTIK</b>	<b>2,261,874</b>	<b>2,145,802</b>	<b>-5.13</b>	<b>141,416,681</b>	<b>121,036,470</b>	<b>-14.41</b>
JAPAN	112,495	87,280	-22.41	15,194,648	11,603,403	-23.63
HONG KONG	61,529	165,566	169.09	2,142,256	2,469,623	15.28
KOREA, REPUBLIC OF	4,948	11,832	139.13	140,671	226,828	61.25
TAIWAN	2,671	246	-90.79	89,801	12,079	-86.55
CHINA	59,828	16,191	-72.94	3,359,925	1,180,343	-64.87
PAPUA NEW GUINEA	189	2	-98.94	3,967	48	-98.79
THAILAND	28,185	39,244	39.24	593,698	832,953	40.30
SINGAPORE	854,000	654,555	-23.35	79,145,794	68,095,175	-13.96
PHILIPPINES	27,512	5,012	-81.78	967,222	60,490	-93.75
MALAYSIA	166,100	184,245	10.92	9,339,381	7,886,475	-15.56
MYANMAR (FORM. BURMA)	0	43	-	0	6,500	-
BRUNEI DARUSSALAM	43	10,094	23,374.42	533	20,635	3,771.48
VIET NAM	3,560	7,063	98.40	108,026	136,625	26.47
MALDIVES	0	63	-	0	1,350	-
INDIA	86,564	74,587	-13.84	1,442,563	1,475,402	2.28
PAKISTAN	1,198	1,408	17.53	45,418	29,932	-34.10
BANGLADESH	3,225	1,606	-50.20	6,868	1,860	-72.92
SRI LANKA	656	21	-96.80	9,168	4,254	-53.60
IRAN (ISLAMIC REPUBLIC OF)	834	1	-99.88	7,632	30	-99.61
SAUDI ARABIA	1,254	1,087	-13.32	21,526	130,858	507.91
ISRAEL	0	869	-	0	27,513	-

TABEL 5. PERKEMBANGAN EKSPOR INDONESIA MENURUT KOMODITI DAN NEGARA TUJUAN

JENIS BARANG	BERAT BERSIH (KG)		PERUB	NILAI FOB (US \$)		PERUB
	JAN-AGT 2008	JAN-AGT 2009	%	JAN-AGT 2008	JAN-AGT 2009	%
	(1)	(2)	(3)	(4)	(5)	(6)
KUWAIT	20	35	75.00	256	3,965	1,448.83
JORDAN	1	0	-100.00	18	0	-100.00
LEBANON	32	189	490.63	11,215	32,783	192.31
YEMEN	1	0	-100.00	44	0	-100.00
OMAN	150	0	-100.00	1,200	0	-100.00
SYRIA ARAB REPUBLIC	726	1,145	57.71	3,847	4,980	29.45
TURKEY	2,376	5,848	146.13	94,981	100,060	5.35
UNITED ARAB EMIRATES	6,740	9,461	40.37	156,865	162,365	3.51
BAHRAIN	50	0	-100.00	1,955	0	-100.00
CYPRUS	14	0	-100.00	1,584	0	-100.00
EGYPT	696	0	-100.00	26,299	0	-100.00
MOROCCO	38	843	2,118.42	5,044	26,522	425.81
TUNISIA	21	13	-38.10	5,104	3,770	-26.14
ALGERIA	36	24	-33.33	793	437	-44.89
ETHIOPIA	0	84	-	0	550	-
KENYA	64	0	-100.00	1,863	0	-100.00
REUNION	0	6,891	-	0	9,370	-
GHANA	0	280	-	0	9,350	-
CAMEROON	367	0	-100.00	2,681	0	-100.00
NIGERIA	262	258	-1.53	2,860	6,201	116.82
SWAZILAND	0	20	-	0	4,984	-
SOUTH AFRICA	638	4,797	651.88	91,596	143,479	56.64
MAURITIUS	372	981	163.71	17,299	22,418	29.59
AUSTRALIA	9,430	9,899	4.97	136,927	80,959	-40.87
NEW ZEALAND	44	364	727.27	576	600	4.17
NEW CALEDONIA	0	400	-	0	585	-
TONGA	151	0	-100.00	120	0	-100.00
EAST TIMOR	14,078	4,991	-64.55	12,873	25,190	95.68
UNITED STATES	537,407	577,637	7.49	16,087,654	15,505,995	-3.62
CANADA	4,817	933	-80.63	685,417	76,510	-88.84
MEXICO	4,537	4,636	2.18	75,389	21,093	-72.02
PANAMA	392	0	-100.00	10,849	0	-100.00
CHILE	0	8,087	-	0	173,042	-
ARGENTINA	7,283	1,600	-78.03	84,831	29,549	-65.17
BRAZIL	9,888	7,601	-23.13	144,610	121,951	-15.67
COLOMBIA	11,194	15,462	38.13	267,584	539,102	101.47
ECUADOR	3,772	2,658	-29.53	317,041	186,739	-41.10
PERU	0	7,020	-	0	90,853	-
PUERTO RICO	0	7,340	-	0	8,000	-
BELIZE	0	893	-	0	1,041	-
DOMINICAN REPUBLIC	2,225	281	-87.37	68,130	31,036	-54.45
COSTA RICA	723	116	-83.96	38,847	5,891	-84.84
ANTIGUA AND BARBUDA	0	840	-	0	1,069	-
UNITED KINGDOM	123,613	75,937	-38.57	3,140,161	1,150,849	-63.35
NETHERLANDS	10,447	7,272	-30.39	809,962	531,525	-34.38
FRANCE	23,686	1,229	-94.81	1,316,470	207,797	-84.22
GERMANY, FED. REP. OF	44,950	66,394	47.71	2,638,988	3,864,381	46.43
AUSTRIA	0	2,653	-	0	17,021	-
BELGIUM	170	165	-2.94	5,157	6,893	33.66
SWITZERLAND	385	4,510	1,071.43	23,617	5,531	-76.58
DENMARK	2,546	2,872	12.80	433,753	490,869	13.17
NORWAY	9,179	12,250	33.46	1,701,028	2,514,731	47.84
SWEDEN	4,093	259	-93.67	7,280	7,320	0.55
FINLAND	0	36	-	0	10,718	-
ITALY	3,706	23,274	528.01	64,547	286,696	344.17
SPAIN	3,808	2,433	-36.11	244,220	104,476	-57.22
PORTUGAL	0	29	-	0	65	-
GREECE	60	278	363.33	927	1,340	44.55
HUNGARY	1	39	3,800.00	5	183	3,560.00
POLAND	0	319	-	0	74,712	-
ROMANIA	57	0	-100.00	20	0	-100.00
BULGARIA	317	410	29.34	12,292	11,999	-2.38
YUGOSLAVIA	26	0	-100.00	9,515	0	-100.00
UKRAINE	0	66	-	0	24,672	-
SLOVAKIA	445	322	-27.64	8,096	6,621	-18.22
SLOVENIA	762	619	-18.77	11,207	8,532	-23.87
CZECH REPUBLIC	287	1,192	315.33	13,987	29,089	107.97
RUSSIA FEDERATION	0	602	-	0	47,635	-
<b>-ALAT UKUR</b>	<b>556,710</b>	<b>601,266</b>	<b>8.00</b>	<b>9,552,359</b>	<b>20,840,236</b>	<b>118.17</b>
JAPAN	978	1,092	11.66	325,579	75,514	-76.81
HONG KONG	1	3,621	362,000.00	54	53,222	98,459.26
KOREA, REPUBLIC OF	3	189	6,200.00	12	1,898	15,716.67
TAIWAN	1,241	215	-82.68	2,994	8,300	177.22

TABEL 5. PERKEMBANGAN EKSPOR INDONESIA MENURUT KOMODITI DAN NEGARA TUJUAN

JENIS BARANG	BERAT BERSIH (KG)		PERUB	NILAI FOB (US \$)		PERUB
	JAN-AGT 2008	JAN-AGT 2009	%	JAN-AGT 2008	JAN-AGT 2009	%
	(1)	(2)	(3)	(4)	(5)	(6)
CHINA	2,437	2,479	1.72	168,904	140,216	-16.98
THAILAND	702	2,505	256.84	51,454	1,718,684	3,240.23
SINGAPORE	210,259	259,592	23.46	3,514,046	8,896,614	153.17
PHILIPPINES	32	0	-100.00	78	0	-100.00
MALAYSIA	94,355	99,635	5.60	674,551	250,865	-62.81
BRUNEI DARUSSALAM	98,910	9,698	-90.20	1,597,111	102,279	-93.60
VIET NAM	15,343	36,397	137.22	334,328	1,290,561	286.02
INDIA	64,943	2,226	-96.57	805,387	267,598	-66.77
PAKISTAN	190	0	-100.00	18,100	0	-100.00
IRAN (ISLAMIC REPUBLIC OF)	77	0	-100.00	5,490	0	-100.00
SAUDI ARABIA	969	2,262	133.44	163,364	1,205,497	637.92
KUWAIT	4,048	567	-85.99	62,391	41,559	-33.39
YEMEN	3,045	0	-100.00	27,750	0	-100.00
OMAN	90	0	-100.00	7,454	0	-100.00
SYRIA ARAB REPUBLIC	176	0	-100.00	28,430	0	-100.00
UNITED ARAB EMIRATES	3,312	19,447	487.17	69,624	835,555	1,100.10
QATAR	44	264	500.00	3,260	7,799	139.23
EGYPT	0	1,978	-	0	25,867	-
LIBYAN ARAB JAMAHIRIYA	0	829	-	0	7,877	-
TUNISIA	0	300	-	0	10,184	-
SUDAN	1,420	0	-100.00	80,299	0	-100.00
KENYA	59	45	-23.73	2,068	1,300	-37.14
CONGO	0	1,800	-	0	346,876	-
COTE D'IVOIRE	0	38	-	0	196	-
SOUTH AFRICA	0	29	-	0	850	-
AUSTRALIA	19,881	88,214	343.71	617,077	1,252,902	103.04
NEW ZEALAND	305	0	-100.00	21,201	0	-100.00
MARSHALL ISLANDS	69	0	-100.00	18,996	0	-100.00
UNITED STATES	7,872	16,303	107.10	349,050	1,510,623	332.78
CANADA	49	267	444.90	21,075	208,083	887.35
VENEZUELA	7	0	-100.00	140	0	-100.00
BRAZIL	0	1,000	-	0	4,388	-
UNITED KINGDOM	3,860	1,962	-49.17	145,529	522,545	259.07
NETHERLANDS	56	95	69.64	500	3,000	500.00
FRANCE	1,118	12,403	1,009.39	95,814	543,345	467.08
GERMANY, FED. REP. OF	7,529	8,315	10.44	68,980	253,650	267.72
AUSTRIA	0	292	-	0	2,216	-
BELGIUM	284	5,589	1,867.96	11,340	42,445	274.29
SWITZERLAND	8,908	1,063	-88.07	100,866	43,284	-57.09
DENMARK	0	48	-	0	51,765	-
NORWAY	4,138	0	-100.00	159,063	0	-100.00
SWEDEN	0	883	-	0	1,627	-
ITALY	0	16,690	-	0	453,650	-
KAZAKHSTAN	0	1,717	-	0	533,024	-
RUSSIA FEDERATION	0	1,217	-	0	124,378	-
<b>-LONCENG, ARLOJI DAN BAGIANN'</b>	<b>5,570,508</b>	<b>4,155,912</b>	<b>-25.39</b>	<b>100,882,722</b>	<b>76,555,946</b>	<b>-24.11</b>
JAPAN	193,068	129,163	-33.10	3,733,581	3,257,607	-12.75
HONG KONG	365,990	182,818	-50.05	5,675,950	3,516,620	-38.04
KOREA, REPUBLIC OF	27,804	9,007	-67.61	233,970	143,983	-38.46
TAIWAN	687,642	366,577	-46.69	3,012,910	2,285,788	-24.13
CHINA	51,417	29,649	-42.34	893,860	1,028,217	15.03
MACAU	8,319	21,181	154.61	120,242	368,004	206.05
PAPUA NEW GUINEA	2,705	7,531	178.41	27,450	21,334	-22.28
THAILAND	95,962	129,817	35.28	2,580,408	2,851,641	10.51
SINGAPORE	461,132	491,537	6.59	11,033,454	11,020,422	-0.12
PHILIPPINES	232,463	256,202	10.21	4,879,348	3,979,564	-18.44
MALAYSIA	157,254	134,531	-14.45	3,167,366	3,718,553	17.40
MYANMAR (FORM. BURMA)	592	985	66.39	5,295	4,458	-15.81
CAMBODIA	0	1,049	-	0	17,260	-
BRUNEI DARUSSALAM	17	65,801	386,964.71	47	87,219	185,472.34
NEPAL	0	102	-	0	640	-
BHUTAN	0	27,644	-	0	297,167	-
VIET NAM	264,871	365,656	38.05	4,141,391	3,996,324	-3.50
MALDIVES	9,537	7,126	-25.28	62,520	80,000	27.96
INDIA	870,787	264,621	-69.61	7,524,430	2,265,887	-69.89
PAKISTAN	1,802	2,343	30.02	23,610	36,081	52.82
BANGLADESH	0	21,130	-	0	94,098	-
SRI LANKA	17,848	6,532	-63.40	159,519	33,271	-79.14
IRAN (ISLAMIC REPUBLIC OF)	1,366	300	-78.04	13,119	25,661	95.60
SAUDI ARABIA	2,935	1,378	-53.05	41,632	11,871	-71.49
ISRAEL	4	2	-50.00	625	14	-97.76
KUWAIT	149	935	527.52	5,566	2,067	-62.86
JORDAN	33,918	3,850	-88.65	295,458	126,560	-57.16

TABEL 5. PERKEMBANGAN EKSPOR INDONESIA MENURUT KOMODITI DAN NEGARA TUJUAN

JENIS BARANG	BERAT BERSIH (KG)		PERUB	NILAI FOB (US \$)		PERUB
	JAN-AGT 2008	JAN-AGT 2009	%	JAN-AGT 2008	JAN-AGT 2009	%
	(1)	(2)	(3)	(4)	(5)	(6)
LEBANON	1,707	2,174	27.36	36,023	42,208	17.17
YEMEN	282	4,361	1,446.45	335	34,667	10,248.36
OMAN	16,412	55	-99.66	236,928	40	-99.98
TURKEY	1	1,308	130,700.00	13	17,796	136,792.31
UNITED ARAB EMIRATES	4,630	4,354	-5.96	84,462	111,298	31.77
QATAR	244	1,273	421.72	918	70,644	7,595.42
BAHRAIN	15,030	12,096	-19.52	37,179	188,160	406.09
EGYPT	59	0	-100.00	3,560	0	-100.00
MOROCCO	105,807	98,365	-7.03	1,032,435	1,212,930	17.48
TUNISIA	219	0	-100.00	5,484	0	-100.00
ALGERIA	2	105	5,150.00	768	774	0.78
SUDAN	6,176	0	-100.00	85,832	0	-100.00
ETHIOPIA	0	1	-	0	36	-
TANZANIA, UNITED REPUBLIC OF	0	34	-	0	29	-
KENYA	1	56	5,500.00	67	569	749.25
MOZAMBIQUE	15,023	10,788	-28.19	132,658	108,962	-17.86
BOTSWANA	0	12	-	0	53	-
EQUATORIAL GUINEA	0	8	-	0	56	-
ANGOLA	32,880	1,124	-96.58	234,060	489,557	109.16
CONGO	28	0	-100.00	92	0	-100.00
CAMEROON	43,500	197,288	353.54	417,898	2,514,319	501.66
NIGERIA	4,454	574	-87.11	42,552	39,351	-7.52
GABON	1,370	2,900	111.68	14,330	33,755	135.55
COTE D'IVOIRE	122,419	129,435	5.73	1,150,994	1,626,057	41.27
SENEGAL	97,312	94,720	-2.66	723,794	864,448	19.43
MALI	0	5	-	0	28	-
BENIN	0	10	-	0	169	-
SOUTH AFRICA	29,625	65,091	119.72	328,308	608,741	85.42
ZAMBIA	653	11	-98.32	11,725	53	-99.55
MALAWI	200	0	-100.00	3,278	0	-100.00
AUSTRALIA	126,419	95,635	-24.35	2,136,679	1,946,085	-8.92
NEW ZEALAND	10,409	3,483	-66.54	237,093	65,992	-72.17
COOK ISLANDS	0	1,160	-	0	9,078	-
FIJI	3,190	3,189	-0.03	28,694	24,508	-14.59
KIRIBATI	0	10	-	0	421	-
EAST TIMOR	1,677	2,673	59.39	1,188	11,470	865.49
UNITED STATES	220,585	301,311	36.60	5,342,464	10,431,063	95.25
CANADA	4,279	3,434	-19.75	170,766	376,711	120.60
MEXICO	11,415	181	-98.41	205,696	268	-99.87
HONDURAS	5	0	-100.00	2,594	0	-100.00
PANAMA	1	0	-100.00	1	0	-100.00
CUBA	870	395	-54.60	52,258	19,131	-63.39
SURINAME	550	0	-100.00	4,400	0	-100.00
CHILE	19,804	36,017	81.87	304,178	516,314	69.74
VENEZUELA	7	5	-28.57	31	101	225.81
ARGENTINA	7,182	3,160	-56.00	191,308	34,425	-82.01
BRAZIL	10,935	3,696	-66.20	1,171,915	369,197	-68.50
COLOMBIA	4,596	1,794	-60.97	117,482	10,402	-91.15
BOLIVIA	100	2,469	2,369.00	412	69,289	16,717.72
URUGUAY	2	0	-100.00	10	0	-100.00
PUERTO RICO	0	1	-	0	2,610	-
UNITED KINGDOM	37,701	94,912	151.75	1,231,983	3,927,826	218.82
NETHERLANDS	1,357	7,837	477.52	93,394	206,606	121.22
FRANCE	865,416	213,270	-75.36	28,566,659	5,412,145	-81.05
GERMANY, FED. REP. OF	81,250	75,972	-6.50	2,994,266	1,718,510	-42.61
AUSTRIA	275	1,310	376.36	19,652	198,509	910.12
BELGIUM	138	330	139.13	2,941	24,460	731.69
SWITZERLAND	12,959	99	-99.24	95,060	13,295	-86.01
DENMARK	83	106	27.71	4,417	5,719	29.48
NORWAY	303	0	-100.00	3,067	0	-100.00
SWEDEN	2,767	1,418	-48.75	96,169	111,278	15.71
FINLAND	0	61	-	0	5,207	-
IRELAND	8,202	3,540	-56.84	1,173,431	1,377,666	17.40
ITALY	1,995	852	-57.29	33,100	20,717	-37.41
SPAIN	5,268	4,916	-6.68	141,484	202,037	42.80
PORTUGAL	103,228	29,214	-71.70	3,248,953	809,034	-75.10
GREECE	146	460	215.07	784	20,711	2,541.71
HUNGARY	4,835	3,227	-33.26	341,671	200,547	-41.30
POLAND	18	620	3,344.44	502	3,264	550.20
ROMANIA	234	235	0.43	6,846	6,747	-1.45
MOLDOVA, REPUBLIC OF	1,520	47	-96.91	26,310	1,793	-93.19
UZBEKISTAN	0	79,830	-	0	514,251	-
LATVIA	0	6,127	-	0	224,839	-
ESTONIA	1	0	-100.00	6	0	-100.00

TABEL 5. PERKEMBANGAN EKSPOR INDONESIA MENURUT KOMODITI DAN NEGARA TUJUAN

JENIS BARANG	BERAT BERSIH (KG)		PERUB	NILAI FOB (US \$)		PERUB
	JAN-AGT 2008	JAN-AGT 2009	%	JAN-AGT 2008	JAN-AGT 2009	%
	(1)	(2)	(3)	(4)	(5)	(6)
GEORGIA	22,669	295	-98.70	226,939	1,553	-99.32
BOSNIA AND HERZEGOVINA	1,370	0	-100.00	15,027	0	-100.00
SLOVAKIA	672	0	-100.00	98,112	0	-100.00
CZECH REPUBLIC	10,286	18,291	77.82	279,052	413,144	48.05
RUSSIA FEDERATION	173	715	313.29	284	14,012	4,833.80
<b>-COKLAT OLAHAN</b>	<b>95,322,787</b>	<b>61,807,806</b>	<b>-35.16</b>	<b>281,678,822</b>	<b>202,771,418</b>	<b>-28.01</b>
JAPAN	608,168	1,131,246	86.01	2,661,440	5,335,221	100.46
HONG KONG	85,803	174,730	103.64	258,634	713,282	175.79
KOREA, DEMOCRATIC PEOPLE'S R	0	2,048	-	0	4,750	-
KOREA, REPUBLIC OF	482,663	465,581	-3.54	1,053,999	1,024,259	-2.82
TAIWAN	108,696	151,274	39.17	239,464	310,534	29.68
CHINA	4,171,415	2,642,031	-36.66	3,329,844	4,139,216	24.31
MONGOLIA	13,999	14,000	0.01	18,650	30,800	65.15
PAPUA NEW GUINEA	4,920	4,316	-12.28	8,800	10,611	20.58
THAILAND	1,581,094	1,835,496	16.09	3,197,899	4,195,463	31.19
SINGAPORE	974,022	731,154	-24.93	1,839,362	1,851,530	0.66
PHILIPPINES	5,511,882	6,251,808	13.42	5,587,541	8,594,634	53.82
MALAYSIA	7,221,328	2,865,223	-60.32	7,757,320	5,046,330	-34.95
MYANMAR (FORM. BURMA)	5,000	1,475	-70.50	6,390	3,631	-43.18
BRUNEI DARUSSALAM	100,723	125,139	24.24	319,834	245,685	-23.18
VIET NAM	262,533	174,617	-33.49	324,461	289,180	-10.87
MALDIVES	37,386	163,150	336.39	90,301	316,239	250.21
INDIA	1,040,112	764,274	-26.52	1,640,921	1,541,527	-6.06
PAKISTAN	424,041	435,914	2.80	428,141	662,124	54.65
BANGLADESH	52,589	74,287	41.26	141,851	182,806	28.87
SRI LANKA	148,476	63,000	-57.57	120,159	102,880	-14.38
IRAN (ISLAMIC REPUBLIC OF)	338,999	17,000	-94.99	286,525	16,915	-94.10
SAUDI ARABIA	142,088	89,178	-37.24	241,965	237,553	-1.82
ISRAEL	10,536	10,592	0.53	30,239	30,400	0.53
KUWAIT	179,205	173,616	-3.12	418,958	432,437	3.22
JORDAN	3,929	16,304	314.97	13,075	9,323	-28.70
LEBANON	0	985	-	0	2,857	-
YEMEN	127,286	331,458	160.40	237,992	554,557	133.01
OMAN	59,980	17,274	-71.20	135,506	41,145	-69.64
SYRIA ARAB REPUBLIC	28,000	122,999	339.28	42,140	248,987	490.86
TURKEY	434,499	382,665	-11.93	418,736	509,052	21.57
UNITED ARAB EMIRATES	2,256,519	2,671,597	18.39	10,368,759	12,769,035	23.15
QATAR	13,724	1,866	-86.40	27,909	13,570	-51.38
BAHRAIN	81,355	135,580	66.65	202,208	361,194	78.62
EGYPT	371,599	338,900	-8.80	1,023,408	1,737,506	69.78
ALGERIA	14,505	53,336	267.71	29,908	81,071	171.07
SUDAN	224	172	-23.21	1,024	750	-26.76
NAMIBIA	3,823	0	-100.00	8,405	0	-100.00
MADAGASCAR	34,038	21,067	-38.11	20,420	15,536	-23.92
KENYA	185,064	305,080	64.85	447,394	813,410	81.81
TOGO	3,618	0	-100.00	2,498	0	-100.00
GHANA	45,630	0	-100.00	70,980	0	-100.00
GUINEA	52,445	0	-100.00	122,462	0	-100.00
ANGOLA	47,731	12,136	-74.57	66,549	25,032	-62.39
CAMEROON	39,262	58,997	50.26	80,153	134,714	68.07
NIGERIA	4,693	0	-100.00	2,894	0	-100.00
SIERRA LEONE	2,459	17,000	591.34	7,700	15,160	96.88
MAURITANIA	30,420	29,613	-2.65	48,588	63,613	30.92
MALI	13,156	13,812	4.99	35,115	27,215	-22.50
BENIN	2,250	22,107	882.53	1,665	52,654	3,062.40
SEYCHELLES	0	719	-	0	2,348	-
UGANDA	0	1,409	-	0	2,776	-
SOUTH AFRICA	1,270,134	1,243,977	-2.06	2,060,380	2,307,793	12.01
MAURITIUS	230,101	249,274	8.33	487,743	583,732	19.68
AUSTRALIA	6,175,930	3,734,684	-39.53	28,856,667	17,092,033	-40.77
NEW ZEALAND	1,016,967	482,365	-52.57	3,372,283	1,714,170	-49.17
NEW CALEDONIA	0	501	-	0	939	-
VANUATU	839	240	-71.39	1,654	943	-42.99
AMERICAN SAMOA	13,971	0	-100.00	19,542	0	-100.00
FIJI	53,676	25,773	-51.98	114,232	72,768	-36.30
KIRIBATI	43	100	132.56	94	325	245.74
SAMOA	7,265	100	-98.62	14,824	350	-97.64
SOLOMON ISLANDS	12,071	9,534	-21.02	26,332	19,455	-26.12
TONGA	28,008	104,029	271.43	62,670	102,196	63.07
EAST TIMOR	30,943	99,051	220.11	68,862	136,314	97.95
UNITED STATES	18,232,617	9,531,856	-47.72	93,894,816	52,855,887	-43.71
CANADA	100,000	0	-100.00	680,000	0	-100.00
MEXICO	1,032,000	190,000	-81.59	1,210,584	330,940	-72.66

TABEL 5. PERKEMBANGAN EKSPOR INDONESIA MENURUT KOMODITI DAN NEGARA TUJUAN

JENIS BARANG	BERAT BERSIH (KG)		PERUB	NILAI FOB (US \$)		PERUB
	JAN-AGT 2008	JAN-AGT 2009	%	JAN-AGT 2008	JAN-AGT 2009	%
	(1)	(2)	(3)	(4)	(5)	(6)
CHILE	395,000	99,999	-74.68	308,900	178,150	-42.33
ARGENTINA	337,123	276,996	-17.84	288,348	364,220	26.31
BRAZIL	2,072,183	1,383,568	-33.23	1,139,401	1,355,290	18.95
COLOMBIA	1,100,000	0	-100.00	533,000	0	-100.00
URUGUAY	252,000	85,000	-66.27	150,120	132,688	-11.61
ECUADOR	200,000	0	-100.00	114,600	0	-100.00
GUYANA	0	7,694	-	0	6,571	-
COSTA RICA	20,000	34,000	70.00	9,000	33,400	271.11
UNITED KINGDOM	309,577	1,101,295	255.74	235,407	3,303,447	1,303.29
NETHERLANDS	5,800,588	3,585,297	-38.19	33,191,125	13,973,226	-57.90
FRANCE	7,490,812	7,737,733	3.30	43,772,378	38,048,833	-13.08
GERMANY, FED. REP. OF	1,773,696	1,270,104	-28.39	5,353,539	3,910,343	-26.96
BELGIUM	1,470,400	50,514	-96.56	4,121,451	90,844	-97.80
SWITZERLAND	25,602	2,334	-90.88	259,281	87,623	-66.21
DENMARK	0	54,678	-	0	236,052	-
SWEDEN	8,458	1	-99.99	16,080	8	-99.95
FINLAND	0	176	-	0	1,665	-
ITALY	720	194,807	26,956.53	2,736	1,168,601	42,612.02
SPAIN	13,727,190	4,475,540	-67.40	7,461,852	4,414,325	-40.84
PORTUGAL	1,866	0	-100.00	3,900	0	-100.00
GREECE	52,265	0	-100.00	38,265	0	-100.00
DEMOCRATIC REPUBLIC OF THE C	1,819	17,000	834.58	4,738	21,080	344.91
HUNGARY	94,198	77,200	-18.04	74,647	97,415	30.50
POLAND	0	34,000	-	0	47,498	-
BULGARIA	65,999	102,000	54.55	50,160	71,400	42.34
ARMENIA	0	3,152	-	0	6,776	-
KAZAKHSTAN	0	33,200	-	0	34,860	-
UKRAINE	33,500	127,400	280.30	21,726	159,931	636.13
UZBEKISTAN	25,000	0	-100.00	21,250	0	-100.00
LITHUANIA	799,975	16,600	-97.92	791,473	19,090	-97.59
ESTONIA	2,020,000	1,141,789	-43.48	3,191,584	1,329,451	-58.35
GEORGIA	1,876	0	-100.00	3,000	0	-100.00
CROATIA	80,999	16,020	-80.22	72,566	13,617	-81.24
SLOVENIA	13,500	0	-100.00	9,720	0	-100.00
RUSSIA FEDERATION	1,581,989	1,292,000	-18.33	6,149,706	5,647,657	-8.16
<b>-GULA TETES</b>	<b>540,153,847</b>	<b>274,330,846</b>	<b>-49.21</b>	<b>37,739,525</b>	<b>33,380,581</b>	<b>-11.55</b>
JAPAN	12,037,575	12,871	-99.89	767,879	761	-99.90
HONG KONG	151,200	0	-100.00	80,352	0	-100.00
KOREA, REPUBLIC OF	73,808,897	89,323,564	21.02	4,904,289	10,576,906	115.67
TAIWAN	96,760,033	11,400,000	-88.22	5,438,469	1,014,600	-81.34
CHINA	0	3,500,000	-	0	350,000	-
PAPUA NEW GUINEA	9,989	8,829	-11.61	18,486	15,338	-17.03
SINGAPORE	12,469	51,755	315.07	46,317	32,067	-30.77
MALAYSIA	59,964	91,682	52.90	45,365	44,488	-1.93
VIET NAM	274,882,666	83,105,320	-69.77	19,724,330	10,799,545	-45.25
INDIA	0	15,159,182	-	0	1,515,918	-
UNITED ARAB EMIRATES	10	0	-100.00	13	0	-100.00
KENYA	1,538	23,823	1,448.96	2,135	105,844	4,857.56
SOUTH AFRICA	7,000,000	0	-100.00	476,000	0	-100.00
AUSTRALIA	0	2,055	-	0	11,969	-
NEW ZEALAND	0	22,657	-	0	510	-
VANUATU	4,690	7,718	64.56	5,483	8,924	62.76
EAST TIMOR	0	2,497	-	0	168	-
UNITED STATES	428	0	-100.00	1,155	0	-100.00
NETHERLANDS	0	19,010,470	-	0	2,656,476	-
GERMANY, FED. REP. OF	15,000,000	0	-100.00	1,470,000	0	-100.00
NORWAY	0	18,002,339	-	0	2,434,821	-
SPAIN	60,424,388	34,606,084	-42.73	4,759,252	3,812,246	-19.90
<b>-KERUPUK UDANG</b>	<b>5,505,618</b>	<b>4,780,254</b>	<b>-13.17</b>	<b>8,933,664</b>	<b>8,053,856</b>	<b>-9.85</b>
JAPAN	121,236	42,325	-65.09	205,505	95,849	-53.36
HONG KONG	113,790	86,317	-24.14	236,554	153,202	-35.24
KOREA, REPUBLIC OF	593,496	493,038	-16.93	888,534	725,697	-18.33
TAIWAN	66,380	29,032	-56.26	16,629	29,396	76.78
CHINA	2,400	0	-100.00	2,880	0	-100.00
SINGAPORE	163,667	105,298	-35.66	287,436	161,146	-43.94
MALAYSIA	328,369	136,880	-58.32	182,503	175,128	-4.04
BRUNEI DARUSSALAM	260	0	-100.00	215	0	-100.00
INDIA	0	10,000	-	0	5,000	-
SAUDI ARABIA	156,745	187,736	19.77	166,984	203,535	21.89
UNITED ARAB EMIRATES	53,390	33,132	-37.94	70,827	40,358	-43.02
NAMIBIA	22,679	0	-100.00	6,853	0	-100.00
AUSTRALIA	168,874	40,710	-75.89	288,226	78,281	-72.84

TABEL 5. PERKEMBANGAN EKSPOR INDONESIA MENURUT KOMODITI DAN NEGARA TUJUAN

JENIS BARANG	BERAT BERSIH (KG)		PERUB	NILAI FOB (US \$)		PERUB
	JAN-AGT 2008	JAN-AGT 2009	%	JAN-AGT 2008	JAN-AGT 2009	%
(1)	(2)	(3)	(4)	(5)	(6)	(7)
NEW ZEALAND	876	542	-38.13	4,126	1,977	-52.08
EAST TIMOR	430	7,283	1,593.72	321	7,323	2,181.31
UNITED STATES	176,427	252,075	42.88	426,655	569,404	33.46
CANADA	10,046	20,558	104.64	19,800	37,130	87.53
UNITED KINGDOM	650,420	538,659	-17.18	911,400	790,949	-13.22
NETHERLANDS	2,491,047	2,367,843	-4.95	4,489,816	4,203,241	-6.38
FRANCE	290,838	326,409	12.23	613,387	624,252	1.77
BELGIUM	70,350	71,926	2.24	82,012	93,109	13.53
SWEDEN	0	229	-	0	530	-
SPAIN	12,600	17,639	39.99	20,590	34,858	69.30
ROMANIA	11,298	0	-100.00	12,411	0	-100.00
BULGARIA	0	12,623	-	0	23,491	-
<b>-BUAH/SAYURAN OLAHAN</b>	<b>340,172,776</b>	<b>284,154,200</b>	<b>-16.47</b>	<b>264,426,139</b>	<b>191,147,743</b>	<b>-27.71</b>
JAPAN	12,311,855	11,428,526	-7.17	12,162,038	10,535,066	-13.38
HONG KONG	697,995	1,046,842	49.98	942,918	1,084,189	14.98
KOREA, REPUBLIC OF	4,347,617	3,829,088	-11.93	4,118,716	2,326,188	-43.52
TAIWAN	18,093,618	3,847,055	-78.74	3,478,463	1,895,745	-45.50
CHINA	4,521,489	13,419,347	196.79	1,695,599	2,994,328	76.59
PAPUA NEW GUINEA	410	831	102.68	1,377	2,329	69.14
THAILAND	128,568	223,147	73.56	240,359	87,486	-63.60
SINGAPORE	41,322,655	38,662,142	-6.44	37,244,392	34,776,203	-6.63
PHILIPPINES	419,457	7,551,775	1,700.37	637,988	2,210,814	246.53
MALAYSIA	37,868,872	59,923,915	58.24	7,177,352	9,965,667	38.85
CAMBODIA	495	0	-100.00	980	0	-100.00
BRUNEI DARUSSALAM	200,149	159,771	-20.17	302,550	199,692	-34.00
NEPAL	954	39,322	4,021.80	579	18,257	3,053.20
VIET NAM	5,915,969	2,468,512	-58.27	5,353,951	1,746,227	-67.38
MALDIVES	29,949	21,441	-28.41	43,400	37,836	-12.82
INDIA	18,648,768	10,798,333	-42.10	16,116,713	9,753,236	-39.48
PAKISTAN	3,383,474	2,410,921	-28.74	1,362,860	1,357,580	-0.39
BANGLADESH	328	127,410	38,744.51	1,092	78,592	7,097.07
SRI LANKA	36,199	0	-100.00	45,348	0	-100.00
IRAQ	0	18,291	-	0	18,831	-
IRAN (ISLAMIC REPUBLIC OF)	330,984	509,273	53.87	427,570	429,987	0.57
SAUDI ARABIA	1,713,048	1,661,540	-3.01	1,945,575	1,940,828	-0.24
ISRAEL	1,417,556	994,437	-29.85	1,726,801	827,681	-52.07
KUWAIT	54,525	210,107	285.34	84,871	285,002	235.81
JORDAN	304,364	605,096	98.81	601,532	999,166	66.10
LEBANON	228,729	282,836	23.66	843,437	1,054,362	25.01
YEMEN	30,952	66,340	114.33	59,225	59,826	1.01
OMAN	2,919	16,650	470.40	13,233	22,365	69.01
SYRIA ARAB REPUBLIC	296,453	424,994	43.36	1,134,984	1,239,553	9.21
TURKEY	589,619	1,178,379	99.85	775,393	1,118,840	44.29
UNITED ARAB EMIRATES	1,961,702	2,059,401	4.98	2,534,401	1,909,782	-24.65
QATAR	103,973	113,644	9.30	179,963	173,957	-23.34
BAHRAIN	172,538	260,317	50.88	249,216	256,227	2.81
CYPRUS	25,000	48,500	94.00	27,500	27,500	0.00
EGYPT	820,455	669,199	-18.44	824,193	560,587	-31.98
LIBYAN ARAB JAMAHIRIYA	106,920	161,507	51.05	82,002	200,987	145.10
MOROCCO	112,500	347,500	208.89	164,000	299,515	82.63
TUNISIA	52,000	38,500	-25.96	10,000	15,250	52.50
ALGERIA	75,000	100,000	33.33	98,750	60,000	-39.24
SUDAN	44,251	30,482	-31.12	72,809	29,827	-59.03
MADAGASCAR	0	13	-	0	21	-
MOZAMBIQUE	0	12,500	-	0	10,668	-
ANGOLA	37,500	104,000	177.33	57,750	79,680	37.97
NIGERIA	25,000	75,405	201.62	27,500	122,102	344.01
UGANDA	750	1,630	117.33	2,060	1,925	-6.55
SOUTH AFRICA	2,296,782	1,594,495	-30.58	2,224,190	1,296,024	-41.73
MAURITIUS	64,791	92,854	43.31	85,954	79,587	-7.41
AUSTRALIA	1,704,211	1,722,643	1.08	2,307,171	2,278,677	-1.24
NEW ZEALAND	163,923	201,005	22.62	201,802	212,724	5.41
MICRONESIA, FEDERATED STATES	80	0	-100.00	131	0	-100.00
NEW CALEDONIA	15,000	0	-100.00	18,000	0	-100.00
VANUATU	3,042	111	-96.35	4,996	435	-91.29
AMERICAN SAMOA	2,318	6,473	179.25	9,896	8,010	-19.06
FIJI	4,927	2,085	-57.68	14,026	3,211	-77.11
KIRIBATI	817	0	-100.00	1,760	0	-100.00
SAMOA	2,271	818	-63.98	5,206	1,880	-63.89
SOLOMON ISLANDS	44,722	0	-100.00	63,300	0	-100.00
TONGA	641	3,447	437.75	1,248	3,501	180.53
EAST TIMOR	84,067	61,245	-27.15	47,287	24,874	-47.40
UNITED STATES	57,078,640	43,130,016	-24.44	58,550,975	42,660,687	-27.14

TABEL 5. PERKEMBANGAN EKSPOR INDONESIA MENURUT KOMODITI DAN NEGARA TUJUAN

JENIS BARANG	BERAT BERSIH (KG)		PERUB	NILAI FOB (US \$)		PERUB
	JAN-AGT 2008	JAN-AGT 2009	%	JAN-AGT 2008	JAN-AGT 2009	%
	(1)	(2)	(3)	(4)	(5)	(6)
CANADA	417,639	496,493	18.88	1,184,663	602,115	-49.17
MEXICO	922,772	479,470	-48.04	633,855	329,374	-48.04
PANAMA	79,823	31,672	-60.32	78,484	31,764	-59.53
SURINAME	0	2,214	-	0	3,404	-
CHILE	2,753,408	1,282,390	-53.43	2,148,567	928,881	-56.77
ARGENTINA	11,712,161	3,371,153	-71.22	8,951,372	2,544,673	-71.57
BRAZIL	466,000	1,254,219	169.15	567,677	1,032,040	81.80
BOLIVIA	0	12,500	-	0	10,625	-
URUGUAY	298,274	576,965	93.43	324,227	465,134	43.46
PARAGUAY	137,500	513,000	273.09	175,000	409,860	134.21
PERU	568,267	438,168	-22.89	419,008	234,130	-44.12
JAMAICA	90,140	0	-100.00	94,360	0	-100.00
PUERTO RICO	158,848	245,937	54.83	147,733	258,964	75.29
DOMINICAN REPUBLIC	0	25,000	-	0	20,375	-
COSTA RICA	118,540	90,500	-23.65	136,216	69,643	-48.87
CAPE VERDE	0	50,000	-	0	45,908	-
MARTINIQUE	0	77,397	-	0	113,707	-
GUADELOUPE	0	12,500	-	0	7,250	-
UNITED KINGDOM	3,622,795	2,373,513	-34.48	2,804,823	2,252,286	-19.70
NETHERLANDS	16,674,460	10,806,895	-35.19	9,780,789	5,687,454	-41.85
FRANCE	3,985,196	4,367,860	9.60	3,536,558	4,003,009	13.19
GERMANY, FED. REP. OF	26,408,303	17,760,909	-32.74	16,460,586	11,284,031	-31.45
AUSTRIA	3,784,307	1,131,116	-70.11	2,945,020	861,118	-70.76
BELGIUM	4,801,692	1,247,703	-74.02	4,651,558	1,479,033	-68.20
SWITZERLAND	49,249	298,388	505.88	39,098	850,288	2,074.76
DENMARK	894,095	415,009	-53.58	866,087	388,500	-55.14
NORWAY	623,294	634,126	1.74	805,349	809,250	0.48
SWEDEN	1,291,755	399,938	-69.04	1,000,131	325,680	-67.44
FINLAND	4,489,974	1,958,369	-56.38	3,574,820	1,842,315	-48.46
IRELAND	12,500	0	-100.00	11,875	0	-100.00
ITALY	6,103,101	2,658,622	-56.44	5,338,047	2,280,372	-57.28
SPAIN	22,399,797	13,299,492	-40.63	22,822,418	10,974,603	-51.91
PORTUGAL	458,360	168,750	-63.18	647,279	153,755	-76.25
GREECE	2,187,668	843,639	-61.44	1,651,163	688,078	-58.33
HUNGARY	75,500	281,392	272.70	116,790	221,960	90.05
POLAND	1,370,877	817,710	-40.35	1,842,442	701,743	-61.91
ROMANIA	733,061	229,164	-68.74	520,812	165,322	-68.26
BULGARIA	26,000	188,000	623.08	5,000	158,280	3,065.60
YUGOSLAVIA	278,502	0	-100.00	163,920	0	-100.00
ALBANIA	0	25,500	-	0	14,063	-
AZERBAIJAN	0	26,000	-	0	23,400	-
BELARUS	92,040	0	-100.00	68,640	0	-100.00
KAZAKHSTAN	25,000	0	-100.00	28,000	0	-100.00
UKRAINE	1,185,909	475,923	-59.87	891,838	373,613	-58.11
LITHUANIA	68,155	50,578	-25.79	70,232	24,250	-65.47
LATVIA	0	78,000	-	0	15,000	-
ESTONIA	183,800	60,372	-67.15	65,561	34,438	-47.47
GEORGIA	139,000	13,000	-90.65	81,250	2,500	-96.92
CROATIA	71,781	151,078	110.47	76,207	96,312	26.38
BOSNIA AND HERZEGOVINA	44,500	0	-100.00	60,830	0	-100.00
SLOVENIA	280,674	12,500	-95.55	184,910	10,000	-94.59
CZECH REPUBLIC	24,494	92,728	278.57	35,884	84,528	135.56
RUSSIA FEDERATION	2,161,774	1,564,237	-27.64	2,011,678	887,201	-55.90
<b>-MINUMAN OLAHAN</b>	<b>77,819,039</b>	<b>69,071,130</b>	<b>-11.24</b>	<b>50,944,288</b>	<b>39,656,705</b>	<b>-22.16</b>
JAPAN	16,207,198	15,601,832	-3.74	8,265,717	8,606,034	4.12
HONG KONG	2,203,143	3,638,358	65.14	2,872,216	3,468,562	20.76
KOREA, REPUBLIC OF	38,490	56,884	47.79	55,162	108,133	96.03
TAIWAN	1,403,241	811,486	-42.17	1,206,445	732,851	-39.26
CHINA	247,310	15,224	-93.84	207,943	65,875	-68.32
MONGOLIA	28,165	12,299	-56.33	21,256	13,814	-35.01
PAPUA NEW GUINEA	336,568	670,250	99.14	3,379,754	269,431	-92.03
THAILAND	1,694,045	1,148,061	-32.23	1,143,657	769,138	-32.75
SINGAPORE	22,615,063	12,622,051	-44.19	10,835,681	5,606,143	-48.26
PHILIPPINES	1,755,278	2,748,903	56.61	1,101,068	1,654,953	50.30
MALAYSIA	3,353,462	3,110,501	-7.25	5,385,515	3,378,104	-37.27
CAMBODIA	216,973	84,872	-60.88	288,378	62,286	-78.40
BRUNEI DARUSSALAM	1,175,296	1,692,892	44.04	997,714	932,687	-6.52
VIET NAM	1,535,642	1,691,310	10.14	2,846,636	2,104,056	-26.09
MALDIVES	193,630	76,969	-60.25	183,010	80,032	-56.27
INDIA	10,697	257,186	2,304.28	22,963	156,318	580.74
PAKISTAN	20,402	29,729	45.72	7,682	13,669	77.94
BANGLADESH	6,570	0	-100.00	3,589	0	-100.00
SRI LANKA	56,400	0	-100.00	49,430	0	-100.00

TABEL 5. PERKEMBANGAN EKSPOR INDONESIA MENURUT KOMODITI DAN NEGARA TUJUAN

JENIS BARANG	BERAT BERSIH (KG)		PERUB	NILAI FOB (US \$)		PERUB
	JAN-AGT 2008	JAN-AGT 2009	%	JAN-AGT 2008	JAN-AGT 2009	%
	(1)	(2)	(3)	(4)	(5)	(6)
SAUDI ARABIA	369,502	371,326	0.49	116,048	96,620	-16.74
KUWAIT	0	262	-	0	600	-
JORDAN	32,562	9,302	-71.43	92,199	10,637	-88.46
YEMEN	14,780	0	-100.00	3,695	0	-100.00
OMAN	91,378	0	-100.00	59,813	0	-100.00
UNITED ARAB EMIRATES	6,521,417	6,933,644	6.32	4,563,900	5,214,795	14.26
QATAR	28,208	49,375	75.04	136,253	21,064	-84.54
EGYPT	166,488	29,199	-82.46	79,977	17,303	-78.37
LIBYAN ARAB JAMAHIRIYA	16,735	21,716	29.76	90,448	75,994	-15.98
ALGERIA	0	62,180	-	0	37,800	-
SUDAN	0	17,680	-	0	14,275	-
TANZANIA, UNITED REPUBLIC OF	0	12,000	-	0	1,570	-
MADAGASCAR	0	453	-	0	120	-
KENYA	5,358	31,980	496.86	125,000	18,867	-84.91
MOZAMBIQUE	0	136	-	0	72	-
TOGO	48,664	1,935	-96.02	38,440	1,281	-96.67
GHANA	35,328	12,800	-63.77	28,750	12,080	-57.98
GUINEA	0	68,486	-	0	64,154	-
NIGERIA	17,681	0	-100.00	6,672	0	-100.00
SIERRA LEONE	35,339	13,094	-62.95	27,830	14,490	-47.93
COTE D'IVOIRE	5,570	0	-100.00	3,220	0	-100.00
BENIN	68,477	40,663	-40.62	50,550	30,306	-40.05
GAMBIA	1,796	909	-49.39	3,403	2,184	-35.82
SEYCHELLES	0	1,856	-	0	5,486	-
UGANDA	68	0	-100.00	215	0	-100.00
SOUTH AFRICA	71,730	0	-100.00	55,354	0	-100.00
MAURITIUS	110	40,016	36,278.18	709	31,895	4,398.59
AUSTRALIA	4,563,687	2,179,076	-52.25	3,496,194	1,217,374	-65.18
NEW ZEALAND	4,453	4,818	8.20	14,896	13,721	-7.89
MICRONESIA, FEDERATED STATES	34,822	1,978	-94.32	5,736	1,364	-76.22
GUAM	9,568	0	-100.00	10,800	0	-100.00
NEW CALEDONIA	0	119	-	0	225	-
NORTHERN MARIANA ISLANDS	0	2,106	-	0	6,123	-
VANUATU	170,345	48,610	-71.46	33,587	12,713	-62.15
AMERICAN SAMOA	117,058	117,400	0.29	56,967	73,426	28.89
FIJI	1,211	6,498	436.58	2,000	3,314	65.70
KIRIBATI	0	52	-	0	121	-
MARSHALL ISLANDS	17,957	27,607	53.74	2,085	13,877	565.56
SAMOA	3,041	0	-100.00	4,235	0	-100.00
SOLOMON ISLANDS	372,818	370,242	-0.69	129,849	148,145	14.09
TONGA	84,988	16,593	-80.48	55,324	16,787	-69.66
EAST TIMOR	9,771,920	13,420,509	37.34	1,540,144	3,719,431	141.50
UNITED STATES	93,421	596,999	539.04	34,761	226,453	551.46
CANADA	3,065	1,202	-60.78	9,695	1,515	-84.37
SURINAME	0	918	-	0	1,528	-
UNITED KINGDOM	9,564	20,029	109.42	10,020	9,932	-0.88
NETHERLANDS	332,831	258,062	-22.46	659,429	482,328	-26.86
GERMANY, FED. REP. OF	1,250	1,891	51.28	35,647	2,472	-93.07
AUSTRIA	0	1,756	-	0	2,537	-
NORWAY	11,520	0	-100.00	11,952	0	-100.00
SWEDEN	1,427,195	0	-100.00	453,126	0	-100.00
IRELAND	306	121	-60.46	156	83	-46.79
PORTUGAL	159,255	0	-100.00	21,393	0	-100.00
MONTSERRAT	0	6,725	-	0	9,557	-
<b>-ROKOK DAN TEMBAKAU OLAHAN</b>	<b>58,373,605</b>	<b>49,134,347</b>	<b>-15.83</b>	<b>293,123,842</b>	<b>307,162,170</b>	<b>4.79</b>
JAPAN	126,333	82,484	-34.71	1,498,962	882,793	-41.11
HONG KONG	14,145	34,344	142.80	83,783	274,220	227.30
KOREA, REPUBLIC OF	1,660	4,853	192.35	13,564	29,452	117.13
TAIWAN	7,814	7,684	-1.66	65,120	62,020	-4.76
CHINA	31,195	5,850	-81.25	236,004	30,860	-86.92
MACAU	47,000	936	-98.01	211,910	12,641	-94.03
THAILAND	5,310,752	3,887,513	-26.80	22,282,815	20,439,089	-8.27
SINGAPORE	8,082,093	4,068,243	-49.66	68,835,069	40,223,131	-41.57
PHILIPPINES	726,296	509,696	-29.82	4,421,615	4,712,305	6.57
MALAYSIA	7,014,968	8,744,267	24.65	49,372,690	75,842,359	53.61
CAMBODIA	18,700,034	18,034,260	-3.56	78,479,641	92,538,517	17.91
BRUNEI DARUSSALAM	49,428	24,857	-49.71	450,645	192,257	-57.34
LAO PEOPLE'S DEMOCRATIC REPL	169	0	-100.00	1,212	0	-100.00
VIET NAM	1,270,487	970,125	-23.64	9,850,885	9,249,191	-6.11
INDIA	3,283	10,693	225.71	5,136	103,253	1,910.38
PAKISTAN	715	79,265	10,986.01	3,386	506,306	14,852.92
SRI LANKA	21,707	0	-100.00	299,675	0	-100.00
IRAN (ISLAMIC REPUBLIC OF)	27,231	0	-100.00	298,344	0	-100.00

TABEL 5. PERKEMBANGAN EKSPOR INDONESIA MENURUT KOMODITI DAN NEGARA TUJUAN

JENIS BARANG	BERAT BERSIH (KG)		PERUB	NILAI FOB (US \$)		PERUB
	JAN-AGT 2008	JAN-AGT 2009	%	JAN-AGT 2008	JAN-AGT 2009	%
	(1)	(2)	(3)	(4)	(5)	(6)
SAUDI ARABIA	127,254	156,552	23.02	1,489,145	2,210,376	48.43
JORDAN	143,785	72,700	-49.44	568,047	306,876	-45.98
LEBANON	50,905	118,408	132.61	200,940	477,715	137.74
YEMEN	82	0	-100.00	94	0	-100.00
SYRIA ARAB REPUBLIC	742	0	-100.00	5,712	0	-100.00
TURKEY	1,254,072	988,200	-21.20	4,999,200	3,989,916	-20.19
UNITED ARAB EMIRATES	420,075	164,136	-60.93	1,998,092	869,634	-56.48
QATAR	3,894	3,679	-5.52	36,391	32,560	-10.53
BAHRAIN	946	1,496	58.14	18,852	17,297	-8.25
CYPRUS	2,111	0	-100.00	38,640	0	-100.00
EGYPT	336,096	370,787	10.32	577,660	828,943	43.50
MOROCCO	0	71,280	-	0	220,968	-
TUNISIA	19,805	1,000	-94.95	41,789	16,000	-61.71
KENYA	134,318	39,599	-70.52	384,358	232,068	-39.62
NIGERIA	11	99,000	899,900.00	60	569,250	948,650.00
SENEGAL	0	60,023	-	0	93,036	-
SOUTH AFRICA	40,279	444,879	1,004.49	37,815	2,320,413	6,036.22
MAURITIUS	0	1,054	-	0	16,200	-
AUSTRALIA	489,219	461,446	-5.68	2,062,406	1,366,329	-33.75
VANUATU	0	1,746	-	0	10,937	-
EAST TIMOR	162,403	262,165	61.43	2,099,027	3,263,092	55.46
UNITED STATES	4,725,258	3,198,848	-32.30	14,175,326	10,762,582	-24.08
CANADA	1,464	1,713	17.01	28,481	31,296	9.88
MEXICO	89	0	-100.00	487	0	-100.00
HONDURAS	0	18,304	-	0	143,509	-
NICARAGUA	23,374	18,026	-22.88	101,993	92,885	-8.93
PANAMA	7,175	0	-100.00	24,600	0	-100.00
CHILE	0	2,100	-	0	23,700	-
ARGENTINA	0	617	-	0	6,008	-
BRAZIL	73,466	218,358	197.22	445,513	1,212,033	172.05
COLOMBIA	960	0	-100.00	14,573	0	-100.00
BOLIVIA	5,353	5,178	-3.27	57,575	59,750	3.78
PARAGUAY	318,913	342,920	7.53	2,057,186	2,877,781	39.89
PERU	746	0	-100.00	5,850	0	-100.00
BAHAMAS	0	248	-	0	2,802	-
PUERTO RICO	882,000	846,000	-4.08	1,228,536	1,534,371	24.89
DOMINICAN REPUBLIC	0	287	-	0	7,569	-
ARUBA	143	143	0.00	605	605	0.00
FRENCH POLYNESIA	249	0	-100.00	1,173	0	-100.00
NETHERLANDS ANTILLES	96	0	-100.00	403	0	-100.00
NORFOLK ISLANDS	118,800	0	-100.00	5,940	0	-100.00
UNITED KINGDOM	54,653	115,718	111.73	155,871	659,488	323.10
NETHERLANDS	678,765	287,411	-57.66	3,946,130	1,874,378	-52.50
FRANCE	335,819	618,778	84.26	270,182	2,990,940	1,007.01
GERMANY, FED. REP. OF	761,244	919,795	20.83	3,554,027	5,625,701	58.29
AUSTRIA	3,180	1,530	-51.89	34,600	25,115	-27.41
BELGIUM	2,608,524	1,523,086	-41.61	8,775,993	9,484,265	8.07
SWITZERLAND	78,426	16,444	-79.03	162,771	37,356	-77.05
DENMARK	283,288	134,389	-52.56	2,225,300	1,461,512	-34.32
NORWAY	59	0	-100.00	2,267	0	-100.00
SWEDEN	54,673	67,795	24.00	434,902	366,948	-15.63
FINLAND	0	33	-	0	545	-
ITALY	802,099	88,127	-89.01	2,237,377	195,233	-91.27
SPAIN	45,148	21,316	-52.79	332,302	304,567	-8.35
PORTUGAL	0	9,891	-	0	83,616	-
GREECE	87	0	-100.00	619	0	-100.00
HUNGARY	1,980	39,951	1,917.73	32,435	240,766	642.30
POLAND	23,716	162,221	584.02	70,478	961,318	1,264.00
ROMANIA	1,386	61,048	4,304.62	22,680	361,764	1,495.08
BELARUS	0	40,002	-	0	34,802	-
UKRAINE	53,552	35,340	-34.01	58,371	117,217	100.81
LITHUANIA	140,000	56,951	-59.32	56,000	2,399,265	4,184.40
CZECH REPUBLIC	2,158	2,297	6.44	26,195	21,810	-16.74
RUSSIA FEDERATION	1,665,455	496,262	-70.20	1,608,417	1,220,669	-24.11
<b>-DAGING TERNAK</b>	<b>3,017,115</b>	<b>3,093,136</b>	<b>2.52</b>	<b>12,745,920</b>	<b>12,981,446</b>	<b>1.85</b>
JAPAN	37,126	1,733	-95.33	159,054	30,757	-80.66
HONG KONG	156,455	209,693	34.03	296,479	176,865	-40.34
KOREA, REPUBLIC OF	33,893	13,473	-60.25	211,043	56,600	-73.18
TAIWAN	2,750	5,700	107.27	2,875	3,192	11.03
CHINA	0	103,925	-	0	70,193	-
SINGAPORE	17,140	1,602	-90.65	30,519	5,242	-82.82
MALAYSIA	35,920	27,285	-24.04	25,532	26,965	5.61
VIET NAM	0	4,800	-	0	4,800	-

TABEL 5. PERKEMBANGAN EKSPOR INDONESIA MENURUT KOMODITI DAN NEGARA TUJUAN

JENIS BARANG	BERAT BERSIH (KG)		PERUB	NILAI FOB (US \$)		PERUB
	JAN-AGT 2008	JAN-AGT 2009	%	JAN-AGT 2008	JAN-AGT 2009	%
(1)	(2)	(3)	(4)	(5)	(6)	(7)
AUSTRALIA	20	0	-100.00	28	0	-100.00
MICRONESIA, FEDERATED STATES	0	397	-	0	624	-
EAST TIMOR	0	11,610	-	0	972	-
CANADA	21,648	20,244	-6.49	109,498	114,510	4.58
UNITED KINGDOM	0	9,260	-	0	66,852	-
NETHERLANDS	638,239	17,250	-97.30	2,815,563	70,225	-97.51
FRANCE	370,643	437,393	18.01	1,708,025	2,239,768	31.13
BELGIUM	1,630,565	2,200,459	34.95	7,058,434	9,979,447	41.38
SWITZERLAND	33,352	22,312	-33.10	153,567	104,284	-32.09
SPAIN	31,624	0	-100.00	134,971	0	-100.00
CROATIA	7,740	6,000	-22.48	40,332	30,150	-25.25
<b>-DAGING UNGGAS</b>	<b>80,000</b>	<b>14</b>	<b>-99.98</b>	<b>85,500</b>	<b>1,200</b>	<b>-98.60</b>
VIET NAM	80,000	0	-100.00	85,500	0	-100.00
UNITED STATES	0	14	-	0	1,200	-
<b>-IKAN OLAHAN</b>	<b>129,563,912</b>	<b>129,324,000</b>	<b>-0.19</b>	<b>524,240,780</b>	<b>525,340,883</b>	<b>0.21</b>
JAPAN	21,615,158	21,485,957	-0.60	90,829,942	99,564,457	9.62
HONG KONG	1,238,803	1,014,187	-18.13	7,304,796	6,645,492	-9.03
KOREA, REPUBLIC OF	5,823,425	6,305,785	8.28	12,859,105	9,948,937	-22.63
TAIWAN	2,848,591	2,140,179	-24.87	4,674,846	2,395,414	-48.76
CHINA	1,177,916	887,168	-24.68	623,183	1,925,526	208.98
THAILAND	3,903,627	4,500,185	15.28	4,375,823	5,650,902	29.14
SINGAPORE	5,654,744	4,703,538	-16.82	10,986,512	9,269,011	-15.63
PHILIPPINES	160,219	197,703	23.40	191,549	193,011	0.76
MALAYSIA	4,243,816	3,709,974	-12.58	8,092,104	5,685,634	-29.74
CAMBODIA	60,011	0	-100.00	18,037	0	-100.00
BRUNEI DARUSSALAM	3,990	0	-100.00	4,800	0	-100.00
VIET NAM	772,532	755,465	-2.21	3,058,465	1,453,800	-52.47
MALDIVES	2,351	785	-66.61	4,944	1,781	-63.98
INDIA	0	7,326	-	0	2,930	-
PAKISTAN	0	63,512	-	0	143,240	-
SRI LANKA	4,138,563	3,413,088	-17.53	3,699,936	3,443,629	-6.93
IRAN (ISLAMIC REPUBLIC OF)	0	129,453	-	0	434,520	-
SAUDI ARABIA	3,099,068	2,387,472	-22.96	12,619,377	9,685,712	-23.25
ISRAEL	238,817	89,136	-62.68	534,881	299,253	-44.05
KUWAIT	4,213	131,464	3,020.44	36,508	411,651	1,027.56
JORDAN	970,325	1,261,427	30.00	3,591,298	4,051,031	12.80
LEBANON	57,469	7,803	-86.42	240,993	25,520	-89.41
YEMEN	697,340	1,601,711	129.69	1,919,064	4,542,411	136.70
OMAN	50,000	0	-100.00	48,000	0	-100.00
SYRIA ARAB REPUBLIC	57,000	171,189	200.33	113,733	385,085	238.59
TURKEY	13,808	368	-97.33	57,108	741	-98.70
UNITED ARAB EMIRATES	161,668	72,133	-55.38	454,961	493,187	8.40
QATAR	1,090	1,960	79.82	3,052	5,761	88.76
CYPRUS	7,222	7,313	1.26	19,941	22,168	11.17
EGYPT	0	591,671	-	0	1,827,604	-
LIBYAN ARAB JAMAHIRIYA	1,860,253	1,844,959	-0.82	6,403,698	6,318,094	-1.34
MOROCCO	102,289	129,954	27.05	178,979	260,323	45.45
TUNISIA	90,383	0	-100.00	279,027	0	-100.00
ALGERIA	78,000	172,820	121.56	230,550	404,718	75.54
SUDAN	19,000	0	-100.00	39,786	0	-100.00
NAMIBIA	215,727	0	-100.00	248,553	0	-100.00
TANZANIA, UNITED REPUBLIC OF	48,850	105,664	116.30	51,500	119,620	132.27
MADAGASCAR	62,000	16,153	-73.95	99,600	28,155	-71.73
REUNION	88,105	63,219	-28.25	367,713	313,470	-14.75
MOZAMBIQUE	0	141,850	-	0	181,938	-
BOTSWANA	0	33,548	-	0	75,460	-
EQUATORIAL GUINEA	77,500	172,997	123.22	124,500	311,360	150.09
TOGO	173,190	137,060	-20.86	275,440	278,120	0.97
GHANA	1,593,960	1,488,153	-6.64	1,905,140	2,275,653	19.45
LIBERIA	134,613	98,408	-26.90	245,585	164,613	-32.97
GUINEA	0	18,900	-	0	36,400	-
ANGOLA	414,084	795,378	92.08	631,962	864,858	36.85
CONGO	64,500	152,000	135.66	118,400	326,668	175.90
CAMEROON	434,545	720,959	65.91	691,885	1,260,828	82.23
NIGERIA	220,498	414,959	88.19	400,754	833,824	108.06
SIERRA LEONE	108,500	0	-100.00	164,200	0	-100.00
GABON	204,094	160,558	-21.33	325,321	229,859	-29.34
COTE D'IVOIRE	270,224	208,342	-22.90	484,124	394,786	-18.45
SENEGAL	15,042	0	-100.00	31,130	0	-100.00
MAURITANIA	18,000	18,000	0.00	40,320	42,336	5.00
BENIN	527,000	18,000	-96.58	577,360	45,360	-92.14
GAMBIA	0	37,800	-	0	75,600	-

TABEL 5. PERKEMBANGAN EKSPOR INDONESIA MENURUT KOMODITI DAN NEGARA TUJUAN

JENIS BARANG	BERAT BERSIH (KG)		PERUB	NILAI FOB (US \$)		PERUB
	JAN-AGT 2008	JAN-AGT 2009	%	JAN-AGT 2008	JAN-AGT 2009	%
	(1)	(2)	(3)	(4)	(5)	(6)
SOUTH AFRICA	430,765	970,748	125.35	829,745	1,637,702	97.37
ZIMBABWE	31,000	46,499	50.00	49,200	81,922	66.51
MALAWI	30,998	139,498	350.02	34,674	182,500	426.33
COMOROS	35,500	18,000	-49.30	95,000	46,080	-51.49
MAURITIUS	183,550	20,913	-88.61	269,150	45,207	-83.20
AUSTRALIA	1,233,982	1,546,867	25.36	5,234,288	9,965,245	90.38
NEW ZEALAND	24,866	44,122	77.44	96,753	107,630	11.24
NEW CALEDONIA	0	1,065	-	0	3,678	-
VANUATU	0	17,799	-	0	19,115	-
BRITISH INDIAN OCEAN TERRITOR'	19,000	0	-100.00	40,104	0	-100.00
AMERICAN SAMOA	0	17,340	-	0	1	-
SAMOA	146,472	305,388	108.50	174,200	329,863	89.36
EAST TIMOR	582,488	949,134	62.94	681,897	1,046,135	53.42
UNITED STATES	42,373,726	40,615,147	-4.15	258,002,675	241,638,644	-6.34
CANADA	1,147,093	737,128	-35.74	5,614,696	3,934,211	-29.93
MEXICO	450,902	349,676	-22.45	1,450,592	1,168,792	-19.43
PANAMA	11,000	0	-100.00	33,500	0	-100.00
CHILE	0	17,289	-	0	25,425	-
BRAZIL	0	300	-	0	612	-
TRINIDAD AND TOBAGO	0	100,000	-	0	108,696	-
BAHAMAS	0	18,831	-	0	41,171	-
PUERTO RICO	338,642	366,423	8.20	1,862,794	2,255,641	21.09
DOMINICAN REPUBLIC	76,060	93,348	22.73	184,490	168,855	-8.47
EL SALVADOR	30,999	0	-100.00	38,200	0	-100.00
HAITI	0	34,638	-	0	48,987	-
DOMINICA	0	14,065	-	0	77,714	-
MARTINIQUE	0	46,967	-	0	167,148	-
NETHERLANDS ANTILLES	7,982	22,880	186.64	33,183	139,620	320.76
UNITED KINGDOM	2,159,941	2,565,552	18.78	11,762,372	13,696,810	16.45
NETHERLANDS	3,707,595	3,798,228	2.44	16,319,246	18,322,114	12.27
FRANCE	1,074,019	1,024,778	-4.58	2,652,363	2,875,041	8.40
GERMANY, FED. REP. OF	5,581,106	7,338,618	31.49	16,077,530	22,868,727	42.24
AUSTRIA	16,368	1,540	-90.59	27,020	1,675	-93.80
BELGIUM	2,374,162	2,407,367	1.40	12,008,863	12,577,323	4.73
SWITZERLAND	28	414	1,378.57	64	1,887	2,848.44
DENMARK	126,847	65,577	-48.30	542,893	262,463	-51.65
NORWAY	0	1,067	-	0	2,995	-
SWEDEN	157,322	28,880	-81.64	461,109	238,754	-48.22
FINLAND	20,000	9,020	-54.90	256,000	101,024	-60.54
IRELAND	216,018	18,448	-91.46	1,557,985	39,264	-97.48
ITALY	405,286	532,901	31.49	1,175,347	1,924,823	63.77
SPAIN	289,567	69,240	-76.09	1,269,244	327,607	-74.19
PORTUGAL	24,622	60,000	143.68	9,410	217,200	2,208.18
GREECE	60,129	52,342	-12.95	262,897	207,345	-21.13
DEMOCRATIC REPUBLIC OF THE C	595,422	1,437,035	141.35	872,564	2,255,303	158.47
HUNGARY	0	2,074	-	0	3,340	-
POLAND	53,779	23,340	-56.60	149,622	105,363	-29.58
BULGARIA	326,498	233,287	-28.55	903,668	731,316	-19.07
ALBANIA	15,345	46,035	200.00	62,100	127,530	105.36
UKRAINE	90,708	3,814	-95.80	232,598	10,923	-95.30
LITHUANIA	0	8,471	-	0	113,659	-
ESTONIA	18,000	0	-100.00	63,000	0	-100.00
CROATIA	129,922	145,173	11.74	389,566	510,510	31.05
MALTA	0	14,580	-	0	42,165	-
SLOVAKIA	22,499	0	-100.00	11,725	0	-100.00
SLOVENIA	180,944	155,893	-13.84	451,620	436,914	-3.26
CZECH REPUBLIC	0	14,187	-	0	89,711	-
RUSSIA FEDERATION	940,637	184,441	-80.39	1,718,348	658,052	-61.70
<b>-BERAS GILING</b>	<b>297,804</b>	<b>2,114,879</b>	<b>610.16</b>	<b>237,639</b>	<b>1,556,787</b>	<b>555.11</b>
JAPAN	467	0	-100.00	447	0	-100.00
HONG KONG	16,173	207	-98.72	34,210	313	-99.09
KOREA, REPUBLIC OF	0	25	-	0	30	-
TAIWAN	43,200	92,400	113.89	37,368	64,680	73.09
CHINA	0	16	-	0	1	-
SINGAPORE	117,500	192,000	63.40	94,024	130,363	38.65
MALAYSIA	119,734	9,163	-92.35	70,876	2,798	-96.05
SAUDI ARABIA	730	1,278	75.07	714	810	13.45
SYRIA ARAB REPUBLIC	0	230,000	-	0	138,000	-
TURKEY	0	1,100,000	-	0	862,800	-
KENYA	0	45,000	-	0	21,645	-
AUSTRALIA	0	63,005	-	0	47,716	-
NEW ZEALAND	0	163,660	-	0	132,073	-
UNITED STATES	0	18,000	-	0	23,400	-

TABEL 5. PERKEMBANGAN EKSPOR INDONESIA MENURUT KOMODITI DAN NEGARA TUJUAN

JENIS BARANG	BERAT BERSIH (KG)		PERUB	NILAI FOB (US \$)		PERUB
	JAN-AGT 2008	JAN-AGT 2009	%	JAN-AGT 2008	JAN-AGT 2009	%
	(1)	(2)	(3)	(4)	(5)	(6)
PUERTO RICO	0	200,000	-	0	132,000	-
ITALY	0	125	-	0	158	-
<b>-KOPI OLAHAN</b>	<b>75,820</b>	<b>125,186</b>	<b>65.11</b>	<b>239,717</b>	<b>241,840</b>	<b>0.89</b>
JAPAN	1	38	3,700.00	2	866	43,200.00
KOREA, REPUBLIC OF	0	4	-	0	30	-
TAIWAN	18,000	0	-100.00	55,375	0	-100.00
SINGAPORE	9	54,000	599,900.00	80	166,250	207,712.50
PHILIPPINES	0	6	-	0	33	-
MALAYSIA	15,000	2,605	-82.63	43,635	3,882	-91.10
LEBANON	8,310	0	-100.00	22,050	0	-100.00
EAST TIMOR	0	50,438	-	0	4,390	-
UNITED STATES	18,000	18,048	0.27	61,650	66,318	7.57
BELGIUM	16,500	0	-100.00	56,925	0	-100.00
CZECH REPUBLIC	0	47	-	0	71	-
<b>-TEH OLAHAN</b>	<b>9,442,430</b>	<b>5,559,110</b>	<b>-41.13</b>	<b>23,633,900</b>	<b>16,688,649</b>	<b>-29.39</b>
JAPAN	141,804	143,839	1.44	310,986	419,614	34.93
HONG KONG	923	15,454	1,574.32	6,491	35,371	444.92
KOREA, REPUBLIC OF	3,927	1,725	-56.07	10,519	5,074	-51.76
TAIWAN	409,043	503,399	23.07	958,825	1,120,266	16.84
CHINA	156,141	112,900	-27.69	165,664	113,375	-31.56
MONGOLIA	17,782	12,112	-31.89	102,223	63,885	-37.50
THAILAND	100,678	43,300	-56.99	426,640	161,661	-62.11
SINGAPORE	260,959	355,093	36.07	1,026,491	1,375,301	33.98
PHILIPPINES	171,084	40,911	-76.09	787,745	296,058	-62.42
MALAYSIA	1,224,955	701,179	-42.76	3,370,582	2,266,848	-32.75
CAMBODIA	7,010	910	-87.02	36,285	5,107	-85.93
BRUNEI DARUSSALAM	9,421	0	-100.00	4,408	0	-100.00
VIET NAM	273,865	189,025	-30.98	1,265,267	946,946	-25.16
INDIA	270,197	71,087	-73.69	228,726	110,000	-51.91
PAKISTAN	768,848	488,426	-36.47	1,351,425	907,644	-32.84
SRI LANKA	120,408	0	-100.00	202,023	0	-100.00
AFGHANISTAN	213,916	12,839	-94.00	313,261	17,910	-94.28
IRAN (ISLAMIC REPUBLIC OF)	100,140	89,340	-10.78	176,777	134,524	-23.90
SAUDI ARABIA	92,502	34,856	-62.32	273,277	208,392	-23.74
YEMEN	50,400	0	-100.00	62,359	0	-100.00
TURKEY	0	10,000	-	0	12,500	-
UNITED ARAB EMIRATES	360,650	81,577	-77.38	425,509	111,688	-73.75
QATAR	0	1,553	-	0	549	-
EGYPT	92,660	30,000	-67.62	141,664	36,100	-74.52
KENYA	1	0	-100.00	2	0	-100.00
AUSTRALIA	1,539,550	1,315,210	-14.57	6,782,502	5,228,072	-22.92
NEW ZEALAND	377,519	401,478	6.35	1,417,070	1,399,001	-1.28
NEW CALEDONIA	0	54	-	0	113	-
SAMOA	857	0	-100.00	6,470	0	-100.00
SOLOMON ISLANDS	2,428	0	-100.00	8,085	0	-100.00
EAST TIMOR	23,105	14,091	-39.01	25,267	18,884	-25.26
UNITED STATES	979,580	13,606	-98.61	1,219,113	41,666	-96.58
CANADA	228,000	438	-99.81	228,967	1,452	-99.37
SURINAME	423	3,240	665.96	1,656	16,884	919.57
CHILE	0	10,000	-	0	13,500	-
BRAZIL	1,361	815	-40.12	19,769	32,330	63.54
PUERTO RICO	540	0	-100.00	913	0	-100.00
UNITED KINGDOM	333,679	358,426	7.42	522,181	629,087	20.47
NETHERLANDS	83,634	46,080	-44.90	136,363	209,923	53.94
GERMANY, FED. REP. OF	219,246	201,613	-8.04	259,704	241,158	-7.14
AUSTRIA	0	764	-	0	1,475	-
SWITZERLAND	0	36,196	-	0	106,220	-
SWEDEN	671	0	-100.00	443	0	-100.00
POLAND	206,167	125,798	-38.98	577,814	211,314	-63.43
KYRGYZSTAN	24,480	0	-100.00	34,272	0	-100.00
UKRAINE	60,000	0	-100.00	86,940	0	-100.00
LATVIA	11,438	0	-100.00	15,464	0	-100.00
RUSSIA FEDERATION	502,438	91,776	-81.73	643,758	188,757	-70.68
<b>-GULA PASIR</b>	<b>440,757</b>	<b>490,511</b>	<b>11.29</b>	<b>390,578</b>	<b>405,414</b>	<b>3.80</b>
JAPAN	31,746	61,209	92.81	41,228	42,506	3.10
HONG KONG	10,823	13,853	28.00	20,774	23,084	11.12
KOREA, REPUBLIC OF	0	402	-	0	1,149	-
TAIWAN	74	438	491.89	82	470	473.17
THAILAND	1,781	0	-100.00	3,656	0	-100.00
SINGAPORE	2,332	60,660	2,501.20	3,180	25,810	711.64
MALAYSIA	209,364	217,723	3.99	50,607	46,303	-8.50

TABEL 5. PERKEMBANGAN EKSPOR INDONESIA MENURUT KOMODITI DAN NEGARA TUJUAN

JENIS BARANG	BERAT BERSIH (KG)		PERUB	NILAI FOB (US \$)		PERUB
	JAN-AGT 2008	JAN-AGT 2009	%	JAN-AGT 2008	JAN-AGT 2009	%
	(1)	(2)	(3)	(4)	(5)	(6)
SAUDI ARABIA	1,500	5,105	240.33	892	6,800	662.33
JORDAN	1,427	0	-100.00	3,012	0	-100.00
UNITED ARAB EMIRATES	0	529	-	0	1,995	-
AUSTRALIA	18,575	17,327	-6.72	91,828	41,892	-54.38
TONGA	45	0	-100.00	36	0	-100.00
EAST TIMOR	0	1,769	-	0	101	-
UNITED STATES	36,093	33,862	-6.18	71,964	124,998	73.70
CANADA	123,478	75,610	-38.77	98,814	75,944	-23.14
NETHERLANDS	3,519	777	-77.92	4,505	2,625	-41.73
FINLAND	0	1,247	-	0	11,737	-
<b>-GULA LAINNYA</b>	<b>7,371,233</b>	<b>10,675,064</b>	<b>44.82</b>	<b>4,928,242</b>	<b>6,899,129</b>	<b>39.99</b>
JAPAN	68,710	3,508	-94.89	49,777	4,842	-90.27
HONG KONG	50,573	32,861	-35.02	66,916	30,940	-53.76
KOREA, REPUBLIC OF	59,665	224,280	275.90	46,785	224,740	380.37
TAIWAN	165	0	-100.00	102	0	-100.00
CHINA	1,019,180	1,644	-99.84	576,876	2,137	-99.63
PAPUA NEW GUINEA	18,784	4,727	-74.83	19,508	2,805	-85.62
THAILAND	515,556	36,068	-93.00	284,926	32,619	-88.55
SINGAPORE	951,683	684,948	-28.03	794,269	639,696	-19.46
PHILIPPINES	18,036	44	-99.76	36,670	3,846	-89.51
MALAYSIA	341,075	269,933	-20.86	354,308	248,719	-29.80
BRUNEI DARUSSALAM	4,289	0	-100.00	11,549	0	-100.00
VIET NAM	2,241,202	2,517,419	12.32	1,300,002	1,222,658	-5.95
MALDIVES	51,153	864	-98.31	18,082	1,853	-89.75
INDIA	10,430	6,581	-36.90	19,289	15,081	-21.82
PAKISTAN	5,420	2,500	-53.87	10,801	1,925	-82.18
BANGLADESH	0	40,600	-	0	18,035	-
IRAN (ISLAMIC REPUBLIC OF)	0	204,000	-	0	75,020	-
SAUDI ARABIA	21,515	25,711	19.50	16,972	23,380	37.76
ISRAEL	9,250	215,606	2,230.88	5,365	144,613	2,595.49
JORDAN	0	203	-	0	1,727	-
SYRIA ARAB REPUBLIC	49,517	0	-100.00	28,080	0	-100.00
TURKEY	181,344	55,500	-69.40	100,751	30,038	-70.19
KENYA	0	24,000	-	0	9,840	-
TOGO	0	96,000	-	0	39,920	-
NIGERIA	0	348,000	-	0	140,460	-
BENIN	0	1,958	-	0	675	-
GAMBIA	0	1	-	0	1	-
SEYCHELLES	0	303	-	0	680	-
SOUTH AFRICA	69,433	131,050	88.74	41,311	56,727	37.32
AUSTRALIA	238,726	120,735	-49.43	167,355	92,296	-44.85
NEW ZEALAND	172,742	350,246	102.76	123,303	216,386	75.49
MICRONESIA, FEDERATED STATES	0	62	-	0	60	-
VANUATU	7,239	0	-100.00	11,425	0	-100.00
AMERICAN SAMOA	2,018	0	-100.00	2,716	0	-100.00
COOK ISLANDS	0	3,435	-	0	4,598	-
FIJI	164	0	-100.00	500	0	-100.00
SAMOA	479	0	-100.00	1,540	0	-100.00
TONGA	1,114	0	-100.00	1,099	0	-100.00
TUVALU	0	370	-	0	980	-
EAST TIMOR	120	8,930	7,341.67	142	18,755	13,107.75
UNITED STATES	627,547	4,041,785	544.06	473,721	2,789,690	488.89
CANADA	25,121	263,508	948.96	13,775	168,881	1,126.00
GUATEMALA	0	48,000	-	0	21,292	-
SURINAME	204	0	-100.00	800	0	-100.00
BRAZIL	0	18,500	-	0	9,138	-
COLOMBIA	0	150	-	0	2	-
UNITED KINGDOM	51,000	30,750	-39.71	27,904	20,197	-27.62
NETHERLANDS	38,808	436,921	1,025.85	41,222	317,367	669.90
GERMANY, FED. REP. OF	0	39	-	0	156	-
SWITZERLAND	130	0	-100.00	295	0	-100.00
NORWAY	259,000	330,798	27.72	146,603	203,904	39.09
FINLAND	0	207	-	0	1,840	-
ITALY	0	280	-	0	60	-
SPAIN	259,841	30,989	-88.07	133,503	17,400	-86.97
PORTUGAL	0	61,050	-	0	43,150	-
<b>-MAKANAN OLAHAN LAINNYA</b>	<b>242,491,378</b>	<b>232,321,009</b>	<b>-4.19</b>	<b>465,480,436</b>	<b>495,184,478</b>	<b>6.38</b>
JAPAN	7,330,449	3,985,491	-45.63	16,126,991	14,167,610	-12.15
HONG KONG	5,265,681	6,340,162	20.41	27,766,776	37,798,836	36.13
KOREA, DEMOCRATIC PEOPLE'S R	12,343	24,084	95.12	15,576	25,422	63.21
KOREA, REPUBLIC OF	4,002,332	3,675,098	-8.18	6,185,565	6,237,546	0.84
TAIWAN	13,148,919	11,749,773	-10.64	20,627,826	18,366,410	-10.96

TABEL 5. PERKEMBANGAN EKSPOR INDONESIA MENURUT KOMODITI DAN NEGARA TUJUAN

JENIS BARANG	BERAT BERSIH (KG)		PERUB	NILAI FOB (US \$)		PERUB
	JAN-AGT 2008	JAN-AGT 2009	%	JAN-AGT 2008	JAN-AGT 2009	%
	(1)	(2)	(3)	(4)	(5)	(6)
CHINA	2,327,926	2,903,444	24.72	5,638,607	7,430,232	31.77
MONGOLIA	36,732	0	-100.00	53,442	0	-100.00
MACAU	12,452	21,898	75.86	497,855	198,506	-60.13
PAPUA NEW GUINEA	1,634,399	2,731,724	67.14	2,543,540	7,500,491	194.88
THAILAND	8,374,776	8,902,500	6.30	17,659,846	19,304,751	9.31
SINGAPORE	10,629,424	9,548,920	-10.17	63,411,153	68,599,716	8.18
PHILIPPINES	27,060,295	32,292,871	19.34	44,982,774	54,786,572	21.79
MALAYSIA	40,758,883	40,948,024	0.46	58,897,619	55,781,506	-5.29
MYANMAR (FORM. BURMA)	144,032	100,540	-30.20	258,358	363,807	40.82
CAMBODIA	34,928	228,091	553.03	72,400	1,202,026	1,560.26
BRUNEI DARUSSALAM	2,265,145	2,313,340	2.13	4,245,660	4,115,576	-3.06
LAO PEOPLE'S DEMOCRATIC REPL	45,300	6,000	-86.75	263,680	17,025	-93.54
NEPAL	47,836	4,300	-91.01	71,762	11,290	-84.27
VIET NAM	8,551,766	8,242,649	-3.61	19,605,217	18,472,203	-5.78
MALDIVES	763,953	613,655	-19.67	1,287,330	1,051,150	-18.35
INDIA	1,427,502	1,488,279	4.26	2,240,932	2,349,098	4.83
PAKISTAN	924,677	601,026	-35.00	2,423,289	1,849,927	-23.66
BANGLADESH	565,831	568,008	0.38	886,196	1,071,109	20.87
SRI LANKA	242,322	196,323	-18.98	454,247	279,900	-38.38
AFGHANISTAN	79,688	157,258	97.34	215,319	642,743	198.51
IRAQ	0	20,088	-	0	27,551	-
IRAN (ISLAMIC REPUBLIC OF)	13,243	45,365	242.56	40,487	117,066	189.14
SAUDI ARABIA	8,516,733	11,293,683	32.61	17,859,483	30,981,287	73.47
ISRAEL	634,682	848,778	33.73	952,874	1,151,106	20.80
KUWAIT	414,050	402,106	-2.88	902,108	948,480	5.14
JORDAN	2,409,305	1,707,453	-29.13	4,291,910	3,163,467	-26.29
LEBANON	186,696	385,642	106.56	444,103	753,269	69.62
YEMEN	383,127	542,897	41.70	480,986	1,122,579	133.39
OMAN	111,566	128,997	15.62	200,625	289,826	44.46
SYRIA ARAB REPUBLIC	61,341	148,993	142.89	67,460	189,536	180.96
TURKEY	505,681	253,146	-49.94	554,709	272,024	-50.96
UNITED ARAB EMIRATES	4,309,865	3,823,383	-11.29	8,073,553	7,646,147	-5.29
QATAR	181,849	269,488	48.19	367,009	460,645	25.51
BAHRAIN	329,178	416,067	26.40	567,618	658,294	15.97
CYPRUS	25,695	17,848	-30.54	42,145	26,982	-35.98
EGYPT	330,518	455,638	37.86	550,982	802,615	45.67
LIBYAN ARAB JAMAHIRIYA	188,907	98,081	-48.08	446,045	349,491	-21.65
MOROCCO	40,424	254,436	529.42	54,598	169,054	209.63
TUNISIA	0	10,000	-	0	1,890	-
ALGERIA	147,119	105,064	-28.59	144,466	91,759	-36.48
SUDAN	5,217	8,128	55.80	14,802	16,260	9.85
ERITREA	0	47,706	-	0	198,720	-
NAMIBIA	20,430	5,769	-71.76	32,055	4,808	-85.00
ETHIOPIA	0	5,183	-	0	62,626	-
TANZANIA, UNITED REPUBLIC OF	82,721	18,837	-77.23	68,100	20,714	-69.58
MADAGASCAR	255,993	386,247	50.88	297,904	429,643	44.22
KENYA	304,365	264,609	-13.06	570,082	498,596	-12.54
REUNION	8,123	0	-100.00	18,935	0	-100.00
TOGO	5,520	16,836	205.00	6,900	80,185	1,062.10
GHANA	295,999	438,795	48.24	508,279	757,784	49.09
GUINEA	142,186	234,878	65.19	401,223	879,223	119.14
ANGOLA	219,946	206,894	-5.93	264,423	484,918	83.39
CONGO	0	18,455	-	0	10,528	-
CAMEROON	117,877	24,988	-78.80	146,282	45,782	-68.70
NIGERIA	5,683,420	3,852,447	-32.22	11,394,710	8,392,939	-26.34
SIERRA LEONE	10,953	7,948	-27.44	41,610	33,120	-20.40
GABON	0	20,982	-	0	17,651	-
COTE D'IVOIRE	3,835	10,000	160.76	12,450	195,782	1,472.55
SENEGAL	17,812	30,449	70.95	26,561	225,964	750.74
MAURITANIA	13,794	8,249	-40.20	34,856	25,144	-27.86
MALI	27,360	391	-98.57	224,670	775	-99.66
BENIN	295,163	118,541	-59.84	674,116	177,498	-73.67
GAMBIA	3,438	49,098	1,328.10	6,527	190,825	2,823.62
SEYCHELLES	57,992	47,047	-18.87	140,915	120,006	-14.84
UGANDA	5,189	15,160	192.16	15,793	29,037	83.86
NIGER	35,638	10,240	-71.27	25,808	12,000	-53.50
DJIBOUTI	0	7,198	-	0	29,411	-
SAO TOME AND PRINCIPE	9,848	4,995	-49.28	18,107	9,277	-48.77
SOUTH AFRICA	1,632,983	1,030,998	-36.86	2,659,966	1,715,199	-35.52
ZIMBABWE	11,749	5,578	-52.52	15,534	8,235	-46.99
COMOROS	1,023	165	-83.87	3,922	512	-86.95
MAURITIUS	424,270	419,994	-1.01	772,364	836,310	8.28
ZAIRE	101	0	-100.00	353	0	-100.00
AUSTRALIA	10,643,411	12,152,993	14.18	20,901,117	22,896,513	9.55

TABEL 5. PERKEMBANGAN EKSPOR INDONESIA MENURUT KOMODITI DAN NEGARA TUJUAN

JENIS BARANG	BERAT BERSIH (KG)		PERUB	NILAI FOB (US \$)		PERUB
	JAN-AGT 2008	JAN-AGT 2009	%	JAN-AGT 2008	JAN-AGT 2009	%
	(1)	(2)	(3)	(4)	(5)	(6)
NEW ZEALAND	2,024,873	2,161,827	6.76	3,519,745	4,079,893	15.91
MICRONESIA, FEDERATED STATES	79,375	25,761	-67.55	111,961	54,229	-51.56
GUAM	7,670	8,823	15.03	82,198	75,904	-7.66
PALAU	1,733	0	-100.00	9,013	0	-100.00
NAURU	0	11,014	-	0	19,136	-
NEW CALEDONIA	55,602	95,628	71.99	120,330	195,253	62.26
NORTHERN MARIANA ISLANDS	3,386	10,880	221.32	7,591	31,665	317.14
VANUATU	107,128	78,409	-26.81	201,577	129,061	-35.97
AMERICAN SAMOA	78,072	68,593	-12.14	129,877	111,379	-14.24
COOK ISLANDS	15,960	30,123	88.74	29,469	44,247	50.15
FIJI	465,616	354,632	-23.84	879,049	692,893	-21.18
KIRIBATI	22,812	31,254	37.01	54,056	69,045	27.73
MARSHALL ISLANDS	4,839	7,035	45.38	14,063	13,754	-2.20
SAMOA	141,219	84,642	-40.06	255,675	172,253	-32.63
SOLOMON ISLANDS	526,017	498,706	-5.19	766,295	915,603	19.48
TONGA	636,642	443,348	-30.36	845,705	594,441	-29.71
TUVALU	12,693	20,430	60.95	25,315	36,710	45.01
EAST TIMOR	8,697,716	9,625,040	10.66	5,772,238	9,641,454	67.03
UNITED STATES	24,506,598	16,967,803	-30.76	40,438,201	34,079,166	-15.73
CANADA	1,979,481	1,638,315	-17.24	2,792,806	3,366,781	20.55
MEXICO	922,930	692,137	-25.01	1,920,021	1,380,352	-28.11
GUATEMALA	26,474	6,505	-75.43	28,876	8,400	-70.91
PANAMA	13,317	6,750	-49.31	21,583	12,500	-42.08
CUBA	0	3,718	-	0	5,473	-
SURINAME	128,810	99,929	-22.42	238,619	194,231	-18.60
CHILE	73,227	8,216	-88.78	392,616	26,840	-93.16
VENEZUELA	72,838	51,000	-29.98	58,450	33,150	-43.28
ARGENTINA	0	23,965	-	0	36,915	-
BRAZIL	337,477	1,074,454	218.38	206,433	635,497	207.85
COLOMBIA	49,486	48,429	-2.14	112,194	135,677	20.93
URUGUAY	9,802	9,527	-2.81	26,821	21,298	-20.59
GUYANA	0	13,532	-	0	13,453	-
TRINIDAD AND TOBAGO	16,314	14,909	-8.61	34,927	42,913	22.86
JAMAICA	9,059	0	-100.00	25,353	0	-100.00
PUERTO RICO	364,674	874,799	139.89	552,117	1,221,279	121.20
DOMINICAN REPUBLIC	199,860	198,498	-0.68	97,199	51,340	-47.18
COSTA RICA	36,999	24,013	-35.10	33,800	17,169	-49.20
HAITI	0	13,679	-	0	17,480	-
BARBADOS	4,189	5,559	32.70	12,014	14,401	19.87
DOMINICA	17,000	37,537	120.81	5,200	20,265	289.71
FRENCH POLYNESIA	63,986	61,797	-3.42	156,944	162,062	3.26
NETHERLANDS ANTILLES	89	2,006	2,153.93	734	13,177	1,695.23
UNITED KINGDOM	1,105,316	1,370,167	23.96	2,889,033	3,617,992	25.23
NETHERLANDS	13,901,485	11,007,871	-20.82	13,460,614	12,443,504	-7.56
FRANCE	460,990	90,708	-80.32	919,961	179,346	-80.51
GERMANY, FED. REP. OF	895,840	828,982	-7.46	2,148,810	2,725,953	26.86
AUSTRIA	110,015	83,594	-24.02	451,676	436,694	-3.32
BELGIUM	244,758	279,871	14.35	1,218,824	936,645	-23.15
SWITZERLAND	8,437	13,368	58.44	17,800	41,391	132.53
DENMARK	2,576	300	-88.35	20,823	44,198	112.26
NORWAY	45,384	60,622	33.58	103,010	122,166	18.60
SWEDEN	1,012,197	331,475	-67.25	1,069,499	352,090	-67.08
FINLAND	2,374,180	433,835	-81.73	3,651,052	758,730	-79.22
IRELAND	215	12,123	5,538.60	1,013	34,396	3,295.46
ITALY	134,677	172,278	27.92	1,002,934	804,728	-19.76
SPAIN	3,096,098	1,870,349	-39.59	3,376,408	1,846,387	-45.32
PORTUGAL	480,743	287,934	-40.11	397,716	223,809	-43.73
MONTSERRAT	0	3,130	-	0	4,455	-
GREECE	90,688	9,277	-89.77	179,766	57,670	-67.92
DEMOCRATIC REPUBLIC OF THE C	147,430	36,279	-75.39	200,453	54,950	-72.59
HUNGARY	15,089	0	-100.00	45,583	0	-100.00
POLAND	51,853	110,635	113.36	203,405	365,964	79.92
ROMANIA	17,413	41,151	136.32	27,801	19,618	-29.43
BULGARIA	92,387	92,137	-0.27	263,400	237,012	-10.02
YUGOSLAVIA	24,872	0	-100.00	57,869	0	-100.00
ARMENIA	0	5,002	-	0	10,753	-
BELARUS	20,160	8,928	-55.71	42,480	21,452	-49.50
KAZAKHSTAN	8,736	17,856	104.40	18,408	42,904	133.07
KYRGYZSTAN	0	3,744	-	0	8,996	-
UKRAINE	120,310	81,001	-32.67	122,819	87,813	-28.50
LITHUANIA	319,467	45,744	-85.68	391,812	134,996	-65.55
LATVIA	37,280	4,118	-88.95	74,941	8,996	-88.00
ESTONIA	106,255	37,700	-64.52	161,042	15,080	-90.64
GEORGIA	8,001	0	-100.00	12,798	0	-100.00

TABEL 5. PERKEMBANGAN EKSPOR INDONESIA MENURUT KOMODITI DAN NEGARA TUJUAN

JENIS BARANG	BERAT BERSIH (KG)		PERUB	NILAI FOB (US \$)		PERUB
	JAN-AGT 2008	JAN-AGT 2009	%	JAN-AGT 2008	JAN-AGT 2009	%
	(1)	(2)	(3)	(4)	(5)	(6)
CROATIA	37,448	30,141	-19.51	73,351	49,684	-32.27
MALTA	151,840	247,649	63.10	261,894	461,428	76.19
SLOVAKIA	707	0	-100.00	3,903	0	-100.00
SLOVENIA	27,456	0	-100.00	118,969	0	-100.00
CZECH REPUBLIC	348,492	412,016	18.23	381,419	604,191	58.41
RUSSIA FEDERATION	464,694	517,393	11.34	358,600	791,243	120.65
<b>SEMEN</b>	<b>3,149,610,113</b>	<b>2,620,401,791</b>	<b>-16.80</b>	<b>112,621,507</b>	<b>99,394,237</b>	<b>-11.74</b>
JAPAN	10,933,064	3,610,160	-66.98	727,765	280,204	-61.50
HONG KONG	888,000	2,017,200	127.16	85,559	202,922	137.17
TAIWAN	13,988,000	12,412,320	-11.26	1,077,991	988,055	-8.34
CHINA	0	40	-	0	10	-
PAPUA NEW GUINEA	0	5,984	-	0	2,300	-
THAILAND	449	10,902	2,328.06	40	1,000	2,400.00
SINGAPORE	74,718,766	5,949,502	-92.04	2,491,453	365,453	-85.33
PHILIPPINES	396,000	224,000	-43.43	37,548	21,803	-41.93
MALAYSIA	291,199,862	279,636,493	-3.97	9,842,488	9,595,679	-2.51
MYANMAR (FORM. BURMA)	149,000	0	-100.00	21,455	0	-100.00
CAMBODIA	0	245	-	0	675	-
BRUNEI DARUSSALAM	98,764,373	80,468,499	-18.52	2,251,010	3,031,462	34.67
VIET NAM	19,587,567	90,000	-99.54	1,285,432	9,372	-99.27
MALDIVES	44,100,000	8,500,359	-80.72	2,012,432	411,950	-79.53
INDIA	132,000	188,772,452	142,909.43	12,077	5,919,702	48,916.33
PAKISTAN	336	0	-100.00	1,276	0	-100.00
BANGLADESH	468,770,716	431,864,827	-7.87	12,971,903	12,816,296	-1.20
SRI LANKA	747,457,083	465,462,776	-37.73	31,004,598	20,946,597	-32.44
UNITED ARAB EMIRATES	3,000,084	221,223,410	7,273.91	124,545	7,107,908	5,607.10
QATAR	36,300,000	0	-100.00	1,598,900	0	-100.00
BAHRAIN	0	26,000,000	-	0	835,380	-
SUDAN	3,000,000	0	-100.00	159,000	0	-100.00
TANZANIA, UNITED REPUBLIC OF	126,668,485	82,022,187	-35.25	4,020,834	2,794,217	-30.51
MADAGASCAR	62,154,287	128,228,710	106.31	2,431,515	5,644,469	132.14
REUNION	0	625	-	0	817	-
MOZAMBIQUE	116,850,360	34,579,651	-70.41	3,881,102	1,123,838	-71.04
EQUATORIAL GUINEA	0	21,000,000	-	0	1,239,000	-
TOGO	77,061,365	64,200,000	-16.69	2,403,159	2,062,746	-14.17
GHANA	506,632,575	105,500,000	-79.18	16,119,118	3,423,290	-78.76
NIGERIA	0	112,000	-	0	11,219	-
SEYCHELLES	10,306,710	0	-100.00	767,589	0	-100.00
COMOROS	0	3,500,812	-	0	192,545	-
MAURITIUS	127,480,985	187,222,431	46.86	5,608,339	7,550,423	34.63
AUSTRALIA	196,676,014	160,962,228	-18.16	6,087,121	5,909,358	-2.92
NEW ZEALAND	117,807	2,980,000	2,429.56	15,683	458,920	2,826.23
NORTHERN MARIANA ISLANDS	0	34,830,524	-	0	1,393,221	-
VANUATU	3,676,500	0	-100.00	171,280	0	-100.00
AMERICAN SAMOA	7,090,000	0	-100.00	345,004	0	-100.00
KIRIBATI	112,000	0	-100.00	8,064	0	-100.00
SAMOA	9,982,000	0	-100.00	466,091	0	-100.00
SOLOMON ISLANDS	1,200,100	0	-100.00	60,769	0	-100.00
TONGA	1,368,560	0	-100.00	67,410	0	-100.00
EAST TIMOR	19,604,938	54,661,171	178.81	1,244,361	4,235,419	240.37
UNITED STATES	0	2,557	-	0	2,107	-
MEXICO	17,592,743	0	-100.00	686,116	0	-100.00
FRENCH POLYNESIA	34,077,500	14,317,000	-57.99	1,566,288	791,479	-49.47
NETHERLANDS	0	24,010	-	0	7,456	-
FRANCE	328	7,047	2,048.48	327	5,388	1,547.71
GERMANY, FED. REP. OF	2,146	36	-98.32	65	133	104.62
BELGIUM	0	70	-	0	5	-
SWEDEN	17,569,023	0	-100.00	962,174	0	-100.00
SPAIN	0	48	-	0	25	-
PORTUGAL	0	61	-	0	137	-
SLOVAKIA	387	1,093	182.43	3,626	11,215	209.29
RUSSIA FEDERATION	0	361	-	0	42	-
<b>-DARI ROTAN</b>	<b>4,710,973</b>	<b>2,470,551</b>	<b>-47.56</b>	<b>12,826,962</b>	<b>8,586,676</b>	<b>-33.06</b>
JAPAN	213,607	170,851	-20.02	1,063,230	931,136	-12.42
HONG KONG	0	18	-	0	174	-
KOREA, REPUBLIC OF	755,739	370,475	-50.98	1,743,451	887,161	-49.11
TAIWAN	36,507	35,938	-1.56	93,297	98,413	5.48
CHINA	1,548	584	-62.27	2,693	900	-66.58
PAPUA NEW GUINEA	2,450	1,127	-54.00	2,266	923	-59.27
THAILAND	2,842	2,452	-13.72	6,138	3,111	-49.32
SINGAPORE	3,085	165	-94.65	6,142	354	-94.24
PHILIPPINES	0	88	-	0	130	-

TABEL 5. PERKEMBANGAN EKSPOR INDONESIA MENURUT KOMODITI DAN NEGARA TUJUAN

JENIS BARANG	BERAT BERSIH (KG)		PERUB	NILAI FOB (US \$)		PERUB
	JAN-AGT 2008	JAN-AGT 2009	%	JAN-AGT 2008	JAN-AGT 2009	%
	(1)	(2)	(3)	(4)	(5)	(6)
MALAYSIA	8,402	13,011	54.86	31,107	28,790	-7.45
BRUNEI DARUSSALAM	1,357	0	-100.00	2,397	0	-100.00
VIET NAM	9,833	0	-100.00	5,994	0	-100.00
MALDIVES	2,552	769	-69.87	19,678	4,920	-75.00
INDIA	9,433	1,348	-85.71	49,854	1,827	-96.34
SRI LANKA	511	0	-100.00	495	0	-100.00
IRAN (ISLAMIC REPUBLIC OF)	1,534	0	-100.00	807	0	-100.00
SAUDI ARABIA	178	18,417	10,246.63	587	51,079	8,601.70
ISRAEL	2,344	168	-92.83	4,613	399	-91.35
KUWAIT	305	0	-100.00	6,466	0	-100.00
JORDAN	1,299	1,710	31.64	1,004	1,541	53.49
LEBANON	129	650	403.88	45	1,831	3,968.89
OMAN	27	35	29.63	422	921	118.25
TURKEY	3,967	5,189	30.80	7,170	2,893	-59.65
UNITED ARAB EMIRATES	4,733	5,078	7.29	42,642	13,862	-67.49
BAHRAIN	321	0	-100.00	203	0	-100.00
CYPRUS	36	79	119.44	44	560	1,172.73
EGYPT	553	19	-96.56	566	132	-76.68
MOROCCO	43	0	-100.00	45	0	-100.00
TUNISIA	22	0	-100.00	46	0	-100.00
ALGERIA	1,028	0	-100.00	626	0	-100.00
SUDAN	103	0	-100.00	300	0	-100.00
NAMIBIA	0	41	-	0	97	-
ETHIOPIA	757	0	-100.00	600	0	-100.00
MADAGASCAR	304	0	-100.00	493	0	-100.00
KENYA	4,000	0	-100.00	8,000	0	-100.00
REUNION	997	362	-63.69	648	522	-19.44
ANGOLA	0	857	-	0	944	-
COTE D'IVOIRE	0	125	-	0	255	-
SEYCHELLES	421	34,366	8,062.95	728	56,830	7,706.32
UGANDA	0	9	-	0	46	-
SOUTH AFRICA	5,113	2,707	-47.06	14,863	5,214	-64.92
MAURITIUS	380	901	137.11	431	1,273	195.36
VIRGIN ISLANDS (BRITISH)	0	92	-	0	356	-
AUSTRALIA	136,561	90,324	-33.86	328,879	213,092	-35.21
NEW ZEALAND	27,475	13,256	-51.75	76,549	39,409	-48.52
NEW CALEDONIA	447	983	119.91	1,066	1,694	58.91
VANUATU	0	30	-	0	119	-
COOK ISLANDS	0	161	-	0	521	-
FIJI	5,570	463	-91.69	48,472	3,424	-92.94
SOLOMON ISLANDS	17	0	-100.00	48	0	-100.00
UNITED STATES	627,777	302,883	-51.75	2,941,688	1,816,226	-38.26
CANADA	11,969	5,995	-49.91	30,454	26,509	-12.95
MEXICO	12,053	1,704	-85.86	11,635	14,692	26.27
GUATEMALA	0	184	-	0	396	-
SURINAME	0	717	-	0	3,630	-
CHILE	160	291	81.88	552	838	51.81
VENEZUELA	26	4	-84.62	72	18	-75.00
ARGENTINA	493	43	-91.28	831	53	-93.62
BRAZIL	14,980	4,353	-70.94	54,186	11,713	-78.38
COLOMBIA	565	0	-100.00	601	0	-100.00
URUGUAY	7	15	114.29	49	12	-75.51
PARAGUAY	38	0	-100.00	78	0	-100.00
BAHAMAS	23	0	-100.00	23	0	-100.00
JAMAICA	197	0	-100.00	66	0	-100.00
PUERTO RICO	1,034	293	-71.66	3,556	991	-72.13
DOMINICAN REPUBLIC	5,854	3,915	-33.12	9,149	15,265	66.85
ANTIGUA AND BARBUDA	178	0	-100.00	678	0	-100.00
ANGUILLA	0	222	-	0	620	-
ARUBA	0	347	-	0	795	-
FRENCH GUIANA	97	0	-100.00	376	0	-100.00
FRENCH POLYNESIA	3,248	1,944	-40.15	4,732	2,795	-40.93
MARTINIQUE	802	501	-37.53	1,475	806	-45.36
SAINT LUCIA	300	312	4.00	1,581	450	-71.54
TURKS AND CAICOS ISLANDS	944	0	-100.00	2,017	0	-100.00
GUADELOUPE	340	341	0.29	1,212	330	-72.77
SAINT KITTS AND NEVIS	36	0	-100.00	58	0	-100.00
UNITED KINGDOM	1,297,488	83,342	-93.58	2,151,030	358,798	-83.32
NETHERLANDS	838,410	772,528	-7.86	2,284,943	2,336,460	2.25
FRANCE	84,680	69,047	-18.46	228,303	175,426	-23.16
GERMANY, FED. REP. OF	212,583	97,030	-54.36	427,801	313,926	-26.62
AUSTRIA	221	66	-70.14	267	114	-57.30
BELGIUM	62,477	158,009	152.91	205,902	506,504	145.99
SWITZERLAND	1,201	2,269	88.93	9,945	10,234	2.91

TABEL 5. PERKEMBANGAN EKSPOR INDONESIA MENURUT KOMODITI DAN NEGARA TUJUAN

JENIS BARANG	BERAT BERSIH (KG)		PERUB	NILAI FOB (US \$)		PERUB
	JAN-AGT 2008	JAN-AGT 2009	%	JAN-AGT 2008	JAN-AGT 2009	%
	(1)	(2)	(3)	(4)	(5)	(6)
DENMARK	24,602	7,018	-71.47	79,805	26,070	-67.33
NORWAY	2,484	2,486	0.08	9,804	4,164	-57.53
SWEDEN	11,583	12,773	10.27	71,692	79,788	11.29
FINLAND	16,382	10,704	-34.66	182,167	91,996	-49.50
IRELAND	5,298	730	-86.22	10,513	941	-91.05
ITALY	125,282	26,428	-78.91	194,180	77,241	-60.22
SPAIN	35,539	44,507	25.23	181,272	183,733	1.36
PORTUGAL	6,303	1,272	-79.82	25,403	445	-98.25
GREECE	8,748	11,866	35.64	24,136	12,720	-47.30
HUNGARY	3,352	3,352	0.00	21,295	3,566	-83.25
POLAND	4,116	3,352	-18.56	12,737	14,683	15.28
ROMANIA	477	0	-100.00	1,809	0	-100.00
BULGARIA	6,737	519	-92.30	5,618	887	-84.21
YUGOSLAVIA	6,389	7,345	14.96	7,036	5,726	-18.62
KAZAKHSTAN	2,418	1,925	-20.39	6,980	7,472	7.05
UKRAINE	401	0	-100.00	1,195	0	-100.00
LITHUANIA	0	53	-	0	170	-
LATVIA	42	2,291	5,354.76	181	9,965	5,405.52
CROATIA	1,599	10,693	568.73	3,691	13,254	259.09
MALTA	40	0	-100.00	16	0	-100.00
SLOVAKIA	0	10,745	-	0	50,655	-
SLOVENIA	625	728	16.48	3,333	2,886	-13.41
CZECH REPUBLIC	21,934	31,844	45.18	30,087	44,987	49.52
RUSSIA FEDERATION	1,911	717	-62.48	7,647	2,873	-62.43
<b>-DARI BAHAN LAINNYA</b>	<b>10,269,057</b>	<b>7,728,963</b>	<b>-24.74</b>	<b>27,776,834</b>	<b>18,897,148</b>	<b>-31.97</b>
JAPAN	921,400	557,989	-39.44	4,228,634	2,807,822	-33.60
HONG KONG	13,861	10,103	-27.11	28,187	36,132	28.19
KOREA, DEMOCRATIC PEOPLE'S R	177	0	-100.00	231	0	-100.00
KOREA, REPUBLIC OF	379,402	245,593	-35.27	858,282	376,315	-56.15
TAIWAN	726,368	716,040	-1.42	297,479	279,157	-6.16
CHINA	313,404	30,352	-90.32	162,610	45,523	-72.00
MACAU	3	0	-100.00	12	0	-100.00
PAPUA NEW GUINEA	875	2,350	168.57	1,481	1,925	29.98
THAILAND	23,748	24,796	4.41	58,329	42,783	-26.65
SINGAPORE	84,411	47,839	-43.33	147,111	74,399	-49.43
PHILIPPINES	5,103	3,126	-38.74	8,555	6,428	-24.86
MALAYSIA	345,562	758,660	119.54	307,473	405,077	31.74
CAMBODIA	3	729	24,200.00	6	662	10,933.33
BRUNEI DARUSSALAM	2,021	2,183	8.02	3,205	4,236	32.17
LAO PEOPLE'S DEMOCRATIC REPL	0	113	-	0	2,747	-
VIET NAM	162	4	-97.53	2,847	12	-99.58
MALDIVES	44,555	33,645	-24.49	215,741	125,550	-41.81
INDIA	54,028	9,522	-82.38	77,016	30,419	-60.50
SRI LANKA	12,344	5,596	-54.67	36,220	15,211	-58.00
IRAN (ISLAMIC REPUBLIC OF)	55,221	14,902	-73.01	65,309	36,857	-43.57
SAUDI ARABIA	27,924	17,682	-36.68	24,815	30,110	21.34
ISRAEL	22,895	5,026	-78.05	40,310	4,071	-89.90
KUWAIT	5,529	4,620	-16.44	19,088	9,830	-48.50
JORDAN	7,690	35,081	356.19	9,059	56,640	525.23
LEBANON	2,254	40,645	1,703.24	7,442	490,559	6,491.76
YEMEN	475	0	-100.00	229	0	-100.00
OMAN	1,327	844	-36.40	1,280	4,752	271.25
SYRIA ARAB REPUBLIC	0	203	-	0	234	-
TURKEY	22,377	25,811	15.35	49,598	38,280	-22.82
UNITED ARAB EMIRATES	43,090	19,164	-55.53	132,727	78,271	-41.03
QATAR	1,090	128	-88.26	3,854	258	-93.31
BAHRAIN	35,228	30,429	-13.62	18,155	2,749	-84.86
CYPRUS	7,523	33,334	343.09	26,737	29,420	10.03
EGYPT	38,783	3,083	-92.05	62,371	6,202	-90.06
LIBYAN ARAB JAMAHIRIYA	0	5,868	-	0	23,856	-
MOROCCO	600	5,463	810.50	1,690	22,935	1,257.10
TUNISIA	4,983	5,116	2.67	12,013	45,496	278.72
ALGERIA	0	30	-	0	16	-
NAMIBIA	84	732	771.43	360	629	74.72
ETHIOPIA	0	47	-	0	75	-
TANZANIA, UNITED REPUBLIC OF	1,165	408	-64.98	659	1,893	187.25
MADAGASCAR	4,825	8,818	82.76	7,076	36,626	417.61
KENYA	8,043	1,846	-77.05	4,891	5,118	4.64
REUNION	64,069	57,805	-9.78	171,168	140,995	-17.63
MOZAMBIQUE	188	3,644	1,838.30	173	3,866	2,134.68
ANGOLA	42	7,760	18,376.19	20	4,491	22,355.00
CONGO	0	39	-	0	88	-
NIGERIA	0	5	-	0	8	-

TABEL 5. PERKEMBANGAN EKSPOR INDONESIA MENURUT KOMODITI DAN NEGARA TUJUAN

JENIS BARANG	BERAT BERSIH (KG)		PERUB	NILAI FOB (US \$)		PERUB
	JAN-AGT 2008	JAN-AGT 2009	%	JAN-AGT 2008	JAN-AGT 2009	%
	(1)	(2)	(3)	(4)	(5)	(6)
SIERRA LEONE	1,922	0	-100.00	1,596	0	-100.00
GABON	4,671	205	-95.61	13,074	2,879	-77.98
COTE D'IVOIRE	5,335	294	-94.49	9,483	613	-93.54
SENEGAL	3,121	3,938	26.18	3,861	2,052	-46.85
U.S. VIRGIN ISLANDS	0	2,042	-	0	6,541	-
SEYCHELLES	34,079	133,623	292.10	61,378	50,719	-17.37
CENTRAL AFRICAN REPUBLIC	0	120	-	0	400	-
DJIBOUTI	0	2,315	-	0	5,950	-
SOUTH AFRICA	69,292	29,098	-58.01	125,829	56,294	-55.26
MAURITIUS	24,357	13,202	-45.80	75,850	26,610	-64.92
VIRGIN ISLANDS (BRITISH)	2,914	3,508	20.38	6,680	7,590	13.62
AUSTRALIA	1,140,570	485,905	-57.40	1,015,429	574,718	-43.40
NEW ZEALAND	47,168	23,338	-50.52	107,594	67,434	-37.33
MICRONESIA, FEDERATED STATES	1,006	0	-100.00	5,138	0	-100.00
GUAM	3,563	7,051	97.90	14,641	16,614	13.48
PALAU	612	7	-98.86	1,709	157	-90.81
NEW CALEDONIA	35,162	34,425	-2.10	69,017	80,437	16.55
SAINT VINCENT AND THE GRENAD	6,400	411	-93.58	11,423	506	-95.57
VANUATU	4,362	7,811	79.07	6,164	9,367	51.96
WALLIS AND FUTUNA ISLANDS	1,725	5,854	239.36	3,072	4,839	57.52
AMERICAN SAMOA	0	11	-	0	194	-
COOK ISLANDS	1,381	4,833	249.96	9,612	12,198	26.90
FIJI	15,297	3,230	-78.88	64,985	19,535	-69.94
SAMOA	864	5,361	520.49	1,780	8,994	405.28
TONGA	2,842	0	-100.00	4,598	0	-100.00
EAST TIMOR	2,404	2,218	-7.74	1,878	8,436	349.20
UNITED STATES	1,657,656	1,027,404	-38.02	8,796,021	5,243,270	-40.39
CANADA	165,213	99,992	-39.48	451,913	319,328	-29.34
MEXICO	53,303	23,199	-56.48	159,587	101,376	-36.48
GUATEMALA	5,634	287	-94.91	7,431	1,243	-83.27
HONDURAS	2,129	7,052	231.24	1,585	9,981	529.72
NICARAGUA	1,253	0	-100.00	1,870	0	-100.00
PANAMA	481	2,189	355.09	1,494	3,744	150.60
CHILE	19,674	11,227	-42.93	52,338	35,491	-32.19
VENEZUELA	19,283	3,629	-81.18	28,403	8,802	-69.01
ARGENTINA	38,071	17,970	-52.80	82,499	27,791	-66.31
BRAZIL	79,987	55,950	-30.05	189,473	165,353	-12.73
COLOMBIA	23,634	4,716	-80.05	42,753	15,727	-63.21
URUGUAY	1,513	3,447	127.83	5,802	11,318	95.07
PERU	2,952	5,515	86.82	4,082	20,129	393.12
TRINIDAD AND TOBAGO	886	4,585	417.49	3,826	5,700	48.98
BAHAMAS	19,401	2,564	-86.78	29,526	10,034	-66.02
JAMAICA	26,246	15,988	-39.08	30,409	22,920	-24.63
PUERTO RICO	4,068	6,798	67.11	9,853	24,464	148.29
BELIZE	390	0	-100.00	1,592	0	-100.00
DOMINICAN REPUBLIC	34,749	34,870	0.35	110,504	70,153	-36.52
COSTA RICA	18,152	20,604	13.51	32,101	16,070	-49.94
HAITI	0	1,601	-	0	3,524	-
BARBADOS	5,258	46,706	788.28	9,186	38,132	315.11
ANTIGUA AND BARBUDA	2,051	5,336	160.17	5,119	11,512	124.89
ANGUILLA	0	138	-	0	284	-
ARUBA	5,001	34	-99.32	13,814	75	-99.46
BERMUDA	166	205	23.49	792	621	-21.59
CAYMAN ISLANDS	1,094	147	-86.56	462	171	-62.99
DOMINICA	950	0	-100.00	3,547	0	-100.00
FRENCH GUIANA	6,878	2,695	-60.82	28,263	3,496	-87.63
FRENCH POLYNESIA	62,183	26,389	-57.56	72,394	43,720	-39.61
GRENADA	223	0	-100.00	1,096	0	-100.00
MARTINIQUE	17,883	17,545	-1.89	56,554	35,446	-37.32
NETHERLANDS ANTILLES	1,983	5,043	154.31	21,450	13,128	-38.80
SAINT LUCIA	526	940	78.71	1,800	1,355	-24.72
TURKS AND CAICOS ISLANDS	7,726	891	-88.47	16,364	2,184	-86.65
GUADELOUPE	17,916	16,927	-5.52	58,046	24,085	-58.51
SAINT KITTS AND NEVIS	2,208	2,212	0.18	3,129	3,086	-1.37
UNITED KINGDOM	280,311	423,972	51.25	1,124,698	748,851	-33.42
NETHERLANDS	402,247	256,468	-36.24	1,107,317	491,853	-55.58
FRANCE	532,410	477,475	-10.32	1,171,243	1,063,625	-9.19
GERMANY, FED. REP. OF	507,854	326,680	-35.67	1,014,689	1,017,580	0.28
AUSTRIA	9,088	17,555	93.17	18,463	33,028	78.89
BELGIUM	185,911	203,095	9.24	487,405	369,350	-24.22
SWITZERLAND	7,502	14,289	90.47	41,493	60,752	46.42
LUXEMBOURG	0	1	-	0	10	-
DENMARK	35,041	28,541	-18.55	195,389	80,926	-58.58
NORWAY	9,483	4,294	-54.72	27,163	28,139	3.59

TABEL 5. PERKEMBANGAN EKSPOR INDONESIA MENURUT KOMODITI DAN NEGARA TUJUAN

JENIS BARANG	BERAT BERSIH (KG)		PERUB	NILAI FOB (US \$)		PERUB
	JAN-AGT 2008	JAN-AGT 2009	%	JAN-AGT 2008	JAN-AGT 2009	%
	(1)	(2)	(3)	(4)	(5)	(6)
SWEDEN	20,556	28,067	36.54	34,293	42,814	24.85
FINLAND	15,960	6,743	-57.75	58,169	21,442	-63.14
IRELAND	14,385	2,826	-80.35	20,580	2,221	-89.21
ITALY	423,783	312,281	-26.31	1,066,612	900,784	-15.55
SPAIN	420,151	245,802	-41.50	1,372,212	663,338	-51.66
PORTUGAL	28,054	23,277	-17.03	109,404	61,195	-44.07
GREECE	94,154	61,211	-34.99	288,106	175,812	-38.98
HUNGARY	29,929	52,034	73.86	65,104	165,925	154.86
POLAND	67,894	68,860	1.42	115,503	142,825	23.65
ROMANIA	10,130	2,496	-75.36	28,066	5,832	-79.22
BULGARIA	16,862	16,601	-1.55	32,561	21,897	-32.75
YUGOSLAVIA	2,286	1,410	-38.32	5,993	1,922	-67.93
ALBANIA	57	5,546	9,629.82	90	6,157	6,741.11
KAZAKHSTAN	149	0	-100.00	418	0	-100.00
UKRAINE	70,584	1,349	-98.09	100,029	3,371	-96.63
LITHUANIA	2,472	212	-91.42	2,198	622	-71.70
LATVIA	122	79,574	65,124.59	315	126,179	39,956.83
ESTONIA	10,235	1,848	-81.94	30,609	4,034	-86.82
CROATIA	27,992	16,043	-42.69	133,803	35,485	-73.48
BOSNIA AND HERZEGOVINA	887	0	-100.00	2,499	0	-100.00
MALTA	12,090	193	-98.40	29,033	1,887	-93.50
SLOVAKIA	5	193	3,760.00	10	775	7,650.00
SLOVENIA	6,534	10,999	68.33	2,141	12,341	476.41
CZECH REPUBLIC	1,233	12,922	948.01	1,710	7,471	336.90
SOUTH GEORGIA AND THE SOUTH REP. OF MACEDONIA	243	0	-100.00	208	0	-100.00
RUSSIA FEDERATION	1,084	0	-100.00	1,575	0	-100.00
	22,779	5,338	-76.57	45,421	13,192	-70.96
<b>-DARI ROTAN</b>	<b>96,445,325</b>	<b>75,817,190</b>	<b>-21.39</b>	<b>216,219,639</b>	<b>171,603,349</b>	<b>-20.63</b>
JAPAN	8,287,457	7,647,219	-7.73	23,908,156	23,792,974	-0.48
HONG KONG	76,133	53,029	-30.35	260,643	134,776	-48.29
KOREA, REPUBLIC OF	737,480	876,092	18.80	1,561,417	1,416,232	-9.30
TAIWAN	527,294	672,843	27.60	938,131	1,102,201	17.49
CHINA	410,360	242,595	-40.88	748,163	499,362	-33.25
MACAU	0	205	-	0	568	-
PAPUA NEW GUINEA	21,680	9,946	-54.12	156,354	20,484	-86.90
THAILAND	113,513	172,178	51.68	319,567	531,917	66.45
SINGAPORE	422,552	650,793	54.01	1,314,396	2,405,543	83.02
PHILIPPINES	96,139	66,288	-31.05	214,165	110,401	-48.45
MALAYSIA	1,976,370	2,516,950	27.35	3,687,541	2,704,771	-26.65
MYANMAR (FORM. BURMA)	0	32	-	0	60	-
CAMBODIA	4,894	0	-100.00	214,118	0	-100.00
BRUNEI DARUSSALAM	43,131	66,086	53.22	43,071	81,990	90.36
VIET NAM	232,360	125,018	-46.20	1,634,963	954,698	-41.61
MALDIVES	121,235	198,348	63.61	346,274	539,772	55.88
INDIA	137,726	176,164	27.91	352,087	486,007	38.04
PAKISTAN	2,548	3,536	38.78	3,224	8,609	167.03
BANGLADESH	0	1,445	-	0	6,877	-
SRI LANKA	34,811	2,787	-91.99	60,887	8,723	-85.67
IRAQ	0	3,000	-	0	8,256	-
IRAN (ISLAMIC REPUBLIC OF)	40,005	40,214	0.52	102,961	110,950	7.76
SAUDI ARABIA	310,228	195,022	-37.14	533,911	757,131	41.81
ISRAEL	105,090	80,557	-23.34	182,527	149,732	-17.97
KUWAIT	215,997	141,570	-34.46	482,590	255,651	-47.03
JORDAN	61,994	38,662	-37.64	127,512	128,870	1.06
LEBANON	254,565	387,741	52.32	711,586	1,015,825	42.76
YEMEN	15,570	1,550	-90.04	15,594	4,000	-74.35
OMAN	28,382	18,258	-35.67	80,649	72,230	-10.44
SYRIA ARAB REPUBLIC	50,402	73,729	46.28	121,512	159,215	31.03
TURKEY	600,829	476,050	-20.77	1,341,128	1,053,055	-21.48
UNITED ARAB EMIRATES	656,159	214,848	-67.26	1,900,237	689,039	-63.74
QATAR	68,386	54,899	-19.72	527,742	445,105	-15.66
BAHRAIN	47,579	10,308	-78.33	155,811	34,273	-78.00
CYPRUS	154,169	111,642	-27.58	606,394	487,018	-19.69
EGYPT	267,731	278,489	4.02	663,127	535,160	-19.30
LIBYAN ARAB JAMAHIRIYA	33,474	10,466	-68.73	41,754	11,240	-73.08
MOROCCO	207,539	191,893	-7.54	715,520	554,001	-22.57
TUNISIA	12,537	26,812	113.86	61,955	72,423	16.90
ALGERIA	2,500	30,368	1,114.72	6,856	74,441	985.78
SUDAN	16,858	72,850	332.14	115,171	177,685	54.28
NAMIBIA	19,604	28,612	45.95	35,090	87,764	150.11
TANZANIA, UNITED REPUBLIC OF	66,669	34,588	-48.12	75,432	42,114	-44.17
MADAGASCAR	9,998	10,842	8.44	17,026	18,105	6.34
KENYA	18,536	5,186	-72.02	33,506	15,871	-52.63

TABEL 5. PERKEMBANGAN EKSPOR INDONESIA MENURUT KOMODITI DAN NEGARA TUJUAN

JENIS BARANG	BERAT BERSIH (KG)		PERUB	NILAI FOB (US \$)		PERUB
	JAN-AGT 2008	JAN-AGT 2009	%	JAN-AGT 2008	JAN-AGT 2009	%
	(1)	(2)	(3)	(4)	(5)	(6)
REUNION	322,150	220,078	-31.68	559,585	478,428	-14.50
MOZAMBIQUE	2,099	63,165	2,909.29	7,680	156,030	1,931.64
EQUATORIAL GUINEA	0	4,496	-	0	4,389	-
GHANA	3,681	2,004	-45.56	9,770	10,872	11.28
ANGOLA	24,199	22,643	-6.43	29,855	28,464	-4.66
CONGO	46,314	45,552	-1.65	56,125	45,530	-18.88
CAMEROON	13,252	615	-95.36	34,704	6,884	-80.16
NIGERIA	5,361	12,176	127.12	81,960	24,868	-69.66
SIERRA LEONE	3,279	0	-100.00	2,722	0	-100.00
GABON	0	3,750	-	0	15,733	-
COTE D'IVOIRE	33,640	22,363	-33.52	43,392	29,512	-31.99
SENEGAL	32,191	2,193	-93.19	127,214	33,737	-73.48
MAURITANIA	0	17,449	-	0	9,735	-
BENIN	3,238	9,258	185.92	15,286	11,950	-21.82
U.S. VIRGIN ISLANDS	163	452	177.30	160	960	500.00
SEYCHELLES	68,167	26,137	-61.66	89,087	63,301	-28.94
UGANDA	0	2,808	-	0	14,910	-
DJIBOUTI	4,438	6,431	44.91	18,547	18,923	2.03
SAO TOME AND PRINCIPE	0	2,617	-	0	10,561	-
SOUTH AFRICA	960,963	682,906	-28.94	2,796,641	1,909,610	-31.72
ZIMBABWE	50	5,694	11,288.00	100	22,068	21,968.00
ZAMBIA	0	656	-	0	7,790	-
MAURITIUS	147,446	87,255	-40.82	295,026	160,276	-45.67
VIRGIN ISLANDS (BRITISH)	14,875	2,803	-81.16	64,549	10,823	-83.23
AUSTRALIA	3,052,001	2,265,277	-25.78	6,287,319	5,047,517	-19.72
NEW ZEALAND	303,731	84,371	-72.22	679,612	167,087	-75.41
GUAM	44,651	34,112	-23.60	91,192	59,304	-34.97
PALAU	3	11,433	381,000.00	15	23,500	156,566.67
NEW CALEDONIA	144,226	103,005	-28.58	259,488	193,498	-25.43
NORTHERN MARIANA ISLANDS	2,000	548	-72.60	5,232	1,670	-68.08
SAINT VINCENT AND THE GRENAD	7,369	5,042	-31.58	24,120	15,438	-36.00
VANUATU	15,492	23,414	51.14	23,045	57,888	151.20
WALLIS AND FUTUNA ISLANDS	8,504	2,756	-67.59	14,199	4,135	-70.88
COOK ISLANDS	0	2,936	-	0	14,386	-
FIJI	42,873	10,939	-74.49	204,350	57,193	-72.01
SAMOA	1,242	928	-25.28	2,316	240	-89.64
SOLOMON ISLANDS	2,982	3,114	4.43	12,986	15,865	22.17
TONGA	8,216	0	-100.00	17,985	0	-100.00
EAST TIMOR	53,636	135,954	153.48	102,935	163,550	58.89
UNITED STATES	7,979,767	5,263,176	-34.04	25,992,307	17,732,955	-31.78
CANADA	1,378,673	411,076	-70.18	2,273,689	1,440,921	-36.63
MEXICO	468,593	298,926	-36.21	1,343,802	783,376	-41.70
GUATEMALA	40,066	11,546	-71.18	119,134	49,817	-58.18
HONDURAS	6,743	0	-100.00	18,732	0	-100.00
NICARAGUA	3,691	0	-100.00	15,919	0	-100.00
PANAMA	138,342	68,327	-50.61	290,431	179,020	-38.36
SURINAME	54,747	22,642	-58.64	99,234	35,113	-64.62
CHILE	181,309	91,314	-49.64	482,971	336,821	-30.26
VENEZUELA	36,541	35,073	-4.02	90,454	74,666	-17.45
ARGENTINA	116,081	56,017	-51.74	294,374	166,947	-43.29
BRAZIL	274,632	93,851	-65.83	724,708	277,343	-61.73
COLOMBIA	56,540	69,902	23.63	174,946	151,518	-13.39
BOLIVIA	3,869	59	-98.48	8,228	491	-94.03
URUGUAY	36,738	31,374	-14.60	130,224	68,862	-47.12
PARAGUAY	7,939	2,508	-68.41	23,396	9,674	-58.65
ECUADOR	68,687	32,005	-53.40	295,085	140,914	-52.25
PERU	91,210	85,958	-5.76	261,695	294,579	12.57
GUYANA	2,882	2,160	-25.05	2,945	11,484	289.95
TRINIDAD AND TOBAGO	13,745	10,868	-20.93	36,429	29,314	-19.53
BAHAMAS	431	5,708	1,224.36	430	11,674	2,614.88
JAMAICA	36,053	6,997	-80.59	175,243	12,983	-92.59
PUERTO RICO	55,696	28,040	-49.66	145,767	85,697	-41.21
BELIZE	6,795	1,967	-71.05	35,210	19,639	-44.22
DOMINICAN REPUBLIC	332,569	38,719	-88.36	1,193,772	155,773	-86.95
EL SALVADOR	4,264	0	-100.00	18,145	0	-100.00
COSTA RICA	109,819	15,768	-85.64	418,250	46,904	-88.79
HAITI	0	22	-	0	70	-
BARBADOS	19,767	495	-97.50	83,430	352	-99.58
ANTIGUA AND BARBUDA	12,357	15,792	27.80	33,890	59,448	75.41
ANGUILLA	9,473	4,406	-53.49	720	20,361	2,727.92
ARUBA	19,614	25,010	27.51	145,808	51,393	-64.75
BERMUDA	100	3,425	3,325.00	532	16,752	3,048.87
CAPE VERDE	0	35,961	-	0	58,008	-
CAYMAN ISLANDS	19,651	709	-96.39	6,946	12,210	75.78

TABEL 5. PERKEMBANGAN EKSPOR INDONESIA MENURUT KOMODITI DAN NEGARA TUJUAN

JENIS BARANG	BERAT BERSIH (KG)		PERUB	NILAI FOB (US \$)		PERUB
	JAN-AGT 2008	JAN-AGT 2009	%	JAN-AGT 2008	JAN-AGT 2009	%
	(1)	(2)	(3)	(4)	(5)	(6)
DOMINICA	48,599	3,650	-92.49	145,731	6,544	-95.51
FRENCH GUIANA	24,449	33,716	37.90	59,856	71,606	19.63
FRENCH POLYNESIA	234,202	148,730	-36.49	445,126	260,393	-41.50
GRENADA	4,016	0	-100.00	14,343	0	-100.00
MARTINIQUE	88,648	62,795	-29.16	204,311	173,444	-15.11
NETHERLANDS ANTILLES	105,233	112,694	7.09	340,812	311,575	-8.58
SAINT LUCIA	4,723	1,750	-62.95	18,806	9,768	-48.06
TURKS AND CAICOS ISLANDS	13,200	499	-96.22	21,818	1,710	-92.16
GUADELOUPE	112,139	161,863	44.34	371,125	462,919	24.73
SAINT KITTS AND NEVIS	4,141	0	-100.00	6,591	0	-100.00
UNITED KINGDOM	26,369,404	19,581,710	-25.74	19,334,104	13,426,845	-30.55
NETHERLANDS	3,672,760	3,572,995	-2.72	10,915,863	10,574,505	-3.13
FRANCE	3,203,623	2,775,304	-13.37	8,387,469	6,751,333	-19.51
GERMANY, FED. REP. OF	8,869,493	9,346,446	5.38	25,747,265	26,636,657	3.45
AUSTRIA	36,030	72,372	100.87	104,609	158,599	51.61
BELGIUM	3,187,259	2,632,509	-17.41	11,161,442	8,853,384	-20.68
SWITZERLAND	36,831	87,304	137.04	168,867	210,508	24.66
MONACO	0	43	-	0	24	-
DENMARK	404,065	389,655	-3.57	1,896,097	1,410,045	-25.63
NORWAY	144,712	173,306	19.76	409,121	684,510	67.31
SWEDEN	358,675	228,534	-36.28	1,093,276	1,158,936	6.01
FINLAND	697,871	498,644	-28.55	2,032,478	1,633,940	-19.61
IRELAND	260,891	188,153	-27.88	592,058	358,934	-39.38
ITALY	3,992,236	2,887,609	-27.67	10,934,761	7,734,166	-29.27
SPAIN	3,125,864	2,009,392	-35.72	9,179,207	5,887,149	-35.86
PORTUGAL	436,002	272,286	-37.55	1,200,960	750,804	-37.48
ICELAND	14,484	4,597	-68.26	40,693	9,615	-76.37
GREECE	1,748,821	991,376	-43.31	4,781,864	2,342,983	-51.00
DEMOCRATIC REPUBLIC OF THE C	0	3,920	-	0	10,004	-
HUNGARY	202,918	55,174	-72.81	612,164	227,119	-62.90
POLAND	1,367,847	939,784	-31.29	3,410,666	2,560,884	-24.92
ROMANIA	544,364	272,243	-49.99	1,404,737	726,719	-48.27
BULGARIA	192,804	121,005	-37.24	409,748	237,476	-42.04
YUGOSLAVIA	18,172	9,584	-47.26	50,824	34,367	-32.38
ALBANIA	0	554	-	0	240	-
ARMENIA	2,974	2,320	-21.99	8,880	10,984	23.69
KAZAKHSTAN	23,245	15,466	-33.47	68,416	59,615	-12.86
KYRGYZSTAN	0	63,097	-	0	29,194	-
UKRAINE	774,243	165,256	-78.66	2,283,487	515,922	-77.41
UZBEKISTAN	2,665	0	-100.00	4,086	0	-100.00
LITHUANIA	105,814	30,065	-71.59	267,596	98,599	-63.15
LATVIA	276,148	96,568	-65.03	843,766	385,445	-54.32
ESTONIA	91,793	66,841	-27.18	446,434	226,929	-49.17
GEORGIA	21,880	0	-100.00	42,414	0	-100.00
CROATIA	131,934	110,399	-16.32	324,183	342,135	5.54
BOSNIA AND HERZEGOVINA	232	0	-100.00	940	0	-100.00
MALTA	10,995	2,415	-78.04	40,674	16,824	-58.64
SLOVAKIA	594,792	14,010	-97.64	118,560	2,483	-97.91
SLOVENIA	299,830	118,773	-60.39	731,649	325,013	-55.58
CZECH REPUBLIC	73,603	63,894	-13.19	169,605	172,839	1.91
REP. OF MACEDONIA	3,813	0	-100.00	11,935	0	-100.00
RUSSIA FEDERATION	1,036,588	711,049	-31.40	4,047,431	2,742,839	-32.23
<b>-DARI BAHAN LAINNYA</b>	<b>471,181,689</b>	<b>375,684,944</b>	<b>-20.27</b>	<b>1,118,786,055</b>	<b>923,093,147</b>	<b>-17.49</b>
JAPAN	60,971,142	55,419,572	-9.11	109,269,690	105,579,029	-3.38
HONG KONG	511,776	385,942	-24.59	1,712,204	1,372,992	-19.81
KOREA, DEMOCRATIC PEOPLE'S R	13,357	0	-100.00	11,656	0	-100.00
KOREA, REPUBLIC OF	9,126,230	7,003,372	-23.26	18,889,965	15,441,465	-18.26
TAIWAN	6,599,773	5,187,693	-21.40	15,488,228	12,649,621	-18.33
CHINA	3,167,775	2,208,420	-30.28	4,741,393	3,539,436	-25.35
MONGOLIA	9,148	0	-100.00	15,739	0	-100.00
MACAU	30,982	99,575	221.40	115,261	367,176	218.56
PAPUA NEW GUINEA	15,727	11,427	-27.34	27,460	16,009	-41.70
THAILAND	474,948	455,897	-4.01	1,228,338	1,186,838	-3.38
SINGAPORE	4,564,663	3,570,870	-21.77	10,286,748	8,581,916	-16.57
PHILIPPINES	1,377,389	1,069,878	-22.33	1,553,372	1,041,616	-32.94
MALAYSIA	18,630,361	15,967,471	-14.29	21,199,868	19,727,471	-6.95
MYANMAR (FORM. BURMA)	725	0	-100.00	17,573	0	-100.00
CAMBODIA	11,895	23,001	93.37	43,713	26,016	-40.48
BRUNEI DARUSSALAM	263,648	199,822	-24.21	387,516	280,417	-27.64
LAO PEOPLE'S DEMOCRATIC REPL	0	182	-	0	4,389	-
VIET NAM	269,164	101,371	-62.34	950,008	243,545	-74.36
MALDIVES	1,125,683	921,888	-18.10	2,636,359	1,802,560	-31.63
INDIA	1,544,023	1,691,532	9.55	2,308,642	2,331,343	0.98

TABEL 5. PERKEMBANGAN EKSPOR INDONESIA MENURUT KOMODITI DAN NEGARA TUJUAN

JENIS BARANG	BERAT BERSIH (KG)		PERUB	NILAI FOB (US \$)		PERUB
	JAN-AGT 2008	JAN-AGT 2009	%	JAN-AGT 2008	JAN-AGT 2009	%
	(1)	(2)	(3)	(4)	(5)	(6)
PAKISTAN	144,094	6,579	-95.43	116,187	17,463	-84.97
BANGLADESH	5,245	49,926	851.88	17,845	129,601	626.26
SRI LANKA	494,458	351,868	-28.84	442,158	351,846	-20.43
AFGHANISTAN	20,276	0	-100.00	18,215	0	-100.00
IRAN (ISLAMIC REPUBLIC OF)	364,858	223,829	-38.65	961,055	569,247	-40.77
SAUDI ARABIA	2,150,333	1,763,105	-18.01	2,497,507	2,242,134	-10.23
ISRAEL	1,241,702	1,004,655	-19.09	2,542,937	2,086,087	-17.97
KUWAIT	1,528,991	993,905	-35.00	2,083,892	1,411,327	-32.27
JORDAN	321,857	205,362	-36.19	592,771	384,343	-35.16
LEBANON	798,504	642,480	-19.54	1,434,494	1,539,791	7.34
YEMEN	510,855	247,950	-51.46	608,194	413,602	-32.00
OMAN	370,585	204,261	-44.88	400,269	265,997	-33.55
SYRIA ARAB REPUBLIC	130,153	119,529	-8.16	423,162	259,777	-38.61
TURKEY	1,627,794	1,100,135	-32.42	5,778,653	4,491,324	-22.28
UNITED ARAB EMIRATES	37,164,393	20,784,775	-44.07	28,031,560	16,423,375	-41.41
QATAR	376,286	110,670	-70.59	757,331	230,995	-69.50
BAHRAIN	531,926	291,721	-45.16	839,771	729,787	-13.10
CYPRUS	386,711	197,981	-48.80	1,583,320	1,002,264	-36.70
EGYPT	781,232	587,419	-24.81	1,441,691	940,252	-34.78
LIBYAN ARAB JAMAHIRIYA	209,246	744,881	255.98	215,441	789,102	266.27
MOROCCO	641,095	624,874	-2.53	974,324	841,637	-13.62
TUNISIA	46,617	81,670	75.19	273,109	470,861	72.41
ALGERIA	150,463	115,640	-23.14	171,809	216,048	25.75
SUDAN	363,181	197,482	-45.62	432,566	220,307	-49.07
NAMIBIA	153,367	306,056	99.56	136,652	281,494	105.99
ETHIOPIA	71,267	81,803	14.78	79,874	103,608	29.71
TANZANIA, UNITED REPUBLIC OF	584,941	719,005	22.92	599,862	683,584	13.96
MADAGASCAR	26,680	67,025	151.22	51,679	43,122	-16.56
KENYA	393,187	277,045	-29.54	403,997	368,890	-8.69
REUNION	3,672,013	1,024,529	-72.10	4,526,120	4,025,852	-11.05
MOZAMBIQUE	63,010	84,801	34.58	131,340	230,033	75.14
BOTSWANA	23,654	0	-100.00	24,933	0	-100.00
EQUATORIAL GUINEA	33,165	6,739	-79.68	33,618	6,580	-80.43
TOGO	34,091	25,106	-26.36	128,927	16,169	-87.46
GHANA	184,953	51,838	-71.97	256,624	94,670	-63.11
GUINEA	0	20,546	-	0	39,778	-
ANGOLA	335,826	840,742	150.35	284,678	1,140,739	300.71
CONGO	165,332	73,268	-55.68	239,046	327,071	36.82
CAMEROON	222,831	23,661	-89.38	198,017	12,156	-93.86
NIGERIA	112,637	74,993	-33.42	231,489	158,239	-31.64
SIERRA LEONE	8,000	13,459	68.24	7,549	20,930	177.26
GABON	49,521	27,923	-43.61	73,517	68,221	-7.20
COTE D'IVOIRE	119,392	33,171	-72.22	127,657	43,053	-66.27
SENEGAL	62,498	16,258	-73.99	159,451	38,054	-76.13
MAURITANIA	0	22,171	-	0	16,555	-
MALI	31,441	0	-100.00	88,036	0	-100.00
BENIN	388,145	353,456	-8.94	467,345	575,099	23.06
U.S. VIRGIN ISLANDS	97,386	76,866	-21.07	187,797	165,185	-12.04
SEYCHELLES	159,259	189,271	18.84	493,075	538,817	9.28
UGANDA	9,147	0	-100.00	13,910	0	-100.00
NIGER	6,179	3,655	-40.85	10,667	5,120	-52.00
DJIBOUTI	794,917	652,358	-17.93	485,633	386,833	-20.34
SAO TOME AND PRINCIPE	3,805	563	-85.20	4,089	200	-95.11
SWAZILAND	5,270	0	-100.00	8,143	0	-100.00
SOUTH AFRICA	3,438,931	2,313,782	-32.72	6,161,757	4,490,927	-27.12
ZAMBIA	53,337	10,525	-80.27	62,515	10,010	-83.99
MAURITIUS	637,411	509,126	-20.13	2,129,718	1,014,034	-52.39
RWANDA	68,059	78,765	15.73	75,270	93,064	23.64
VIRGIN ISLANDS (BRITISH)	23,059	43,273	87.66	63,619	129,059	102.86
AUSTRALIA	18,380,840	14,809,827	-19.43	34,558,900	27,177,045	-21.36
NEW ZEALAND	1,700,087	1,306,353	-23.16	3,978,003	3,320,031	-16.54
MICRONESIA, FEDERATED STATES	377	681	80.64	1,925	665	-65.45
GUAM	38,657	15,032	-61.11	90,830	44,454	-51.06
PALAU	246	275	11.79	1,124	566	-49.64
NEW CALEDONIA	675,364	399,207	-40.89	1,227,770	649,012	-47.14
SAINT VINCENT AND THE GRENAD	58,345	59,287	1.61	154,608	109,448	-29.21
VANUATU	26,245	53,428	103.57	59,809	66,958	11.95
WALLIS AND FUTUNA ISLANDS	14,086	26,943	91.28	23,986	39,466	64.54
AMERICAN SAMOA	0	2,288	-	0	15,205	-
COOK ISLANDS	1,799	11,757	553.53	28,799	13,583	-52.84
FIJI	160,008	144,502	-9.69	695,578	950,553	36.66
SAMOA	2,505	902	-63.99	4,777	1,551	-67.53
SOLOMON ISLANDS	6,824	0	-100.00	19,048	0	-100.00
TONGA	13,339	0	-100.00	11,809	0	-100.00

TABEL 5. PERKEMBANGAN EKSPOR INDONESIA MENURUT KOMODITI DAN NEGARA TUJUAN

JENIS BARANG	BERAT BERSIH (KG)		PERUB	NILAI FOB (US \$)		PERUB
	JAN-AGT 2008	JAN-AGT 2009	%	JAN-AGT 2008	JAN-AGT 2009	%
	(1)	(2)	(3)	(4)	(5)	(6)
EAST TIMOR	134,158	182,511	36.04	83,507	134,950	61.60
UNITED STATES	109,274,843	87,537,271	-19.89	344,416,589	280,780,334	-18.48
CANADA	7,808,317	3,955,135	-49.35	20,813,231	12,203,170	-41.37
MEXICO	866,284	440,508	-49.15	2,502,110	1,155,350	-53.82
GUATEMALA	318,146	80,002	-74.85	657,750	174,620	-73.45
HONDURAS	40,276	26,595	-33.97	43,866	36,801	-16.11
NICARAGUA	12,230	369	-96.98	29,052	752	-97.41
PANAMA	712,709	235,844	-66.91	1,106,353	454,220	-58.94
CUBA	5,912	0	-100.00	14,039	0	-100.00
SURINAME	120,855	104,241	-13.75	221,918	178,460	-19.58
CHILE	232,380	98,834	-57.47	516,851	257,577	-50.16
VENEZUELA	126,550	80,196	-36.63	274,395	176,646	-35.62
ARGENTINA	766,432	341,080	-55.50	1,588,195	791,740	-50.15
BRAZIL	281,251	207,739	-26.14	609,224	459,632	-24.55
COLOMBIA	159,185	119,096	-25.18	284,239	246,389	-13.32
BOLIVIA	0	1,342	-	0	10,889	-
URUGUAY	76,177	74,408	-2.32	186,615	187,699	0.58
PARAGUAY	0	9,261	-	0	14,121	-
ECUADOR	24,650	15,421	-37.44	164,885	29,569	-82.07
PERU	50,325	62,064	23.33	149,055	178,895	20.02
GUYANA	2,852	0	-100.00	3,823	0	-100.00
TRINIDAD AND TOBAGO	104,462	75,955	-27.29	204,805	150,051	-26.73
BAHAMAS	48,751	26,494	-45.65	79,797	38,952	-51.19
JAMAICA	178,718	126,032	-29.48	465,921	575,582	23.54
PUERTO RICO	741,213	499,024	-32.67	1,609,214	1,182,092	-26.54
BELIZE	341	5,003	1,367.16	955	10,966	1,048.27
DOMINICAN REPUBLIC	812,455	263,184	-67.61	1,964,250	733,763	-62.64
EL SALVADOR	17,080	0	-100.00	43,019	0	-100.00
COSTA RICA	149,964	70,939	-52.70	352,025	129,669	-63.16
HAITI	9,200	16,099	74.99	24,578	36,122	46.97
BARBADOS	84,685	49,312	-41.77	190,105	53,036	-72.10
ANTIGUA AND BARBUDA	5,538	62,207	1,023.28	35,021	77,595	121.57
ANGUILLA	44,635	22,470	-49.66	80,951	39,251	-51.51
ARUBA	127,125	98,303	-22.67	258,391	179,938	-30.36
BERMUDA	19,745	27,878	41.19	66,881	77,468	15.83
CAPE VERDE	0	1,659	-	0	3,060	-
CAYMAN ISLANDS	22,534	28,168	25.00	74,876	79,572	6.27
DOMINICA	18,289	28,483	55.74	38,543	61,266	58.95
FRENCH GUIANA	136,649	95,441	-30.16	280,329	174,667	-37.69
FRENCH POLYNESIA	627,254	476,041	-24.11	1,258,434	624,050	-50.41
GRENADA	13,979	12,673	-9.34	36,304	50,520	39.16
MARTINIQUE	486,933	246,228	-49.43	931,390	430,762	-53.75
NETHERLANDS ANTILLES	483,770	354,494	-26.72	1,294,393	1,261,691	-2.53
NORFOLK ISLANDS	22,091	0	-100.00	48,297	0	-100.00
SAINT LUCIA	7,291	8,270	13.43	33,047	31,947	-3.33
TURKS AND CAICOS ISLANDS	48,455	17,781	-63.30	91,592	28,893	-68.45
GUADELOUPE	396,276	245,037	-38.17	937,922	471,683	-49.71
SAINT KITTS AND NEVIS	7,670	30	-99.61	35,333	403	-98.86
UNITED KINGDOM	18,741,447	18,261,496	-2.56	56,565,132	48,573,874	-14.13
NETHERLANDS	28,079,229	23,623,167	-15.87	82,032,943	65,059,795	-20.69
FRANCE	24,330,867	17,124,116	-29.62	64,123,895	50,369,062	-21.45
GERMANY, FED. REP. OF	12,967,279	27,569,878	112.61	39,260,309	71,255,292	81.49
AUSTRIA	213,260	329,205	54.37	806,445	965,493	19.72
BELGIUM	17,387,403	12,096,689	-30.43	53,931,501	40,067,826	-25.71
SWITZERLAND	418,599	521,782	24.65	2,054,200	1,760,524	-14.30
LUXEMBOURG	4,155	0	-100.00	8,843	0	-100.00
GIBRALTAR	3,799	0	-100.00	15,593	0	-100.00
DENMARK	4,355,383	2,457,072	-43.59	17,261,672	9,501,383	-44.96
NORWAY	1,596,877	1,302,021	-18.46	4,419,332	3,611,463	-18.28
SWEDEN	2,607,607	1,654,671	-36.54	8,107,551	5,169,185	-36.24
FINLAND	1,295,398	483,156	-62.70	4,939,127	1,989,161	-59.73
IRELAND	2,529,460	1,206,006	-52.32	6,455,781	3,142,365	-51.32
ITALY	11,522,839	7,834,371	-32.01	30,441,845	23,710,573	-22.11
SPAIN	15,241,611	8,092,850	-46.90	35,535,811	19,099,257	-46.25
PORTUGAL	3,052,604	1,220,639	-60.01	4,521,521	2,429,921	-46.26
ICELAND	88,590	11,553	-86.96	227,729	37,089	-83.71
GREECE	2,837,291	1,815,687	-36.01	7,216,735	4,546,566	-37.00
ANDORRA	3,378	0	-100.00	1,552	0	-100.00
DEMOCRATIC REPUBLIC OF THE C	75,557	101,226	33.97	66,031	130,367	97.43
HUNGARY	241,595	106,739	-55.82	437,188	230,506	-47.28
POLAND	1,028,611	786,554	-23.53	2,397,789	1,917,483	-20.03
ROMANIA	335,317	229,673	-31.51	465,920	436,907	-6.23
BULGARIA	261,254	183,001	-29.95	530,242	319,134	-39.81
YUGOSLAVIA	59,038	29,277	-50.41	116,978	60,449	-48.32

TABEL 5. PERKEMBANGAN EKSPOR INDONESIA MENURUT KOMODITI DAN NEGARA TUJUAN

JENIS BARANG	BERAT BERSIH (KG)		PERUB	NILAI FOB (US \$)		PERUB
	JAN-AGT 2008	JAN-AGT 2009	%	JAN-AGT 2008	JAN-AGT 2009	%
	(1)	(2)	(3)	(4)	(5)	(6)
ALBANIA	23,569	13,504	-42.70	84,585	11,805	-86.04
ARMENIA	262,189	18,830	-92.82	349,405	23,543	-93.26
AZERBAIJAN	11,385	0	-100.00	47,517	0	-100.00
KAZAKHSTAN	404	8,741	2,063.61	2,349	25,974	1,005.75
UKRAINE	323,720	277,732	-14.21	804,866	837,447	4.05
LITHUANIA	134,504	51,906	-61.41	476,003	276,533	-41.91
LATVIA	600,473	509,517	-15.15	1,166,511	1,068,549	-8.40
ESTONIA	252,962	79,235	-68.68	1,268,269	250,728	-80.23
GEORGIA	54,843	30,328	-44.70	127,382	84,523	-33.65
CROATIA	584,396	177,782	-69.58	984,990	503,909	-48.84
BOSNIA AND HERZEGOVINA	2,164	0	-100.00	6,754	0	-100.00
MALTA	127,870	130,014	1.68	338,848	341,127	0.67
SLOVAKIA	113,344	92,007	-18.82	165,921	280,855	69.27
SLOVENIA	357,032	208,037	-41.73	972,403	624,721	-35.75
CZECH REPUBLIC	486,812	366,111	-24.79	1,540,045	998,649	-35.15
SOUTH GEORGIA AND THE SOUTH RUSSIA FEDERATION	488	0	-100.00	417	0	-100.00
	757,754	430,378	-43.20	2,080,491	1,671,607	-19.65
<b>-AN ORGANIK</b>	<b>3,788,215,788</b>	<b>939,099,880</b>	<b>-75.21</b>	<b>536,727,935</b>	<b>227,723,361</b>	<b>-57.57</b>
JAPAN	193,161,813	97,715,771	-49.41	64,237,004	27,789,262	-56.74
HONG KONG	324,331	214,382	-33.90	160,145	40,057	-74.99
KOREA, REPUBLIC OF	317,652,109	234,139,306	-26.29	103,787,574	45,717,808	-55.95
TAIWAN	317,611,455	139,718,098	-56.01	113,041,103	34,251,462	-69.70
CHINA	2,491,011,673	56,316,248	-97.74	82,400,594	13,962,609	-83.06
PAPUA NEW GUINEA	74,999	122,000	62.67	14,723	19,044	29.35
THAILAND	108,735,503	57,540,363	-47.08	36,292,576	15,137,341	-58.29
SINGAPORE	25,145,978	22,859,993	-9.09	8,799,938	7,711,816	-12.37
PHILIPPINES	57,695,008	83,450,776	44.64	18,532,149	17,734,517	-4.30
MALAYSIA	54,994,611	34,728,851	-36.85	23,121,889	9,670,337	-58.18
MYANMAR (FORM. BURMA)	278,000	430,500	54.86	91,051	126,657	39.11
BRUNEI DARUSSALAM	6,919,200	9,742,000	40.80	1,495,281	2,537,375	69.69
VIET NAM	46,320,302	26,725,620	-42.30	20,917,124	7,812,142	-62.65
MALDIVES	301	2,623	771.43	105	1,230	1,071.43
INDIA	54,306,442	51,264,283	-5.60	20,077,973	11,859,473	-40.93
PAKISTAN	2,980,773	1,394,374	-53.22	1,151,039	654,869	-43.11
BANGLADESH	8,619,005	13,921,591	61.52	1,594,808	2,862,338	79.48
SRI LANKA	5,961,399	4,560,695	-23.50	1,436,602	1,018,753	-29.09
IRAN (ISLAMIC REPUBLIC OF)	100,000	0	-100.00	114,000	0	-100.00
SAUDI ARABIA	480,040	43,120	-91.02	666,618	21,604	-96.76
LEBANON	0	18,500	-	0	39,225	-
OMAN	0	202,045	-	0	17,105	-
SYRIA ARAB REPUBLIC	0	4,321	-	0	10,736	-
TURKEY	774,106	9,317	-98.80	212,276	22,412	-89.44
UNITED ARAB EMIRATES	1,186,222	91,811	-92.26	1,899,382	362,497	-80.92
QATAR	21,900	66	-99.70	8,450	330	-96.09
BAHRAIN	1,042,200	628,800	-39.67	1,270,108	636,680	-49.87
EGYPT	2,044,500	23,000	-98.88	311,890	13,765	-95.59
SUDAN	107,250	64,350	-40.00	24,668	14,243	-42.26
TANZANIA, UNITED REPUBLIC OF	6,525,000	3,576,000	-45.20	783,327	308,014	-60.68
MADAGASCAR	342,500	358,399	4.64	66,215	86,499	30.63
KENYA	3,760,000	4,773,999	26.97	457,590	377,305	-17.55
CONGO	0	1,542	-	0	4,935	-
CAMEROON	0	144,000	-	0	83,605	-
NIGERIA	415,341	955,992	130.17	491,532	658,298	33.93
SOUTH AFRICA	508,100	231,636	-54.41	296,381	326,550	10.18
ZAMBIA	0	18,000	-	0	4,938	-
MAURITIUS	1,323,576	2,863,854	116.37	181,082	316,187	74.61
AUSTRALIA	48,656,750	37,980,384	-21.94	19,447,925	10,866,521	-44.13
NEW ZEALAND	1,354,211	1,283,703	-5.21	1,577,485	700,428	-55.60
NEW CALEDONIA	410	150	-63.41	1,950	433	-77.79
FIJI	2,025,000	50,000	-97.53	394,875	7,850	-98.01
EAST TIMOR	11,447	41,527	262.78	6,720	29,186	334.32
UNITED STATES	20,790,321	13,224,866	-36.39	6,539,967	4,237,735	-35.20
CANADA	201,248	34,958	-82.63	162,505	14,559	-91.04
MEXICO	20,000	11,505,250	57,426.25	38,000	2,177,805	5,631.07
PANAMA	0	1,237,000	-	0	424,291	-
CHILE	0	5,010,962	-	0	1,312,872	-
ARGENTINA	0	27,879	-	0	32,043	-
BRAZIL	20,000	0	-100.00	38,000	0	-100.00
PERU	0	16,924,060	-	0	4,434,256	-
TRINIDAD AND TOBAGO	0	42,720	-	0	9,826	-
UNITED KINGDOM	694,230	1,059,825	52.66	582,496	297,086	-49.00
NETHERLANDS	172,201	23,284	-86.48	160,645	12,525	-92.20
FRANCE	453,041	22,000	-95.14	442,017	8,360	-98.11

TABEL 5. PERKEMBANGAN EKSPOR INDONESIA MENURUT KOMODITI DAN NEGARA TUJUAN

JENIS BARANG	BERAT BERSIH (KG)		PERUB	NILAI FOB (US \$)		PERUB
	JAN-AGT 2008	JAN-AGT 2009	%	JAN-AGT 2008	JAN-AGT 2009	%
	(1)	(2)	(3)	(4)	(5)	(6)
GERMANY, FED. REP. OF	341,375	64,972	-80.97	327,115	131,438	-59.82
AUSTRIA	21	0	-100.00	300	0	-100.00
BELGIUM	371,123	233,948	-36.96	364,662	100,292	-72.50
SWITZERLAND	1	0	-100.00	19	0	-100.00
DENMARK	100,000	100,000	0.00	95,300	43,000	-54.88
NORWAY	0	140,000	-	0	62,500	-
SWEDEN	40,000	20,402	-49.00	43,000	10,149	-76.40
FINLAND	217,812	5	-100.00	244,331	1,500	-99.39
IRELAND	40,000	0	-100.00	42,400	0	-100.00
ITALY	940,000	636,299	-32.31	798,366	280,262	-64.90
SPAIN	508,000	494,000	-2.76	563,565	235,528	-58.21
POLAND	439,000	44,000	-89.98	439,225	20,020	-95.44
BULGARIA	20,000	0	-100.00	9,600	0	-100.00
KAZAKHSTAN	15,960	15,960	0.00	16,000	34,600	116.25
LITHUANIA	40,000	0	-100.00	34,230	0	-100.00
LATVIA	0	5,500	-	0	11,970	-
GEORGIA	200,000	0	-100.00	228,000	0	-100.00
SLOVAKIA	120,000	20,000	-83.33	194,040	14,308	-92.63
<b>-ORGANIK</b>	<b>1,622,335,017</b>	<b>1,204,242,141</b>	<b>-25.77</b>	<b>1,336,097,112</b>	<b>861,492,659</b>	<b>-35.52</b>
JAPAN	227,771,967	76,518,892	-66.41	116,427,110	69,730,265	-40.11
HONG KONG	7,226,397	5,747,368	-20.47	12,702,115	7,361,257	-42.05
KOREA, DEMOCRATIC PEOPLE'S R	408,520	119,676	-70.70	544,866	197,303	-63.79
KOREA, REPUBLIC OF	122,474,222	27,780,132	-77.32	88,735,482	33,009,312	-62.80
TAIWAN	205,888,921	44,353,966	-78.46	46,780,673	22,439,730	-52.03
CHINA	236,572,998	394,420,386	66.72	225,057,348	225,170,196	0.05
MACAU	31,640	241,184	662.28	3,020	287,640	9,424.50
PAPUA NEW GUINEA	15,138	17,160	13.36	29,455	29,594	0.47
THAILAND	166,009,959	125,966,724	-24.12	127,678,878	71,500,123	-44.00
SINGAPORE	52,433,136	4,932,525	-90.59	57,846,093	9,372,198	-83.80
PHILIPPINES	40,961,732	36,623,890	-10.59	26,949,330	21,932,942	-18.61
MALAYSIA	233,639,730	195,182,882	-16.46	171,431,900	98,212,852	-42.71
MYANMAR (FORM. BURMA)	595,862	759,848	27.52	663,327	462,539	-30.27
CAMBODIA	1,545,106	480,876	-68.88	2,035,243	790,190	-61.17
BRUNEI DARUSSALAM	60,897	25,888	-57.49	127,103	82,585	-35.03
NEPAL	112,517	0	-100.00	106,610	0	-100.00
VIET NAM	51,995,859	51,937,430	-0.11	57,581,466	34,335,719	-40.37
MALDIVES	4,967	3,676	-25.99	5,378	7,880	46.52
INDIA	37,105,904	43,892,069	18.29	42,442,885	36,324,259	-14.42
PAKISTAN	4,211,726	6,422,316	52.49	7,472,873	9,391,145	25.67
BANGLADESH	4,614,564	2,490,780	-46.02	5,432,698	2,134,811	-60.70
SRI LANKA	3,267,724	1,835,475	-43.83	4,267,570	3,060,778	-28.28
AFGHANISTAN	0	22,118	-	0	68,944	-
IRAN (ISLAMIC REPUBLIC OF)	3,309,040	4,049,228	22.37	5,077,996	4,226,447	-16.77
SAUDI ARABIA	5,070,722	5,261,295	3.76	6,327,744	4,782,884	-24.41
ISRAEL	776,248	1,232,878	58.83	1,378,047	1,589,667	15.36
KUWAIT	24,148	38,019	57.44	119,675	118,201	-1.23
JORDAN	533,958	892,342	67.12	771,235	827,275	7.27
LEBANON	105,000	87,500	-16.67	198,156	111,310	-43.83
YEMEN	3,854	22,571	485.65	2,865	17,498	510.75
OMAN	19,660	0	-100.00	51,698	0	-100.00
SYRIA ARAB REPUBLIC	591,822	1,073,028	81.31	547,189	1,077,150	96.85
TURKEY	8,953,557	4,632,885	-48.26	13,377,556	5,319,214	-60.24
UNITED ARAB EMIRATES	6,961,987	1,146,897	-83.53	10,230,869	1,458,424	-85.74
QATAR	13,856	6,201	-55.25	45,665	16,300	-64.31
CYPRUS	34,999	0	-100.00	53,816	0	-100.00
EGYPT	3,782,803	4,000,573	5.76	3,998,789	3,012,181	-24.67
LIBYAN ARAB JAMAHIRIYA	3,534	45,018	1,173.85	18,655	55,150	195.63
MOROCCO	43,200	214,180	395.79	22,832	130,331	470.83
TUNISIA	84,600	0	-100.00	113,132	0	-100.00
ALGERIA	805,650	333,500	-58.60	736,421	160,880	-78.15
SUDAN	364,754	1,219,608	234.36	996,411	746,837	-25.05
ETHIOPIA	0	221,600	-	0	117,756	-
TANZANIA, UNITED REPUBLIC OF	723,500	491,200	-32.11	910,794	224,956	-75.30
MADAGASCAR	102,923	209,038	103.10	166,424	361,800	117.40
KENYA	377,536	300,825	-20.32	644,356	422,115	-34.49
REUNION	0	18,000	-	0	11,700	-
MOZAMBIQUE	100,000	84,000	-16.00	160,400	47,800	-70.20
TOGO	21,600	5,114	-76.32	11,872	4,579	-61.43
GHANA	568,965	531,105	-6.65	501,185	416,585	-16.88
LIBERIA	23,392	0	-100.00	34,929	0	-100.00
ANGOLA	3,240,000	21,600	-99.33	1,976,400	8,424	-99.57
CAMEROON	121,600	366,933	201.75	174,024	209,799	20.56
NIGERIA	14,958,470	8,871,534	-40.69	18,003,890	8,151,354	-54.72

TABEL 5. PERKEMBANGAN EKSPOR INDONESIA MENURUT KOMODITI DAN NEGARA TUJUAN

JENIS BARANG	BERAT BERSIH (KG)		PERUB	NILAI FOB (US \$)		PERUB
	JAN-AGT 2008	JAN-AGT 2009	%	JAN-AGT 2008	JAN-AGT 2009	%
	(1)	(2)	(3)	(4)	(5)	(6)
SIERRA LEONE	124,738	72,576	-41.82	168,646	111,768	-33.73
COTE D'IVOIRE	1,161,051	263,230	-77.33	1,389,848	2,326,446	67.39
SENEGAL	0	21,600	-	0	9,972	-
BENIN	100,250	37,085	-63.01	82,275	109,603	33.22
UGANDA	0	100	-	0	9,487	-
DJIBOUTI	20,000	542,700	2,613.50	28,000	438,344	1,465.51
SWAZILAND	426	0	-100.00	45,365	0	-100.00
SOUTH AFRICA	4,260,482	5,920,465	38.96	5,623,149	4,634,819	-17.58
MALAWI	606,000	285,500	-52.89	983,090	156,780	-84.05
MAURITIUS	83,035	803,197	867.30	107,920	342,612	217.47
AUSTRALIA	14,897,854	9,665,694	-35.12	23,494,832	11,153,494	-52.53
NEW ZEALAND	2,462,262	1,313,418	-46.66	3,283,076	1,733,039	-47.21
GUAM	15,618	15,618	0.00	22,197	24,209	9.06
NEW CALEDONIA	32	11	-65.63	144	207	43.75
AMERICAN SAMOA	0	21,718	-	0	40,521	-
FIJI	0	760	-	0	980	-
SAMOA	0	40,101	-	0	17,031	-
SOLOMON ISLANDS	7,098	0	-100.00	16,432	0	-100.00
TONGA	34	0	-100.00	27	0	-100.00
EAST TIMOR	0	43,127	-	0	16,866	-
UNITED STATES	29,890,813	29,507,242	-1.28	53,931,665	33,869,030	-37.20
CANADA	3,568,175	4,521,394	26.71	5,515,445	4,517,720	-18.09
MEXICO	679,000	1,600,299	135.68	1,332,585	1,981,360	48.69
GUATEMALA	196,100	142,279	-27.45	118,889	63,888	-46.26
PANAMA	22,000	6,000	-72.73	46,570	76,345	63.94
SURINAME	0	163	-	0	675	-
CHILE	635,449	289,999	-54.36	483,592	304,950	-36.94
VENEZUELA	96,800	237,600	145.45	178,520	116,995	-34.46
ARGENTINA	1,344,260	1,455,944	8.31	1,811,684	1,363,769	-24.72
BRAZIL	3,403,214	4,223,526	24.10	4,757,109	5,642,886	18.62
COLOMBIA	660,855	771,101	16.68	1,190,790	873,118	-26.68
BOLIVIA	39,000	0	-100.00	112,575	0	-100.00
URUGUAY	45,700	2,000	-95.62	539,208	513,000	-4.86
PARAGUAY	86,400	20,000	-76.85	48,325	10,300	-78.69
ECUADOR	18,000	14,400	-20.00	20,520	19,675	-4.12
PERU	337,800	637,506	88.72	466,104	670,775	43.91
TRINIDAD AND TOBAGO	174	0	-100.00	1,375	0	-100.00
JAMAICA	14,837	27,493	85.30	23,902	30,657	28.26
DOMINICAN REPUBLIC	18,000	147,200	717.78	35,608	189,208	431.36
EL SALVADOR	22,300	0	-100.00	50,706	0	-100.00
COSTA RICA	600	0	-100.00	4,288	0	-100.00
DOMINICA	21,600	41,600	92.59	11,818	19,067	61.34
GRENADA	84,000	0	-100.00	90,750	0	-100.00
UNITED KINGDOM	5,363,438	4,404,224	-17.88	8,652,439	4,908,520	-43.27
NETHERLANDS	35,287,665	24,225,583	-31.35	49,878,849	27,651,642	-44.56
FRANCE	1,125,958	2,139,364	90.00	2,264,845	1,957,374	-13.58
GERMANY, FED. REP. OF	9,989,645	12,994,813	30.08	19,418,501	19,848,918	2.22
AUSTRIA	332	0	-100.00	16,504	0	-100.00
BELGIUM	21,996,505	10,147,062	-53.87	37,668,094	21,839,099	-42.02
SWITZERLAND	231,507	26,334	-88.62	606,191	228,101	-62.37
DENMARK	1,105,820	2,585,990	133.85	975,745	2,010,214	106.02
NORWAY	161,029	254,769	58.21	179,628	304,433	69.48
SWEDEN	952,539	1,028,500	7.97	1,448,632	1,245,076	-14.05
FINLAND	1,661,500	1,267,500	-23.71	2,364,599	1,826,716	-22.75
IRELAND	133,825	173,502	29.65	689,082	260,253	-62.23
ITALY	4,074,309	3,329,815	-18.27	6,232,953	3,164,367	-49.23
SPAIN	7,381,907	10,960,919	48.48	10,675,804	11,174,726	4.67
PORTUGAL	467,497	295,120	-36.87	694,292	255,244	-63.24
GREECE	2,522,058	269,195	-89.33	3,065,430	289,599	-90.55
DEMOCRATIC REPUBLIC OF THE C	254,562	193,400	-24.03	388,131	204,427	-47.33
HUNGARY	29,400	73,503	150.01	68,062	184,473	171.04
POLAND	4,149,000	1,935,498	-53.35	5,855,455	2,927,820	-50.00
ROMANIA	112,096	157,500	40.50	183,730	169,397	-7.80
BULGARIA	203,473	257,578	26.59	417,725	249,687	-40.23
YUGOSLAVIA	21,600	0	-100.00	12,312	0	-100.00
BELARUS	19,980	39,960	100.00	10,989	21,479	95.46
TAJIKISTAN	10,000	0	-100.00	23,700	0	-100.00
TURKMENISTAN	50,750	0	-100.00	242,278	0	-100.00
UKRAINE	766,400	942,000	22.91	1,487,559	1,359,781	-8.59
LITHUANIA	904,479	2,730,960	201.94	1,653,629	2,026,399	22.54
LATVIA	35,000	0	-100.00	57,560	0	-100.00
ESTONIA	286,396	53,500	-81.32	276,451	66,324	-76.01
CROATIA	614	87,500	14,150.81	1,500	127,935	8,429.00
SLOVENIA	802,497	408,500	-49.10	1,204,087	635,567	-47.22

TABEL 5. PERKEMBANGAN EKSPOR INDONESIA MENURUT KOMODITI DAN NEGARA TUJUAN

JENIS BARANG	BERAT BERSIH (KG)		PERUB	NILAI FOB (US \$)		PERUB
	JAN-AGT 2008	JAN-AGT 2009	%	JAN-AGT 2008	JAN-AGT 2009	%
	(1)	(2)	(3)	(4)	(5)	(6)
CZECH REPUBLIC	194,000	426,000	119.59	278,125	422,977	52.08
RUSSIA FEDERATION	8,444,415	4,988,973	-40.92	12,112,754	5,213,636	-56.96
<b>-LAINNYA</b>	<b>151,423,500</b>	<b>114,006,201</b>	<b>-24.71</b>	<b>137,578,204</b>	<b>57,390,475</b>	<b>-58.29</b>
JAPAN	9,036,669	2,375	-99.97	8,177,805	76,244	-99.07
HONG KONG	341,877	2,499	-99.27	468,513	10,034	-97.86
KOREA, REPUBLIC OF	47,041,903	48,598,542	3.31	43,954,575	25,193,723	-42.68
TAIWAN	437,370	13,633	-96.88	670,349	26,836	-96.00
CHINA	743,642	383,934	-48.37	944,020	455,673	-51.73
THAILAND	48,572,133	335,111	-99.31	46,093,586	413,900	-99.10
SINGAPORE	22,671,417	57,427,583	153.30	19,152,001	25,701,912	34.20
PHILIPPINES	795,037	1,337,776	68.27	894,716	1,418,395	58.53
MALAYSIA	16,353,048	208,598	-98.72	12,533,025	341,407	-97.28
CAMBODIA	0	14	-	0	150	-
BRUNEI DARUSSALAM	17,014	34,062	100.20	18,440	32,516	76.33
VIET NAM	38,591	18,537	-51.97	127,979	43,412	-66.08
MALDIVES	311	0	-100.00	239	0	-100.00
INDIA	3,796	1,565	-58.77	14,580	3,025	-79.25
PAKISTAN	21,498	0	-100.00	25,497	0	-100.00
BANGLADESH	47,999	61,962	29.09	80,840	132,448	63.84
SRI LANKA	10,506	2,568	-75.56	25,078	5,015	-80.00
IRAN (ISLAMIC REPUBLIC OF)	0	58	-	0	5	-
JORDAN	0	27,153	-	0	35,585	-
LEBANON	29,316	14,475	-50.62	47,471	28,053	-40.90
YEMEN	0	39,891	-	0	70,540	-
TURKEY	14,136	0	-100.00	19,543	0	-100.00
UNITED ARAB EMIRATES	288	5,304,089	1,841,597.57	1,073	3,159,263	294,332.71
CONGO	0	10,110	-	0	32,354	-
MAURITIUS	0	12,112	-	0	23,140	-
AUSTRALIA	232,517	48,373	-79.20	314,499	76,697	-75.61
NEW ZEALAND	2,862	0	-100.00	9,646	0	-100.00
FIJI	379	11,893	3,037.99	1,606	20,250	1,160.90
EAST TIMOR	0	81,630	-	0	13,206	-
UNITED STATES	5,010,733	12,864	-99.74	3,980,087	30,092	-99.24
CANADA	28	0	-100.00	91	0	-100.00
URUGUAY	0	7,800	-	0	28,626	-
NETHERLANDS	11	50	354.55	10	30	200.00
FRANCE	11	0	-100.00	70	0	-100.00
GERMANY, FED. REP. OF	403	22	-94.54	22,535	7	-99.97
ITALY	5	6,922	138,340.00	330	17,937	5,335.45
<b>PUPUK</b>	<b>147,832,808</b>	<b>301,045,876</b>	<b>103.64</b>	<b>74,616,918</b>	<b>127,007,542</b>	<b>70.21</b>
JAPAN	27,885,623	16,390,053	-41.22	4,160,976	2,438,256	-41.40
HONG KONG	374	927	147.86	2,416	1,511	-37.46
KOREA, REPUBLIC OF	1,054,170	7,102,932	573.79	114,153	2,269,248	1,887.90
TAIWAN	895,170	12,474,153	1,293.50	179,131	3,401,737	1,799.02
CHINA	88,758	6,376,500	7,084.14	72,160	3,795,550	5,159.91
PAPUA NEW GUINEA	0	39,999	-	0	23,000	-
THAILAND	27,662,046	20,087,661	-27.38	20,120,642	5,587,243	-72.23
SINGAPORE	424,946	1,344,237	216.33	54,522	416,599	664.09
PHILIPPINES	19,860,615	43,002,939	116.52	10,567,740	11,985,088	13.41
MALAYSIA	29,972,379	84,100,421	180.59	22,948,162	35,633,346	55.28
MYANMAR (FORM. BURMA)	1,057,226	15,077,090	1,326.10	512,931	4,428,443	763.36
CAMBODIA	199,990	0	-100.00	13,185	0	-100.00
BRUNEI DARUSSALAM	60,631	0	-100.00	3,028	0	-100.00
VIET NAM	2,610,399	23,142,622	786.55	368,041	8,614,704	2,240.69
MALDIVES	5,428	0	-100.00	4,132	0	-100.00
INDIA	100	39,813,364	39,813,264.00	320	31,494,356	9,841,886.25
BANGLADESH	3,039,922	112,999	-96.28	1,000,720	65,854	-93.42
KUWAIT	0	22,999	-	0	11,362	-
JORDAN	66,000	0	-100.00	47,520	0	-100.00
OMAN	379,500	193,050	-49.13	58,920	18,720	-68.23
TURKEY	0	60,000	-	0	45,055	-
UNITED ARAB EMIRATES	285,799	0	-100.00	45,820	0	-100.00
EGYPT	60,000	40,000	-33.33	39,855	30,785	-22.76
MADAGASCAR	567,897	0	-100.00	357,584	0	-100.00
KENYA	1,150,000	1,839,999	60.00	932,650	976,707	4.72
GAMBIA	0	7,300,000	-	0	1,058,500	-
SOUTH AFRICA	39,600	150,000	278.79	20,800	116,637	460.75
AUSTRALIA	5,985,287	4,100,499	-31.49	2,151,748	1,366,667	-36.49
NEW ZEALAND	1,311,336	1,341,998	2.34	414,317	310,060	-25.16
EAST TIMOR	441	99,246	22,404.76	479	52,061	10,768.68
UNITED STATES	21,199,444	292,374	-98.62	9,376,152	106,926	-98.86
CANADA	0	20,000	-	0	2,000	-

TABEL 5. PERKEMBANGAN EKSPOR INDONESIA MENURUT KOMODITI DAN NEGARA TUJUAN

JENIS BARANG	BERAT BERSIH (KG)		PERUB	NILAI FOB (US \$)		PERUB
	JAN-AGT 2008	JAN-AGT 2009	%	JAN-AGT 2008	JAN-AGT 2009	%
(1)	(2)	(3)	(4)	(5)	(6)	(7)
BRAZIL	107,730	100,000	-7.18	410,153	81,500	-80.13
COLOMBIA	0	15,828,084	-	0	12,504,186	-
NETHERLANDS	20,000	57,450	187.25	10,905	35,760	227.92
FRANCE	682,000	220,000	-67.74	161,964	34,980	-78.40
LUXEMBOURG	0	1,000	-	0	157	-
SWEDEN	20,000	0	-100.00	770	0	-100.00
IRELAND	352,000	264,000	-25.00	117,040	72,600	-37.97
MALTA	0	49,280	-	0	27,944	-
RUSSIA FEDERATION	787,997	0	-100.00	347,982	0	-100.00
<b>PRODUK PHARMASI</b>	<b>7,822,411</b>	<b>7,292,380</b>	<b>-6.78</b>	<b>125,594,706</b>	<b>127,985,885</b>	<b>1.90</b>
JAPAN	126,569	138,830	9.69	9,075,451	14,697,633	61.95
HONG KONG	108,814	132,658	21.91	1,928,400	2,762,355	43.25
KOREA, REPUBLIC OF	96,200	60,371	-37.24	17,521,871	10,175,493	-41.93
TAIWAN	4,278	11,011	157.39	168,809	658,237	289.93
CHINA	64,196	46,521	-27.53	934,293	357,714	-61.71
MONGOLIA	37,679	49,425	31.17	301,708	345,180	14.41
MACAU	1,610	28,917	1,696.09	63,984	46,644	-27.10
PAPUA NEW GUINEA	7,468	1,205	-83.86	82,335	40,742	-50.52
THAILAND	754,121	1,156,315	53.33	11,475,785	12,417,123	8.20
SINGAPORE	420,486	329,454	-21.65	3,689,618	3,246,898	-12.00
PHILIPPINES	1,261,041	1,247,331	-1.09	14,759,876	22,365,600	51.53
MALAYSIA	1,031,201	671,956	-34.84	4,974,557	3,992,342	-19.74
MYANMAR (FORM. BURMA)	702,381	806,972	14.89	3,223,896	4,879,548	51.36
CAMBODIA	121,753	131,779	8.23	2,123,706	1,964,934	-7.48
BRUNEI DARUSSALAM	24,290	8,834	-63.63	76,260	47,493	-37.72
LAO PEOPLE'S DEMOCRATIC REPL	534	0	-100.00	27,730	0	-100.00
NEPAL	3,355	3,921	16.87	461,052	288,172	-37.50
VIET NAM	187,801	185,557	-1.19	5,991,107	6,651,864	11.03
MALDIVES	0	30	-	0	3,180	-
INDIA	114,031	11,891	-89.57	14,574,429	10,812,096	-25.81
PAKISTAN	102,589	45,066	-56.07	667,661	580,608	-13.04
BANGLADESH	40,115	0	-100.00	25,364	0	-100.00
SRI LANKA	360,792	408,945	13.35	2,893,150	2,633,577	-8.97
AFGHANISTAN	61,002	133,582	118.98	296,586	303,696	2.40
SAUDI ARABIA	41,076	12,644	-69.22	1,492,074	13,042	-99.13
JORDAN	8,752	0	-100.00	49,674	0	-100.00
LEBANON	140	0	-100.00	8,050	0	-100.00
YEMEN	2,549	7,295	186.19	137,221	237,026	72.73
SYRIA ARAB REPUBLIC	5	2,401	47,920.00	154	86,391	55,998.05
TURKEY	0	1,123	-	0	253,000	-
UNITED ARAB EMIRATES	11,610	6,027	-48.09	99,352	33,575	-66.21
QATAR	0	1,537	-	0	17,900	-
BAHRAIN	605	586	-3.14	12,192	12,788	4.89
EGYPT	5	32,089	641,680.00	4	21,887	547,075.00
LIBYAN ARAB JAMAHIRIYA	6,758	162	-97.60	59,076	16,473	-72.12
MOROCCO	592	0	-100.00	30,800	0	-100.00
ALGERIA	3,105	872	-71.92	816,500	227,300	-72.16
ERITREA	0	1,691	-	0	102,002	-
ETHIOPIA	7,287	3,295	-54.78	379,071	178,120	-53.01
TANZANIA, UNITED REPUBLIC OF	7,076	7,652	8.14	10,807	5,370	-50.31
MADAGASCAR	0	1,014	-	0	61,136	-
KENYA	3,833	6,501	69.61	237,584	562,400	136.72
EQUATORIAL GUINEA	14,436	302	-97.91	166,056	18,252	-89.01
TOGO	114,204	61,512	-46.14	896,056	626,094	-30.13
GHANA	33,676	3,202	-90.49	435,011	161,518	-62.87
LIBERIA	602	0	-100.00	31,339	0	-100.00
GUINEA	2,288	2	-99.91	10,108	3	-99.97
CAMEROON	4,109	10,787	162.52	641,089	654,938	2.16
NIGERIA	744,412	678,260	-8.89	8,311,429	11,452,614	37.79
GABON	30,626	210	-99.31	347,814	12,675	-96.36
COTE D'IVOIRE	7,138	21,429	200.21	101,616	984,356	868.70
SENEGAL	12,889	3,491	-72.91	174,902	35,376	-79.77
MAURITANIA	602	0	-100.00	43,506	0	-100.00
MALI	6,289	1,869	-70.28	327,173	349,900	6.95
BENIN	44,652	23,211	-48.02	378,944	81,036	-78.62
GAMBIA	55	404	634.55	5,772	25,439	340.73
SEYCHELLES	2,052	3,147	53.36	4,779	7,464	56.18
UGANDA	3,310	2,962	-10.51	179,354	178,802	-0.31
CENTRAL AFRICAN REPUBLIC	296	0	-100.00	15,400	0	-100.00
NIGER	2,763	0	-100.00	220,277	0	-100.00
CHAD	13,748	141	-98.97	10,275	10,000	-2.68
DJIBOUTI	3,205	4,469	39.44	15,644	24,863	58.93
SAO TOME AND PRINCIPE	49	0	-100.00	4,121	0	-100.00

TABEL 5. PERKEMBANGAN EKSPOR INDONESIA MENURUT KOMODITI DAN NEGARA TUJUAN

JENIS BARANG	BERAT BERSIH (KG)		PERUB	NILAI FOB (US \$)		PERUB
	JAN-AGT 2008	JAN-AGT 2009	%	JAN-AGT 2008	JAN-AGT 2009	%
	(1)	(2)	(3)	(4)	(5)	(6)
SOUTH AFRICA	11,791	12,509	6.09	274,096	321,705	17.37
ZIMBABWE	4,730	0	-100.00	267,926	0	-100.00
ZAMBIA	1,164	3,081	164.69	60,561	166,520	174.96
MALAWI	7,431	0	-100.00	480,172	0	-100.00
BURUNDI	1,400	0	-100.00	80,500	0	-100.00
MAURITIUS	3,895	1,376	-64.67	27,166	13,631	-49.82
AUSTRALIA	350,148	402,039	14.82	6,740,456	6,690,759	-0.74
NEW ZEALAND	84,458	48,003	-43.16	880,719	611,251	-30.60
NORTHERN MARIANA ISLANDS	0	317	-	0	963	-
COOK ISLANDS	7,493	1,655	-77.91	9,368	2,216	-76.35
FIJI	1,339	1,749	30.62	8,563	11,580	35.23
SAMOA	0	1,415	-	0	1,008	-
TONGA	0	70	-	0	102	-
EAST TIMOR	33,345	23,906	-28.31	136,769	39,083	-71.42
UNITED STATES	241,106	157,672	-34.60	159,668	154,990	-2.93
CANADA	7,502	0	-100.00	20,000	0	-100.00
MEXICO	2,187	2,325	6.31	777,688	402,222	-48.28
PANAMA	0	2,297	-	0	158,651	-
SURINAME	860	20,167	2,245.00	5,734	117,128	1,942.69
ARGENTINA	0	4	-	0	31,775	-
BRAZIL	0	32	-	0	5,963	-
ECUADOR	17,013	3,878	-77.21	353,365	92,982	-73.69
BARBADOS	98	248	153.06	133	376	182.71
CAPE VERDE	52	0	-100.00	5,460	0	-100.00
UNITED KINGDOM	15,666	6,790	-56.66	342,509	477,655	39.46
NETHERLANDS	8,389	10,996	31.08	229,888	1,346,715	485.81
FRANCE	56,451	1,327	-97.65	796,484	154,225	-80.64
GERMANY, FED. REP. OF	56,621	22,211	-60.77	803,919	285,207	-64.52
AUSTRIA	2,657	0	-100.00	85,890	0	-100.00
BELGIUM	82,466	3,909	-95.26	607,416	29,210	-95.19
SWITZERLAND	8,412	38,046	352.28	25,939	146,567	465.04
DENMARK	106	0	-100.00	18,963	0	-100.00
NORWAY	318	42	-86.79	19,573	60	-99.69
SWEDEN	2,634	0	-100.00	17,898	0	-100.00
FINLAND	12	1,584	13,100.00	10	152,730	1,527,200.00
ITALY	389	467	20.05	65	223,939	344,421.54
SPAIN	6	0	-100.00	1	0	-100.00
PORTUGAL	1,752	573	-67.29	1,882	336	-82.15
GREECE	1,717	2,016	17.41	23,951	15,511	-35.24
DEMOCRATIC REPUBLIC OF THE C	1,663	0	-100.00	275,900	0	-100.00
POLAND	32,192	414	-98.71	510,068	21,000	-95.88
ROMANIA	2,647	3,667	38.53	262,486	196,904	-24.98
TAJIKISTAN	180	358	98.89	8,701	18,370	111.13
TURKMENISTAN	296	0	-100.00	31,200	0	-100.00
UZBEKISTAN	4,515	6,087	34.82	241,767	366,073	51.42
RUSSIA FEDERATION	210	292	39.05	11,000	5,609	-49.01
<b>KULIT DAN BARANG DARI KULIT</b>	<b>7,995,674</b>	<b>5,976,425</b>	<b>-25.25</b>	<b>160,569,892</b>	<b>107,545,935</b>	<b>-33.02</b>
JAPAN	252,001	160,103	-36.47	3,931,383	2,949,411	-24.98
HONG KONG	1,567,185	1,772,099	13.08	30,060,116	25,672,667	-14.60
KOREA, REPUBLIC OF	304,465	301,315	-1.03	3,393,579	3,512,013	3.49
TAIWAN	63,327	91,762	44.90	1,014,285	1,316,878	29.83
CHINA	1,686,427	778,267	-53.85	31,459,140	13,760,758	-56.26
MACAU	1,456	1,170	-19.64	59,075	40,452	-31.52
PAPUA NEW GUINEA	120	9,946	8,188.33	449	3,886	765.48
THAILAND	344,689	320,834	-6.92	6,810,601	5,003,816	-26.53
SINGAPORE	370,475	402,489	8.64	9,293,719	6,029,553	-35.12
PHILIPPINES	24,605	16,584	-32.60	356,606	191,701	-46.24
MALAYSIA	639,905	558,610	-12.70	12,191,396	9,243,716	-24.18
MYANMAR (FORM. BURMA)	173	0	-100.00	375	0	-100.00
CAMBODIA	0	4,119	-	0	105,596	-
BRUNEI DARUSSALAM	493	551	11.76	1,034	2,460	137.91
NEPAL	36	12	-66.67	4,336	1,975	-54.45
VIET NAM	367,068	190,190	-48.19	8,058,357	4,653,234	-42.26
MALDIVES	1,320	794	-39.85	25,878	26,633	2.92
INDIA	429,075	264,534	-38.35	7,633,415	4,322,478	-43.37
PAKISTAN	2,518	274	-89.12	46,437	8,583	-81.52
SRI LANKA	20,886	14,588	-30.15	119,016	264,883	122.56
IRAN (ISLAMIC REPUBLIC OF)	24,177	22,859	-5.45	63,123	80,886	28.14
SAUDI ARABIA	742	859	15.77	21,083	5,902	-72.01
ISRAEL	308	103	-66.56	960	306	-68.13
LEBANON	35	36	2.86	287	309	7.67
SYRIA ARAB REPUBLIC	106	197	85.85	600	1,080	80.00
TURKEY	19,000	22,507	18.46	29,322	76,602	161.24

TABEL 5. PERKEMBANGAN EKSPOR INDONESIA MENURUT KOMODITI DAN NEGARA TUJUAN

JENIS BARANG	BERAT BERSIH (KG)		PERUB	NILAI FOB (US \$)		PERUB
	JAN-AGT 2008	JAN-AGT 2009	%	JAN-AGT 2008	JAN-AGT 2009	%
	(1)	(2)	(3)	(4)	(5)	(6)
UNITED ARAB EMIRATES	5,674	1,131	-80.07	18,942	14,901	-21.33
CYPRUS	268	533	98.88	4,433	2,819	-36.41
EGYPT	916	0	-100.00	3,951	0	-100.00
MOROCCO	107	691	545.79	642	3,857	500.78
NAMIBIA	105	311	196.19	313	721	130.35
TANZANIA, UNITED REPUBLIC OF	8	4	-50.00	13	68	423.08
MADAGASCAR	0	406	-	0	1,453	-
KENYA	13	15	15.38	24	412	1,616.67
REUNION	239	131	-45.19	1,515	4,800	216.83
CONGO	1,522	0	-100.00	33,285	0	-100.00
CAMEROON	1,561	0	-100.00	3,371	0	-100.00
NIGERIA	0	19	-	0	36	-
COTE D'IVOIRE	0	18	-	0	88	-
SENEGAL	0	292	-	0	7,510	-
SEYCHELLES	127	161	26.77	283	448	58.30
SOUTH AFRICA	20,915	368	-98.24	243,998	1,528	-99.37
MAURITIUS	1,734	850	-50.98	21,311	2,517	-88.19
VIRGIN ISLANDS (BRITISH)	34	0	-100.00	214	0	-100.00
AUSTRALIA	65,349	110,863	69.65	1,031,090	1,368,468	32.72
NEW ZEALAND	7,499	6,104	-18.60	56,492	107,113	89.61
GUAM	135	41	-69.63	642	481	-25.08
NEW CALEDONIA	726	1,314	80.99	1,969	7,598	285.88
VANUATU	0	794	-	0	980	-
AMERICAN SAMOA	612	0	-100.00	4,117	0	-100.00
FIJI	3,940	982	-75.08	8,851	18,668	110.91
EAST TIMOR	0	3,073	-	0	3,113	-
UNITED STATES	488,149	454,488	-6.90	17,477,055	15,769,135	-9.77
CANADA	2,164	6,426	196.95	29,782	77,742	161.04
MEXICO	3,769	2,128	-43.54	120,440	91,991	-23.62
PANAMA	159	4	-97.48	299	380	27.09
SURINAME	0	235	-	0	338	-
CHILE	252	578	129.37	882	1,795	103.51
VENEZUELA	146	0	-100.00	294	0	-100.00
ARGENTINA	101	0	-100.00	247	0	-100.00
BRAZIL	7,518	72	-99.04	23,548	202	-99.14
URUGUAY	56	672	1,100.00	340	3,829	1,026.18
JAMAICA	999	21	-97.90	2,382	50	-97.90
PUERTO RICO	48	31	-35.42	381	460	20.73
BELIZE	1,062	0	-100.00	2,677	0	-100.00
DOMINICAN REPUBLIC	1,517	1,475	-2.77	2,422	3,333	37.61
COSTA RICA	166	0	-100.00	336	0	-100.00
HAITI	0	451	-	0	868	-
BARBADOS	0	2	-	0	105	-
BERMUDA	166	8	-95.18	790	37	-95.32
FRENCH POLYNESIA	3,057	322	-89.47	4,619	265	-94.26
MARTINIQUE	175	73	-58.29	1,634	116	-92.90
NETHERLANDS ANTILLES	1,687	490	-70.95	2,128	8,191	284.92
GUADELOUPE	0	57	-	0	47	-
UNITED KINGDOM	24,795	15,999	-35.47	590,547	238,718	-59.58
NETHERLANDS	91,785	29,773	-67.56	902,762	533,806	-40.87
FRANCE	25,392	21,175	-16.61	518,328	395,117	-23.77
GERMANY, FED. REP. OF	149,663	109,086	-27.11	5,136,457	3,513,713	-31.59
AUSTRIA	1,269	8,832	595.98	32,900	269,345	718.68
BELGIUM	5,835	577	-90.11	13,505	4,600	-65.94
SWITZERLAND	1,199	954	-20.43	26,490	26,058	-1.63
DENMARK	1,426	794	-44.32	26,941	21,065	-21.81
NORWAY	1,285	10,692	732.06	20,832	170,205	717.04
SWEDEN	4,331	1,481	-65.80	156,935	60,612	-61.38
FINLAND	77	27	-64.94	865	192	-77.80
IRELAND	340	283	-16.76	453	2,117	367.33
ITALY	497,518	160,771	-67.69	14,679,075	6,238,004	-57.50
SPAIN	427,849	80,395	-81.21	4,436,253	1,206,670	-72.80
PORTUGAL	2,392	1,059	-55.73	91,183	22,658	-75.15
GREECE	7,142	1,183	-83.44	57,299	7,721	-86.53
HUNGARY	645	116	-82.02	2,890	190	-93.43
POLAND	4,099	767	-81.29	168,104	33,560	-80.04
ROMANIA	0	37	-	0	5,409	-
BULGARIA	2,951	0	-100.00	4,992	0	-100.00
YUGOSLAVIA	97	8	-91.75	1,180	37	-96.86
LITHUANIA	0	2	-	0	120	-
CROATIA	271	1,826	573.80	1,253	12,898	929.37
MALTA	935	0	-100.00	2,536	0	-100.00
SLOVAKIA	312	8	-97.44	15,060	428	-97.16
SLOVENIA	2	0	-100.00	30	0	-100.00

TABEL 5. PERKEMBANGAN EKSPOR INDONESIA MENURUT KOMODITI DAN NEGARA TUJUAN

JENIS BARANG	BERAT BERSIH (KG)		PERUB	NILAI FOB (US \$)		PERUB
	JAN-AGT 2008	JAN-AGT 2009	%	JAN-AGT 2008	JAN-AGT 2009	%
	(1)	(2)	(3)	(4)	(5)	(6)
CZECH REPUBLIC	784	24	-96.94	2,611	129	-95.06
RUSSIA FEDERATION	13	120	823.08	127	322	153.54
<b>KACA DAN BARANG DARI KACA</b>	<b>542,160,032</b>	<b>443,635,109</b>	<b>-18.17</b>	<b>302,310,875</b>	<b>222,665,869</b>	<b>-26.35</b>
JAPAN	61,817,593	34,753,146	-43.78	49,693,782	24,201,748	-51.30
HONG KONG	1,189,258	1,143,308	-3.86	1,766,072	679,870	-61.50
KOREA, DEMOCRATIC PEOPLE'S R	0	14,288	-	0	10,319	-
KOREA, REPUBLIC OF	41,669,323	34,498,108	-17.21	14,727,768	8,673,827	-41.11
TAIWAN	5,938,696	5,416,203	-8.80	2,946,406	2,841,720	-3.55
CHINA	8,025,130	10,920,352	36.08	6,775,016	7,435,208	9.74
MONGOLIA	7,731	102	-98.68	6,750	300	-95.56
MACAU	133	219	64.66	516	1,395	170.35
PAPUA NEW GUINEA	1,738,911	3,613,626	107.81	923,212	2,114,660	129.05
THAILAND	27,730,013	20,726,348	-25.26	11,832,943	9,089,502	-23.18
SINGAPORE	11,496,677	7,496,230	-34.80	7,009,914	6,577,376	-6.17
PHILIPPINES	26,435,858	34,422,852	30.21	11,811,704	13,033,240	10.34
MALAYSIA	55,769,858	50,351,089	-9.72	24,083,037	18,227,785	-24.31
MYANMAR (FORM. BURMA)	2,200,564	2,730,738	24.09	970,913	781,181	-19.54
CAMBODIA	3,969,245	158,744	-96.00	772,735	65,854	-91.48
BRUNEI DARUSSALAM	460,474	370,727	-19.49	199,348	147,035	-26.24
LAO PEOPLE'S DEMOCRATIC REPL	0	73	-	0	1,772	-
NEPAL	40,720	24,027	-40.99	37,131	23,031	-37.97
VIET NAM	16,627,366	34,463,753	107.27	10,904,888	12,350,608	13.26
MALDIVES	401,331	64,772	-83.86	255,022	95,410	-62.59
INDIA	27,482,233	22,800,486	-17.04	13,770,182	12,474,118	-9.41
PAKISTAN	7,579,821	8,989,816	18.60	5,835,899	6,137,967	5.18
BANGLADESH	3,590,291	2,675,657	-25.48	2,189,231	1,411,568	-35.52
SRI LANKA	2,611,017	1,705,502	-34.68	977,594	676,224	-30.83
AFGHANISTAN	328,615	578,019	75.90	219,519	393,093	79.07
IRAQ	72,649	263,068	262.11	44,442	250,668	464.03
IRAN (ISLAMIC REPUBLIC OF)	1,084,937	402,124	-62.94	949,590	321,015	-66.19
SAUDI ARABIA	3,013,595	3,500,550	16.16	1,925,026	2,572,925	33.66
ISRAEL	343,928	768,487	123.44	211,754	424,228	100.34
KUWAIT	859,324	1,429,865	66.39	404,270	600,648	48.58
JORDAN	2,119,050	3,834,400	80.95	1,536,870	2,144,202	39.52
LEBANON	1,668,995	734,488	-55.99	720,354	282,269	-60.82
YEMEN	1,002,623	2,340,071	133.39	637,010	1,314,854	106.41
OMAN	220,025	212,418	-3.46	152,415	121,223	-20.47
SYRIA ARAB REPUBLIC	1,826,698	2,141,048	17.21	2,043,570	1,830,473	-10.43
TURKEY	14,176,254	7,500,007	-47.09	8,653,717	3,822,282	-55.83
UNITED ARAB EMIRATES	10,090,655	7,890,539	-21.80	6,982,055	5,118,445	-26.69
QATAR	549,720	755,762	37.48	456,984	253,465	-44.54
BAHRAIN	173,891	426,990	145.55	76,031	150,570	98.04
CYPRUS	84,582	29,634	-64.96	118,245	22,341	-81.11
EGYPT	8,563,886	12,811,837	49.60	5,135,163	8,466,157	64.87
LIBYAN ARAB JAMAHIRIYA	0	186,521	-	0	77,416	-
MOROCCO	228,640	210,433	-7.96	179,232	165,964	-7.40
TUNISIA	97,937	7,647	-92.19	58,862	22,770	-61.32
ALGERIA	2,508,150	2,957,167	17.90	1,300,160	1,430,473	10.02
SUDAN	751,098	831,289	10.68	363,911	604,981	66.24
LESOTHO	0	13,830	-	0	11,115	-
NAMIBIA	51,707	21,968	-57.51	23,321	7,350	-68.48
ETHIOPIA	113	99,920	88,324.78	195	55,800	28,515.38
TANZANIA, UNITED REPUBLIC OF	124,102	293,535	136.53	31,653	85,277	169.41
MADAGASCAR	1,975,423	2,006,436	1.57	669,040	691,817	3.40
SOMALIA	39,112	22,010	-43.73	39,962	16,804	-57.95
KENYA	4,580,388	5,831,092	27.31	1,341,361	1,410,042	5.12
REUNION	40,859	283,894	594.81	49,833	209,592	320.59
MOZAMBIQUE	76,744	150,699	96.37	56,062	72,468	29.26
BOTSWANA	0	67	-	0	281	-
TOGO	69,434	13,203	-80.98	69,800	6,676	-90.44
GHANA	958,811	253,208	-73.59	413,218	109,227	-73.57
LIBERIA	0	7	-	0	45	-
ANGOLA	687,444	967,226	40.70	248,766	495,882	99.34
CONGO	0	45,283	-	0	27,000	-
CAMEROON	223,026	101,032	-54.70	65,574	38,940	-40.62
NIGERIA	2,697,512	553,982	-79.46	1,356,152	229,202	-83.10
SIERRA LEONE	15	0	-100.00	13	0	-100.00
GABON	623	115	-81.54	1,058	343	-67.58
COTE D'IVOIRE	404,067	120,753	-70.12	158,430	63,595	-59.86
SENEGAL	312,597	477,125	52.63	321,564	336,759	4.73
BENIN	80,682	33,890	-58.00	24,523	15,000	-38.83
U.S. VIRGIN ISLANDS	2,495	580	-76.75	10,704	6,890	-35.63
SEYCHELLES	129,376	20,222	-84.37	106,025	139,963	32.01

TABEL 5. PERKEMBANGAN EKSPOR INDONESIA MENURUT KOMODITI DAN NEGARA TUJUAN

JENIS BARANG	BERAT BERSIH (KG)		PERUB	NILAI FOB (US \$)		PERUB
	JAN-AGT 2008	JAN-AGT 2009	%	JAN-AGT 2008	JAN-AGT 2009	%
	(1)	(2)	(3)	(4)	(5)	(6)
UGANDA	20,372	241	-98.82	14,639	570	-96.11
NIGER	0	123	-	0	172	-
DJIBOUTI	215,977	68,361	-68.35	72,104	39,632	-45.03
SOUTH AFRICA	9,183,894	10,116,861	10.16	4,563,745	4,878,305	6.89
ZIMBABWE	112,359	29,677	-73.59	71,602	24,271	-66.10
BURUNDI	19,473	0	-100.00	6,735	0	-100.00
MAURITIUS	724,229	1,384,430	91.16	321,971	527,960	63.98
RWANDA	19,473	0	-100.00	6,696	0	-100.00
VIRGIN ISLANDS (BRITISH)	40,561	373	-99.08	18,093	1,412	-92.20
AUSTRALIA	50,231,498	27,898,362	-44.46	26,722,282	16,403,560	-38.61
NEW ZEALAND	18,806,223	9,847,556	-47.64	6,869,250	3,239,137	-52.85
MICRONESIA, FEDERATED STATES	713	0	-100.00	3,635	0	-100.00
GUAM	1,085	4,441	309.31	3,905	9,214	135.95
PALAU	266	26	-90.23	764	521	-31.81
NEW CALEDONIA	270,331	233,822	-13.51	245,392	97,614	-60.22
SAINT VINCENT AND THE GRENAD	267	69,492	25,926.97	263	23,611	8,877.57
VANUATU	2,928	95,617	3,165.61	3,652	66,282	1,714.95
WALLIS AND FUTUNA ISLANDS	97	80	-17.53	156	160	2.56
AMERICAN SAMOA	0	52	-	0	328	-
COOK ISLANDS	473	935	97.67	5,258	4,180	-20.50
FIJI	147,651	170,691	15.60	118,925	77,211	-35.08
SAMOA	320,502	34,746	-89.16	139,793	24,053	-82.79
SOLOMON ISLANDS	15,105	10,322	-31.67	3,176	5,976	88.16
TONGA	802	182	-77.31	1,001	1,527	52.55
EAST TIMOR	240,937	561,935	133.23	179,672	406,305	126.14
UNITED STATES	11,308,432	7,960,632	-29.60	12,520,975	7,141,012	-42.97
CANADA	811,796	1,183,119	45.74	785,109	581,069	-25.99
MEXICO	2,756,816	1,919,179	-30.38	1,929,968	1,171,553	-39.30
GUATEMALA	648,642	1,450,870	123.68	519,506	548,209	5.53
HONDURAS	146	68,216	46,623.29	109	26,040	23,789.91
NICARAGUA	39,431	65,849	67.00	27,408	18,885	-31.10
PANAMA	2,418,541	1,584,957	-34.47	1,671,177	779,865	-53.33
CUBA	21,667	38,817	79.15	14,073	30,769	118.64
SURINAME	186,310	101,032	-45.77	125,381	58,195	-53.59
CHILE	966,143	2,387,640	147.13	738,433	1,204,131	63.07
VENEZUELA	1,987	35,361	1,679.62	3,647	105,444	2,791.25
ARGENTINA	722,469	1,466,601	103.00	475,668	954,162	100.59
BRAZIL	2,933,668	4,452,053	51.76	1,344,497	1,439,406	7.06
COLOMBIA	750,593	755,578	0.66	591,188	478,454	-19.07
BOLIVIA	0	21,990	-	0	11,574	-
URUGUAY	44,187	233,103	427.54	38,608	145,548	276.99
PARAGUAY	0	95,746	-	0	48,397	-
ECUADOR	1,611,810	1,165,602	-27.68	833,667	408,458	-51.00
PERU	346,669	181,196	-47.73	189,107	108,041	-42.87
GUYANA	9,566	46,782	389.04	12,514	27,972	123.53
TRINIDAD AND TOBAGO	870,782	1,409,716	61.89	394,587	513,027	30.02
BAHAMAS	234	258	10.26	266	1,069	301.88
JAMAICA	233,777	105,310	-54.95	79,647	41,224	-48.24
PUERTO RICO	663,018	875,029	31.98	384,734	482,953	25.53
BELIZE	148	8,100	5,372.97	603	10,941	1,714.43
DOMINICAN REPUBLIC	624,375	371,196	-40.55	336,943	162,503	-51.77
EL SALVADOR	68,739	43,920	-36.11	23,036	15,839	-31.24
COSTA RICA	117,545	316,272	169.06	63,769	186,401	192.31
HAITI	36,603	863,857	2,260.07	17,261	291,838	1,590.74
BARBADOS	104,878	251,510	139.81	77,768	137,201	76.42
ANTIGUA AND BARBUDA	766	419	-45.30	1,828	440	-75.93
ANGUILLA	287	1,338	366.20	342	6,700	1,859.06
ARUBA	42,418	23,142	-45.44	24,618	17,775	-27.80
BERMUDA	1,261	29	-97.70	8,904	114	-98.72
CAPE VERDE	17,892	34,535	93.02	9,258	15,781	70.46
CAYMAN ISLANDS	284	68	-76.06	74	326	340.54
DOMINICA	37,062	0	-100.00	12,261	0	-100.00
FRENCH GUIANA	2,367	3,948	66.79	9,749	15,074	54.62
FRENCH POLYNESIA	31,444	6,598	-79.02	37,578	9,357	-75.10
GRENADA	22,552	0	-100.00	7,064	0	-100.00
MARTINIQUE	786	1,391	76.97	2,654	7,178	170.46
NETHERLANDS ANTILLES	4,423	25,755	482.30	9,698	25,222	160.07
SAINT LUCIA	365	46,459	12,628.49	1,511	16,777	1,010.32
TURKS AND CAICOS ISLANDS	328	836	154.88	703	2,688	282.36
GUADELOUPE	5,593	3,820	-31.70	12,153	7,827	-35.60
SAINT KITTS AND NEVIS	173	1,217	603.47	259	1,695	554.44
UNITED KINGDOM	2,372,279	1,721,124	-27.45	3,557,834	2,063,129	-42.01
NETHERLANDS	1,039,134	1,159,856	11.62	1,393,765	1,240,417	-11.00
FRANCE	601,637	708,222	17.72	1,260,054	1,493,737	18.55

TABEL 5. PERKEMBANGAN EKSPOR INDONESIA MENURUT KOMODITI DAN NEGARA TUJUAN

JENIS BARANG	BERAT BERSIH (KG)		PERUB	NILAI FOB (US \$)		PERUB
	JAN-AGT 2008	JAN-AGT 2009	%	JAN-AGT 2008	JAN-AGT 2009	%
	(1)	(2)	(3)	(4)	(5)	(6)
GERMANY, FED. REP. OF	1,643,944	1,335,857	-18.74	2,521,106	1,828,682	-27.47
AUSTRIA	3,544	9,584	170.43	42,629	55,558	30.33
BELGIUM	105,804	134,436	27.06	256,606	233,765	-8.90
SWITZERLAND	29,419	12,565	-57.29	167,338	106,169	-36.55
DENMARK	45,436	170,762	275.83	29,444	84,362	186.52
NORWAY	49,582	24,536	-50.51	35,377	18,334	-48.18
SWEDEN	198,469	29,772	-85.00	163,155	37,799	-76.83
FINLAND	68,232	327,204	379.55	85,472	236,072	176.20
IRELAND	481,027	203,647	-57.66	437,505	166,236	-62.00
ITALY	1,061,865	628,007	-40.86	1,234,146	708,320	-42.61
SPAIN	42,926,581	8,776,618	-79.55	12,996,123	2,298,217	-82.32
PORTUGAL	1,258,532	526,609	-58.16	522,890	235,574	-54.95
GREECE	1,875,162	623,267	-66.76	759,195	298,116	-60.73
DEMOCRATIC REPUBLIC OF THE C	0	97,133	-	0	64,709	-
HUNGARY	107,060	50,491	-52.84	334,873	119,558	-64.30
POLAND	3,136,184	3,981,183	26.94	2,142,707	2,865,003	33.71
ROMANIA	469,329	1,025,561	118.52	411,191	817,373	98.78
BULGARIA	930,427	641,363	-31.07	423,251	318,673	-24.71
YUGOSLAVIA	11,511	358	-96.89	10,803	826	-92.35
ALBANIA	399	151,283	37,815.54	600	83,923	13,887.17
ARMENIA	53	0	-100.00	159	0	-100.00
AZERBAIJAN	0	3	-	0	15	-
BELARUS	586,170	7,505	-98.72	190,086	7,003	-96.32
KAZAKHSTAN	205,639	108,657	-47.16	297,843	161,206	-45.88
UKRAINE	1,377,634	399,353	-71.01	1,939,513	649,720	-66.50
LITHUANIA	65,044	19,487	-70.04	85,306	26,893	-68.47
LATVIA	2	620	30,900.00	17	3,479	20,364.71
ESTONIA	1,172	42,837	3,555.03	5,681	43,349	663.05
GEORGIA	46,230	232,199	402.27	87,711	79,964	-8.83
CROATIA	596,663	269,883	-54.77	367,027	194,162	-47.10
BOSNIA AND HERZEGOVINA	429,609	224,635	-47.71	254,045	189,019	-25.60
MALTA	14,928	4,301	-71.19	15,287	9,981	-34.71
SLOVAKIA	827	0	-100.00	1,717	0	-100.00
SLOVENIA	1,487	2,235	50.30	7,266	3,836	-47.21
CZECH REPUBLIC	382,969	250,361	-34.63	329,990	202,443	-38.65
RUSSIA FEDERATION	2,191,834	1,133,617	-48.28	2,585,654	1,158,864	-55.18
<b>KERTAS DAN BARANG DARI KERTAS</b>	<b>2,792,662,477</b>	<b>2,827,214,766</b>	<b>1.24</b>	<b>2,623,994,901</b>	<b>2,171,480,154</b>	<b>-17.25</b>
JAPAN	227,352,876	279,549,511	22.96	237,531,567	251,875,851	6.04
HONG KONG	74,438,790	65,974,406	-11.37	64,513,644	50,201,515	-22.18
KOREA, DEMOCRATIC PEOPLE'S R	0	1,853	-	0	4,656	-
KOREA, REPUBLIC OF	51,350,371	47,475,666	-7.55	46,201,206	39,223,244	-15.10
TAIWAN	105,217,030	89,340,952	-15.09	81,950,462	46,209,330	-43.61
CHINA	184,311,623	157,084,102	-14.77	147,528,381	95,914,554	-34.99
MONGOLIA	7,393	121,530	1,543.85	14,400	71,862	399.04
MACAU	977	704,983	72,057.93	163	349,973	214,607.36
PAPUA NEW GUINEA	2,713,397	2,760,268	1.73	3,179,102	2,422,630	-23.80
THAILAND	74,946,450	67,435,270	-10.02	74,755,124	54,017,028	-27.74
SINGAPORE	133,376,789	121,342,626	-9.02	103,572,702	72,989,846	-29.53
PHILIPPINES	72,075,216	70,375,140	-2.36	64,688,370	49,724,637	-23.13
MALAYSIA	243,887,931	266,936,195	9.45	223,792,171	183,202,503	-18.14
MYANMAR (FORM. BURMA)	31,976,619	34,037,537	6.45	24,215,552	20,284,293	-16.23
CAMBODIA	9,793,813	10,729,162	9.55	9,056,661	8,053,782	-11.07
BRUNEI DARUSSALAM	804,175	822,527	2.28	950,492	1,077,225	13.33
LAO PEOPLE'S DEMOCRATIC REPL	16,695	32,314	93.55	10,672	21,613	102.52
NEPAL	192,434	262,788	36.56	1,363,056	1,830,828	34.32
VIET NAM	125,330,351	170,084,725	35.71	106,964,877	116,879,870	9.27
MALDIVES	839,599	510,653	-39.18	1,030,922	602,050	-41.60
INDIA	59,733,660	51,915,279	-13.09	51,267,571	40,464,249	-21.07
PAKISTAN	49,000,208	67,265,382	37.28	46,052,907	48,891,996	6.16
BANGLADESH	21,951,753	31,437,255	43.21	20,020,656	20,906,863	4.43
SRI LANKA	42,598,572	44,187,472	3.73	31,687,058	27,067,591	-14.58
AFGHANISTAN	459,803	119,630	-73.98	934,441	360,070	-61.47
IRAQ	24,140	32,811	35.92	36,627	36,496	-0.36
IRAN (ISLAMIC REPUBLIC OF)	114,142,873	67,614,577	-40.76	102,217,023	51,707,613	-49.41
SAUDI ARABIA	84,185,182	78,152,829	-7.17	82,964,979	58,019,212	-30.07
ISRAEL	806,248	19,066	-97.64	757,288	22,513	-97.03
KUWAIT	11,774,652	7,642,036	-35.10	12,552,112	7,587,139	-39.55
JORDAN	20,927,564	20,181,354	-3.57	21,060,775	15,608,486	-25.89
LEBANON	6,276,973	14,243,998	126.92	6,854,306	8,665,200	26.42
YEMEN	23,194,399	19,866,394	-14.35	23,541,740	14,697,516	-37.57
OMAN	6,410,265	8,128,477	26.80	6,651,771	6,926,779	4.13
SYRIA ARAB REPUBLIC	11,535,642	13,747,450	19.17	11,166,291	9,783,141	-12.39
TURKEY	32,639,364	44,335,674	35.83	30,340,893	27,222,041	-10.28

TABEL 5. PERKEMBANGAN EKSPOR INDONESIA MENURUT KOMODITI DAN NEGARA TUJUAN

JENIS BARANG	BERAT BERSIH (KG)		PERUB %	NILAI FOB (US \$)		PERUB %
	JAN-AGT 2008	JAN-AGT 2009		JAN-AGT 2008	JAN-AGT 2009	
(1)	(2)	(3)	(4)	(5)	(6)	(7)
UNITED ARAB EMIRATES	77,299,085	109,789,665	42.03	81,581,735	88,058,371	7.94
QATAR	6,861,801	5,950,982	-13.27	7,906,727	5,753,111	-27.24
BAHRAIN	5,590,058	5,785,327	3.49	6,187,824	5,429,702	-12.25
CYPRUS	3,858,108	5,295,401	37.25	3,978,247	4,141,990	4.12
EGYPT	32,223,228	34,761,309	7.88	31,126,365	26,092,896	-16.17
LIBYAN ARAB JAMAHIRIYA	4,710,041	5,241,382	11.28	4,719,341	4,414,759	-6.45
MOROCCO	505,546	909,183	79.84	642,192	820,673	27.79
TUNISIA	1,657,389	1,157,127	-30.18	1,618,819	1,001,496	-38.13
ALGERIA	33,507	19,531	-41.71	39,959	16,877	-57.76
SUDAN	19,034,109	15,293,214	-19.65	17,241,106	11,657,515	-32.39
ERITREA	96,907	82,625	-14.74	92,755	77,667	-16.27
NAMIBIA	48	71,748	149,375.00	169	102,538	60,573.37
ETHIOPIA	329,410	1,305,608	296.35	433,518	771,566	77.98
TANZANIA, UNITED REPUBLIC OF	1,033,220	1,541,795	49.22	1,001,639	1,263,667	26.16
MADAGASCAR	3,206,665	1,553,789	-51.55	3,743,924	1,568,744	-58.10
SOMALIA	241,501	381,636	58.03	539,987	400,311	-25.87
KENYA	8,159,889	8,592,736	5.30	6,777,281	6,187,066	-8.71
REUNION	5,606,070	1,699,426	-69.69	4,982,319	1,762,389	-64.63
MOZAMBIQUE	1,128,624	869,322	-22.98	1,138,860	831,836	-26.96
EQUATORIAL GUINEA	94,335	74,264	-21.28	100,622	59,410	-40.96
TOGO	7,136,352	8,353,703	17.06	7,842,536	7,678,802	-2.09
GHANA	11,268,091	8,229,079	-26.97	10,404,715	6,378,182	-38.70
LIBERIA	398,201	538,129	35.14	449,098	449,267	0.04
GUINEA	3,018,791	1,810,587	-40.02	3,372,174	1,743,520	-48.30
ANGOLA	1,316,857	745,691	-43.37	1,350,613	706,560	-47.69
CONGO	2,868,258	1,784,735	-37.78	3,107,151	1,695,125	-45.44
CAMEROON	4,259,627	4,891,258	14.83	4,839,028	3,997,050	-17.40
NIGERIA	69,423,763	44,054,775	-36.54	63,905,441	31,108,037	-51.32
SIERRA LEONE	825,447	865,393	4.84	875,704	788,420	-9.97
GABON	376,142	447,568	18.99	474,671	477,116	0.52
COTE D'IVOIRE	1,705,160	2,828,850	65.90	1,765,676	2,399,782	35.91
SENEGAL	2,268,635	1,924,595	-15.17	2,459,620	1,613,686	-34.39
MAURITANIA	1,338,227	1,311,281	-2.01	1,542,249	1,345,607	-12.75
MALI	78,493	134,876	71.83	69,183	82,145	18.74
BENIN	2,675,962	3,691,607	37.95	2,775,169	3,367,964	21.36
BURKINA FASO	14,511	61,534	324.05	21,811	43,339	98.70
GUINEA BISSAU	18,549	0	-100.00	20,473	0	-100.00
GAMBIA	267,763	238,223	-11.03	291,942	208,909	-28.44
U.S. VIRGIN ISLANDS	34	0	-100.00	20	0	-100.00
SEYCHELLES	41,212	46,779	13.51	55,294	46,935	-15.12
UGANDA	485,303	403,713	-16.81	601,718	429,581	-28.61
NIGER	55,109	20,016	-63.68	65,759	32,062	-51.24
DJIBOUTI	20,859,506	16,308,772	-21.82	20,483,750	14,449,452	-29.46
SAO TOME AND PRINCIPE	14,967	37,098	147.87	14,500	27,968	92.88
SWAZILAND	0	60	-	0	825	-
SOUTH AFRICA	48,590,334	41,136,010	-15.34	39,505,318	28,974,191	-26.66
ZIMBABWE	20,175	199,298	887.85	31,398	99,650	217.38
ZAMBIA	19,510	12,111	-37.92	41,276	14,167	-65.68
MALAWI	235,570	162,524	-31.01	207,146	151,442	-26.89
COMOROS	112,655	54,607	-51.53	139,195	53,504	-61.56
MAURITIUS	12,701,924	11,473,352	-9.67	9,625,890	6,704,721	-30.35
RWANDA	99	0	-100.00	450	0	-100.00
VIRGIN ISLANDS (BRITISH)	483	88,232	18,167.49	1,768	45,650	2,482.01
AUSTRALIA	119,586,322	87,197,836	-27.08	125,614,175	83,355,699	-33.64
NEW ZEALAND	19,658,045	16,867,153	-14.20	18,020,838	16,118,842	-10.55
MICRONESIA, FEDERATED STATES	2,134	4,482	110.03	5,358	9,874	84.29
GUAM	88,495	466,646	427.31	147,881	439,664	197.31
PALAU	328	752	129.27	1,306	11,569	785.83
NEW CALEDONIA	1,313,202	1,340,455	2.08	1,578,392	1,279,977	-18.91
NORTHERN MARIANA ISLANDS	3,399	12	-99.65	5,119	40	-99.22
VANUATU	115,361	110,894	-3.87	152,315	121,441	-20.27
WALLIS AND FUTUNA ISLANDS	580	616	6.21	795	825	3.77
AMERICAN SAMOA	426	21,523	4,952.35	2,444	19,355	691.94
COOK ISLANDS	11,851	24,275	104.84	32,318	48,975	51.54
FIJI	2,541,502	1,454,999	-42.75	2,347,064	1,232,730	-47.48
KIRIBATI	13,208	6,415	-51.43	27,249	13,665	-49.85
SAMOA	44,831	65,504	46.11	50,205	58,331	16.19
SOLOMON ISLANDS	51,077	45,149	-11.61	94,093	102,849	9.31
TONGA	25,716	19,249	-25.15	32,746	15,359	-53.10
TUVALU	1,017	2,437	139.63	2,547	5,253	106.24
EAST TIMOR	475,735	1,419,960	198.48	458,035	1,242,517	171.27
UNITED STATES	185,671,084	168,963,103	-9.00	190,766,538	158,957,829	-16.67
CANADA	27,937,093	32,906,072	17.79	27,865,619	28,549,226	2.45
MEXICO	3,436,143	4,529,996	31.83	3,511,550	3,808,498	8.46

TABEL 5. PERKEMBANGAN EKSPOR INDONESIA MENURUT KOMODITI DAN NEGARA TUJUAN

JENIS BARANG	BERAT BERSIH (KG)		PERUB	NILAI FOB (US \$)		PERUB
	JAN-AGT 2008	JAN-AGT 2009	%	JAN-AGT 2008	JAN-AGT 2009	%
	(1)	(2)	(3)	(4)	(5)	(6)
GUATEMALA	1,032,309	2,852,020	176.28	888,708	2,070,954	133.03
HONDURAS	107,087	1,286,395	1,101.26	108,923	896,987	723.51
NICARAGUA	1,766,702	1,677,463	-5.05	1,541,569	1,192,036	-22.67
PANAMA	850,073	2,880,839	238.89	883,953	2,410,696	172.72
CUBA	6,838,347	2,423,260	-64.56	5,923,412	2,247,888	-62.05
SURINAME	270,718	431,877	59.53	278,980	439,877	57.67
CHILE	1,128,144	2,742,174	143.07	1,388,173	2,801,372	101.80
VENEZUELA	1,785,511	3,190,810	78.71	1,885,805	2,569,677	36.26
ARGENTINA	2,279,917	975,570	-57.21	2,364,397	1,232,664	-47.87
BRAZIL	33,872,656	32,658,222	-3.59	29,993,774	24,030,908	-19.88
COLOMBIA	3,302,909	2,129,635	-35.52	3,899,343	2,297,550	-41.08
BOLIVIA	51,307	409,850	698.82	83,549	278,688	233.56
URUGUAY	288,817	415,881	43.99	298,627	368,751	23.48
PARAGUAY	1,068,350	491,393	-54.00	1,159,079	419,896	-63.77
ECUADOR	4,788,777	5,029,662	5.03	5,311,709	4,406,601	-17.04
PERU	8,187,241	7,714,400	-5.78	8,649,606	6,979,438	-19.31
GUYANA	133,888	720,745	438.32	118,826	457,500	285.02
TRINIDAD AND TOBAGO	903,144	699,099	-22.59	818,406	540,814	-33.92
BAHAMAS	24,697	11,407	-53.81	21,521	12,493	-41.95
JAMAICA	1,021,503	732,162	-28.33	1,103,862	677,018	-38.67
PUERTO RICO	986,866	3,271,059	231.46	921,668	2,465,286	167.48
BELIZE	65,748	7,572	-88.48	67,602	13,675	-79.77
DOMINICAN REPUBLIC	3,401,969	2,357,428	-30.70	3,229,391	1,737,427	-46.20
EL SALVADOR	1,607,305	2,235,499	39.08	1,565,449	1,635,761	4.49
COSTA RICA	4,678,793	6,267,865	33.96	4,190,447	4,397,731	4.95
HAITI	50,804	81,634	60.68	35,054	84,114	139.96
BARBADOS	62,267	47,132	-24.31	64,886	49,455	-23.78
ARUBA	66	0	-100.00	1,900	0	-100.00
BERMUDA	407	605	48.65	2,285	2,126	-6.96
CAPE VERDE	55,646	55,647	0.00	51,409	46,486	-9.58
CAYMAN ISLANDS	0	3	-	0	200	-
DOMINICA	214,920	430,963	100.52	198,788	312,020	56.96
FRENCH GUIANA	1,789	37,623	2,003.02	5,021	30,318	503.82
FRENCH POLYNESIA	1,013,683	1,259,133	24.21	1,206,733	1,238,402	2.62
GREENLAND	4,221	0	-100.00	11,773	0	-100.00
GRENADA	1,043	0	-100.00	6,041	0	-100.00
MARTINIQUE	95,982	328,484	242.24	91,137	291,198	219.52
NETHERLANDS ANTILLES	55,383	96,339	73.95	63,561	96,926	52.49
SAINT LUCIA	626	0	-100.00	3,193	0	-100.00
TURKS AND CAICOS ISLANDS	0	592	-	0	2,118	-
GAUDELLOUPE	340,465	237,924	-30.12	344,413	203,850	-40.81
SAINT KITTS AND NEVIS	1,750	487	-72.17	563	678	20.43
UNITED KINGDOM	20,016,776	28,256,116	41.16	25,004,054	27,898,743	11.58
NETHERLANDS	3,821,344	10,709,064	180.24	7,599,092	10,914,588	43.63
FRANCE	4,254,244	3,668,284	-13.77	6,213,165	4,521,830	-27.22
GERMANY, FED. REP. OF	4,273,302	9,326,306	118.25	9,297,104	12,154,069	30.73
AUSTRIA	6,075	443,097	7,193.78	13,123	315,227	2,302.10
BELGIUM	35,671,833	36,290,708	1.73	38,035,111	30,904,370	-18.75
SWITZERLAND	22,173	21,267	-4.09	84,911	69,204	-18.50
LUXEMBOURG	400	1	-99.75	870	1	-99.89
DENMARK	554,254	728,906	31.51	1,582,302	1,619,917	2.38
NORWAY	317,601	316,964	-0.20	706,066	762,820	8.04
SWEDEN	1,265,136	578,830	-54.25	2,194,060	1,401,623	-36.12
FINLAND	575,422	329,234	-42.78	976,230	532,220	-45.48
IRELAND	829,481	1,271,578	53.30	1,254,188	1,670,671	33.21
ITALY	23,428,597	43,848,598	87.16	22,361,446	33,892,891	51.57
SPAIN	17,492,363	22,052,673	26.07	18,666,921	21,252,064	13.85
PORTUGAL	3,510,563	2,626,842	-25.17	3,156,636	2,535,151	-19.69
GREECE	16,045,403	22,877,943	42.58	15,775,609	17,852,877	13.17
LIECHTENSTEIN	0	62	-	0	3,063	-
DEMOCRATIC REPUBLIC OF THE C	2,463,574	2,494,250	1.25	2,511,776	2,612,716	4.02
HUNGARY	30,440	2,489,624	8,078.79	37,654	1,603,206	4,157.73
POLAND	740,171	1,146,864	54.95	1,132,157	1,106,966	-2.23
ROMANIA	2,534,188	5,008,052	97.62	2,514,882	4,155,043	65.22
BULGARIA	472,751	1,644,869	247.94	495,277	1,132,702	128.70
YUGOSLAVIA	234,913	667,022	183.94	256,728	467,006	81.91
ALBANIA	586,477	1,782,311	203.90	694,695	1,463,084	110.61
ARMENIA	35,098	125,676	258.07	42,279	107,000	153.08
KAZAKHSTAN	336,659	62,702	-81.38	287,077	39,959	-86.08
UKRAINE	4,600,849	3,396,431	-26.18	5,008,921	3,016,100	-39.79
UZBEKISTAN	0	15,089	-	0	15,725	-
LITHUANIA	574,498	441,024	-23.23	855,375	593,004	-30.67
LATVIA	328,634	99,057	-69.86	375,226	116,972	-68.83
ESTONIA	148,976	336,637	125.97	266,927	461,694	72.97

TABEL 5. PERKEMBANGAN EKSPOR INDONESIA MENURUT KOMODITI DAN NEGARA TUJUAN

JENIS BARANG	BERAT BERSIH (KG)		PERUB	NILAI FOB (US \$)		PERUB
	JAN-AGT 2008	JAN-AGT 2009	%	JAN-AGT 2008	JAN-AGT 2009	%
	(1)	(2)	(3)	(4)	(5)	(6)
GEORGIA	1,921,104	3,293,775	71.45	1,925,107	2,823,716	46.68
CROATIA	464,832	2,345,225	404.53	489,446	1,704,364	248.22
BOSNIA AND HERZEGOVINA	982,773	461,913	-53.00	964,067	258,937	-73.14
MALTA	450,657	889,189	97.31	489,279	764,132	56.18
SLOVAKIA	190	252,030	132,547.37	30,567	203,409	565.45
SLOVENIA	62,985	2,889,044	4,486.88	154,502	1,858,266	1,102.75
CZECH REPUBLIC	7,741	553,686	7,052.64	23,021	366,158	1,490.54
RUSSIA FEDERATION	11,921,543	5,135,024	-56.93	13,398,840	5,526,131	-58.76
<b>-GLISEROL DAN LARUTAN ALKALI</b>	<b>37,795,196</b>	<b>27,759,733</b>	<b>-26.55</b>	<b>18,266,981</b>	<b>4,803,205</b>	<b>-73.71</b>
JAPAN	2,265,307	2,739,395	20.93	1,369,896	481,186	-64.87
KOREA, REPUBLIC OF	18,000	0	-100.00	36,000	0	-100.00
CHINA	10,357,720	20,503,090	97.95	3,931,264	2,783,489	-29.20
SINGAPORE	100	6	-94.00	22	9	-59.09
PHILIPPINES	208,070	461,950	122.02	356,554	245,628	-31.11
MALAYSIA	17,300,000	760,000	-95.61	7,450,000	125,000	-98.32
INDIA	3,499,960	1,800,020	-48.57	2,018,020	426,647	-78.86
IRAN (ISLAMIC REPUBLIC OF)	108,000	0	-100.00	45,360	0	-100.00
SAUDI ARABIA	200,000	100,000	-50.00	348,000	38,500	-88.94
YEMEN	96,000	0	-100.00	144,745	0	-100.00
SYRIA ARAB REPUBLIC	95,000	0	-100.00	165,300	0	-100.00
UNITED ARAB EMIRATES	20,000	20,000	0.00	34,060	9,900	-70.93
EGYPT	247,000	220,000	-10.93	429,780	97,000	-77.43
SUDAN	340,000	0	-100.00	380,400	0	-100.00
ETHIOPIA	0	20,900	-	0	16,302	-
MOZAMBIQUE	0	44,000	-	0	28,600	-
CAMEROON	0	20,000	-	0	8,400	-
AUSTRALIA	0	76	-	0	60	-
NEW ZEALAND	0	20,000	-	0	9,300	-
UNITED STATES	0	1,003,289	-	0	500,658	-
CANADA	20,000	47,007	135.04	33,400	32,526	-2.62
VENEZUELA	20,000	0	-100.00	24,000	0	-100.00
NETHERLANDS	3,000,039	0	-100.00	1,500,180	0	-100.00
<b>-MARGARIN DAN LEMAK LAINNYA</b>	<b>322,989,396</b>	<b>218,776,956</b>	<b>-32.26</b>	<b>362,024,466</b>	<b>162,738,220</b>	<b>-55.05</b>
JAPAN	425,492	1,164,147	173.60	605,819	1,061,288	75.18
HONG KONG	3,780,801	3,925,972	3.84	3,679,924	2,339,386	-36.43
KOREA, REPUBLIC OF	53,400	1,482,148	2,675.56	84,192	1,112,810	1,221.75
TAIWAN	544,937	1,563,099	186.84	676,790	1,199,882	77.29
CHINA	70,042,829	29,239,900	-58.25	69,598,991	19,245,986	-72.35
PAPUA NEW GUINEA	550,690	678,048	23.13	612,814	490,672	-19.93
THAILAND	1,168,200	2,111,083	80.71	1,650,309	1,655,496	0.31
SINGAPORE	4,005,010	10,971,167	173.94	4,912,381	9,600,027	95.43
PHILIPPINES	5,401,638	5,275,714	-2.33	6,243,366	3,846,902	-38.38
MALAYSIA	3,928,022	1,364,963	-65.25	4,943,104	1,229,694	-75.12
MYANMAR (FORM. BURMA)	475,048	961,378	102.37	585,548	705,061	20.41
CAMBODIA	21,960	21,960	0.00	23,973	16,348	-31.81
VIET NAM	13,980,774	3,019,532	-78.40	14,616,604	2,847,210	-80.52
MALDIVES	13,838	15,584	12.62	21,255	15,092	-29.00
INDIA	686,944	907,078	32.05	990,441	837,195	-15.47
PAKISTAN	2,454,942	957,360	-61.00	2,761,971	707,580	-74.38
BANGLADESH	20,235	43,800	116.46	24,404	26,046	6.73
SRI LANKA	8,301,486	6,959,238	-16.17	8,252,809	4,259,986	-48.38
AFGHANISTAN	670,999	38,027	-94.33	881,367	29,477	-96.66
IRAQ	73,939,112	5,294,549	-92.84	81,211,784	3,989,820	-95.09
IRAN (ISLAMIC REPUBLIC OF)	2,083,027	4,877,408	134.15	2,679,395	3,787,791	41.37
SAUDI ARABIA	4,147,380	5,376,287	29.63	4,588,495	3,659,805	-20.24
ISRAEL	0	86,880	-	0	58,058	-
KUWAIT	264,000	180,250	-31.72	314,655	193,522	-38.50
JORDAN	20,000	166,688	733.44	24,678	108,811	340.92
LEBANON	1,120,147	985,763	-12.00	1,592,345	760,587	-52.23
YEMEN	40,800	80,000	96.08	40,420	50,000	23.70
OMAN	509,508	532,000	4.41	674,480	423,857	-37.16
SYRIA ARAB REPUBLIC	1,515,860	1,861,306	22.79	2,088,078	1,570,146	-24.80
TURKEY	6,293,684	3,300,000	-47.57	7,835,186	2,773,332	-64.60
UNITED ARAB EMIRATES	859,321	666,326	-22.46	1,154,253	514,178	-55.45
QATAR	20,100	38,160	89.85	21,044	25,377	20.59
BAHRAIN	59,435	0	-100.00	65,565	0	-100.00
EGYPT	5,053,150	9,351,048	85.05	6,393,423	7,274,077	13.77
MOROCCO	281,850	1,016,699	260.72	393,974	800,985	103.31
ALGERIA	14,527,829	14,650,404	0.84	17,062,430	9,996,198	-41.41
SUDAN	2,025,533	2,172,200	7.24	2,325,059	1,498,276	-35.56
NAMIBIA	18,460	55,380	200.00	20,583	35,721	73.55
ETHIOPIA	504,000	463,200	-8.10	667,860	326,964	-51.04

TABEL 5. PERKEMBANGAN EKSPOR INDONESIA MENURUT KOMODITI DAN NEGARA TUJUAN

JENIS BARANG	BERAT BERSIH (KG)		PERUB	NILAI FOB (US \$)		PERUB
	JAN-AGT 2008	JAN-AGT 2009	%	JAN-AGT 2008	JAN-AGT 2009	%
	(1)	(2)	(3)	(4)	(5)	(6)
TANZANIA, UNITED REPUBLIC OF	573,000	239,811	-58.15	573,200	170,645	-70.23
MADAGASCAR	0	62,363	-	0	40,370	-
KENYA	110,400	122,400	10.87	105,736	71,950	-31.95
MOZAMBIQUE	3,126,835	982,405	-68.58	3,337,884	695,151	-79.17
TOGO	643,930	839,439	30.36	633,313	546,313	-13.74
GHANA	3,000,644	4,742,187	58.04	3,085,002	3,451,281	11.87
LIBERIA	292,128	343,798	17.69	305,976	257,655	-15.79
ANGOLA	2,394,108	4,300,326	79.62	2,578,493	2,941,516	14.08
CONGO	673,057	926,995	37.73	722,920	619,072	-14.37
CAMEROON	1,125,580	922,098	-18.08	1,343,343	624,233	-53.53
NIGERIA	14,972,535	15,862,364	5.94	16,534,641	10,805,730	-34.65
SIERRA LEONE	297,138	179,631	-39.55	289,992	122,095	-57.90
GABON	19,224	0	-100.00	18,818	0	-100.00
COTE D'IVOIRE	232,000	0	-100.00	282,174	0	-100.00
SENEGAL	0	66,000	-	0	54,984	-
BENIN	6,238,886	2,604,750	-58.25	6,383,226	1,683,914	-73.62
GUINEA BISSAU	47,918	0	-100.00	52,687	0	-100.00
GAMBIA	33,923	31,680	-6.61	33,716	22,493	-33.29
NIGER	282,533	0	-100.00	310,664	0	-100.00
CHAD	204,149	0	-100.00	191,072	0	-100.00
DJIBOUTI	1,195,160	470,511	-60.63	1,323,322	326,673	-75.31
SAO TOME AND PRINCIPE	200,197	182,000	-9.09	211,276	137,540	-34.90
SOUTH AFRICA	2,263,069	2,667,136	17.85	3,332,016	2,454,056	-26.35
MALAWI	162,245	162,000	-0.15	192,495	121,217	-37.03
MAURITIUS	17,530	16,900	-3.59	18,905	11,154	-41.00
VIRGIN ISLANDS (BRITISH)	41,400	0	-100.00	41,400	0	-100.00
AUSTRALIA	2,717,685	2,647,557	-2.58	3,193,416	1,862,076	-41.69
NEW ZEALAND	2,910,640	3,108,708	6.80	3,492,160	2,147,710	-38.50
VANUATU	0	782	-	0	1,423	-
FIJI	63,200	84,400	33.54	73,923	59,097	-20.06
KIRIBATI	10,296	10,296	0.00	18,533	13,385	-27.78
SAMOA	0	454	-	0	518	-
SOLOMON ISLANDS	107,688	67,253	-37.55	130,221	82,714	-36.48
EAST TIMOR	307,786	375,247	21.92	319,033	379,530	18.96
UNITED STATES	228,260	35,020	-84.66	448,235	98,127	-78.11
CANADA	40,975	393	-99.04	43,032	1,300	-96.98
NICARAGUA	0	44,000	-	0	27,319	-
CUBA	19,335	20,000	3.44	21,913	14,080	-35.75
SURINAME	0	86,328	-	0	81,580	-
ARGENTINA	17,575	0	-100.00	23,684	0	-100.00
BRAZIL	110,000	22,500	-79.55	182,145	24,795	-86.39
GUYANA	42,000	0	-100.00	50,400	0	-100.00
TRINIDAD AND TOBAGO	360,365	440,443	22.22	446,108	318,191	-28.67
JAMAICA	984,251	2,146,322	118.07	1,033,711	1,334,163	29.07
HAITI	0	58,500	-	0	45,045	-
BARBADOS	240,252	580,609	141.67	294,712	418,731	42.08
CAPE VERDE	0	33,038	-	0	23,770	-
MARTINIQUE	16,926	16,918	-0.05	18,590	10,225	-45.00
NETHERLANDS	562,753	15,276	-97.29	1,149,824	18,504	-98.39
GERMANY, FED. REP. OF	220,003	1	-100.00	249,659	1	-100.00
SWITZERLAND	30	0	-100.00	76	0	-100.00
DENMARK	3,521,360	15,548,038	341.54	4,490,102	7,905,605	76.07
SWEDEN	30,850	0	-100.00	43,103	0	-100.00
ITALY	749,999	549,941	-26.67	987,250	387,210	-60.78
SPAIN	0	200	-	0	170	-
PORTUGAL	5,713	0	-100.00	6,136	0	-100.00
GREECE	1,060,202	1,029,155	-2.93	1,378,923	899,427	-34.77
DEMOCRATIC REPUBLIC OF THE C	1,063,582	811,500	-23.70	1,130,731	544,063	-51.88
HUNGARY	0	314,499	-	0	248,971	-
ROMANIA	2,947,239	2,733,498	-7.25	3,796,899	2,414,166	-36.42
BULGARIA	2,959,099	4,108,278	38.84	3,491,967	3,226,418	-7.60
ALBANIA	66,000	22,000	-66.67	85,776	17,400	-79.71
KAZAKHSTAN	458,470	320,300	-30.14	651,789	324,859	-50.16
TAJIKISTAN	61,920	0	-100.00	73,069	0	-100.00
TURKMENISTAN	321,499	62,481	-80.57	416,508	65,029	-84.39
UKRAINE	5,717,022	8,295,622	45.10	8,574,767	8,685,589	1.29
UZBEKISTAN	330,080	72,314	-78.09	392,092	54,375	-86.13
LITHUANIA	66,900	42,000	-37.22	84,506	51,598	-38.94
LATVIA	283,098	360,266	27.26	389,597	314,988	-19.15
ESTONIA	304,640	174,080	-42.86	550,942	283,011	-48.63
GEORGIA	22,199	81,999	269.38	27,079	69,290	155.88
CROATIA	20,000	63,040	215.20	25,200	53,624	112.79
SLOVENIA	224,000	583,301	160.40	266,619	418,392	56.93
RUSSIA FEDERATION	25,857,474	16,230,859	-37.23	31,749,996	15,580,066	-50.93

TABEL 5. PERKEMBANGAN EKSPOR INDONESIA MENURUT KOMODITI DAN NEGARA TUJUAN

JENIS BARANG	BERAT BERSIH (KG)		PERUB	NILAI FOB (US \$)		PERUB
	JAN-AGT 2008	JAN-AGT 2009	%	JAN-AGT 2008	JAN-AGT 2009	%
	(1)	(2)	(3)	(4)	(5)	(6)
<b>-SABUN MANDI DAN CUCI</b>	<b>354,478,130</b>	<b>362,271,751</b>	<b>2.20</b>	<b>380,044,188</b>	<b>349,290,948</b>	<b>-8.09</b>
JAPAN	7,392,823	7,267,117	-1.70	8,608,722	7,540,802	-12.41
HONG KONG	2,116,065	2,447,624	15.67	2,850,229	3,286,669	15.31
KOREA, DEMOCRATIC PEOPLE'S R	95,804	733,608	665.74	139,756	628,624	349.80
KOREA, REPUBLIC OF	4,193,879	2,690,207	-35.85	5,504,755	3,109,047	-43.52
TAIWAN	4,941,548	4,325,620	-12.46	6,798,310	4,646,668	-31.65
CHINA	14,639,063	16,886,098	15.35	13,845,037	13,406,304	-3.17
MONGOLIA	431,561	952,367	120.68	468,740	751,149	60.25
PAPUA NEW GUINEA	6,493,149	7,684,301	18.34	6,032,980	5,282,861	-12.43
THAILAND	6,684,801	4,132,367	-38.18	8,813,111	5,837,536	-33.76
SINGAPORE	12,523,710	10,356,619	-17.30	18,174,941	13,020,764	-28.36
PHILIPPINES	9,306,833	12,934,217	38.98	10,341,208	11,614,454	12.31
MALAYSIA	43,131,058	41,762,149	-3.17	43,405,423	40,644,856	-6.36
MYANMAR (FORM. BURMA)	2,650,071	5,949,232	124.49	3,024,461	4,801,066	58.74
CAMBODIA	51,465	68,085	32.29	78,823	81,651	3.59
BRUNEI DARUSSALAM	825,514	772,077	-6.47	1,012,558	920,240	-9.12
NEPAL	14,976	1,368	-90.87	15,900	1,545	-90.28
VIET NAM	3,146,409	4,606,992	46.42	4,494,670	5,534,062	23.12
MALDIVES	963,289	1,506,468	56.39	1,227,064	1,705,305	38.97
INDIA	9,475,374	9,259,102	-2.28	11,257,931	8,543,533	-24.11
PAKISTAN	6,243,139	3,856,951	-38.22	8,775,216	4,880,675	-44.38
BANGLADESH	227,396	279,352	22.85	378,629	494,230	30.53
SRI LANKA	218,758	156,410	-28.50	392,807	268,316	-31.69
AFGHANISTAN	441,375	240,591	-45.49	663,334	316,912	-52.22
IRAQ	5,454,244	3,969,524	-27.22	6,550,490	4,771,170	-27.16
IRAN (ISLAMIC REPUBLIC OF)	1,200,328	1,106,503	-7.82	1,236,616	1,565,699	26.61
SAUDI ARABIA	1,120,505	2,125,958	89.73	1,581,747	2,823,894	78.53
ISRAEL	110,089	75,723	-31.22	158,529	105,732	-33.30
KUWAIT	229,638	232,465	1.23	318,869	309,303	-3.00
JORDAN	291,463	885,640	203.86	425,433	1,298,984	205.33
LEBANON	207,695	274,099	31.97	342,755	450,368	31.40
YEMEN	2,720,641	2,838,912	4.35	4,055,196	3,516,868	-13.28
OMAN	285,297	78,039	-72.65	226,645	106,539	-52.99
SYRIA ARAB REPUBLIC	11,988	192,368	1,504.67	19,055	178,705	837.84
TURKEY	37,760	50,172	32.87	54,452	91,742	68.48
UNITED ARAB EMIRATES	13,289,233	16,220,541	22.06	17,790,622	20,176,957	13.41
QATAR	200	51,596	25,698.00	2,613	66,804	2,456.60
BAHRAIN	0	11,520	-	0	13,900	-
CYPRUS	8,561	43,133	403.83	25,630	96,650	277.10
EGYPT	3,217,148	9,700,910	201.54	3,941,165	9,771,646	147.94
LIBYAN ARAB JAMAHIRIYA	2,333,605	3,281,392	40.61	2,151,857	3,297,781	53.25
MOROCCO	0	29,449	-	0	35,171	-
TUNISIA	39,999	20,000	-50.00	26,500	14,920	-43.70
ALGERIA	1,610,319	2,272,267	41.11	1,409,335	1,426,652	1.23
SUDAN	4,479,585	1,589,425	-64.52	4,484,787	942,010	-79.00
ERITREA	2,919,383	547,207	-81.26	2,836,173	365,720	-87.11
NAMIBIA	3,946,527	2,802,127	-29.00	4,573,791	3,455,999	-24.44
ETHIOPIA	6,473,469	2,116,511	-67.30	5,168,706	1,955,269	-62.17
TANZANIA, UNITED REPUBLIC OF	986,407	1,704,146	72.76	1,484,184	2,121,330	42.93
MADAGASCAR	4,921,059	4,005,457	-18.61	3,926,847	3,360,954	-14.41
SOMALIA	709,593	93,987	-86.75	339,825	81,856	-75.91
KENYA	504,327	471,176	-6.57	561,800	414,184	-26.28
REUNION	326	2	-99.39	736	3	-99.59
MOZAMBIQUE	6,219,044	7,003,248	12.61	5,456,830	5,064,997	-7.18
EQUATORIAL GUINEA	400,215	472,651	18.10	437,874	509,011	16.25
TOGO	9,745,965	8,601,056	-11.75	10,695,434	8,349,150	-21.94
GHANA	21,551,264	15,883,713	-26.30	20,314,822	11,819,475	-41.82
LIBERIA	1,532,905	1,796,153	17.17	1,583,992	1,483,958	-6.32
GUINEA	3,669,851	2,283,052	-37.79	2,805,581	1,621,402	-42.21
ANGOLA	18,383,616	19,900,493	8.25	17,885,220	17,652,788	-1.30
CONGO	2,647,077	2,783,351	5.15	2,293,124	2,217,952	-3.28
CAMEROON	3,865,576	5,754,866	48.87	3,728,311	5,291,548	41.93
NIGERIA	4,954,056	6,146,404	24.07	4,862,195	6,177,152	27.04
SIERRA LEONE	3,011,291	2,123,484	-29.48	3,277,203	2,126,388	-35.12
GABON	613,895	1,124,958	83.25	598,661	1,105,593	84.68
COTE D'IVOIRE	916,961	1,136,055	23.89	1,027,228	1,024,676	-0.25
SENEGAL	904,623	1,770,193	95.68	875,093	1,749,031	99.87
MAURITANIA	3,028,200	3,508,860	15.87	3,261,425	3,461,607	6.14
MALI	966,075	1,815,864	87.96	854,065	1,716,752	101.01
BENIN	16,766,997	18,290,417	9.09	20,333,268	20,272,733	-0.30
BURKINA FASO	1,042,043	867,628	-16.74	1,054,033	943,861	-10.45
GUINEA BISSAU	229,707	65,640	-71.42	187,136	53,791	-71.26
GAMBIA	177,641	419,317	136.05	199,548	329,104	64.92

TABEL 5. PERKEMBANGAN EKSPOR INDONESIA MENURUT KOMODITI DAN NEGARA TUJUAN

JENIS BARANG	BERAT BERSIH (KG)		PERUB	NILAI FOB (US \$)		PERUB
	JAN-AGT 2008	JAN-AGT 2009	%	JAN-AGT 2008	JAN-AGT 2009	%
	(1)	(2)	(3)	(4)	(5)	(6)
SEYCHELLES	150,440	100,128	-33.44	199,003	105,662	-46.90
UGANDA	35,884	3,387	-90.56	49,200	2,821	-94.27
CENTRAL AFRICAN REPUBLIC	23,976	100,781	320.34	32,607	110,440	238.70
NIGER	35,467	149,299	320.95	40,087	180,810	351.04
CHAD	133,138	205,942	54.68	145,940	162,118	11.09
DJIBOUTI	14,094,769	12,348,492	-12.39	11,409,868	9,503,883	-16.70
SAO TOME AND PRINCIPE	88,856	52,526	-40.89	85,197	58,890	-30.88
SOUTH AFRICA	1,954,935	5,261,131	169.12	2,097,257	5,040,216	140.32
ZIMBABWE	14,968	18,104	20.95	18,848	37,527	99.10
ZAMBIA	0	20,519	-	0	26,258	-
MALAWI	9,613,000	8,477,500	-11.81	5,900,551	4,350,642	-26.27
COMOROS	200,238	106,950	-46.59	204,483	110,823	-45.80
BURUNDI	0	36,864	-	0	53,115	-
MAURITIUS	942,238	1,780,675	88.98	1,029,892	1,579,844	53.40
RWANDA	198,144	173,376	-12.50	314,760	248,325	-21.11
AUSTRALIA	2,956,549	4,092,347	38.42	4,191,334	4,890,981	16.69
NEW ZEALAND	100,635	257,264	155.64	251,868	326,560	29.66
MICRONESIA, FEDERATED STATES	168,541	167,035	-0.89	176,381	173,607	-1.57
GUAM	1,409	1,225	-13.06	2,019	8,077	300.05
PALAU	114	956	738.60	544	16,868	3,000.74
NEW CALEDONIA	14,103	41,907	197.15	20,176	58,652	190.70
NORTHERN MARIANA ISLANDS	1	3,512	351,100.00	2	9,834	491,600.00
SAINT VINCENT AND THE GRENAD	0	8,754	-	0	9,941	-
VANUATU	192,417	195,403	1.55	158,524	173,163	9.23
WALLIS AND FUTUNA ISLANDS	4,187	2,996	-28.45	11,620	8,933	-23.12
AMERICAN SAMOA	10,942	11,383	4.03	22,095	17,169	-22.29
COOK ISLANDS	44,652	67,465	51.09	38,490	68,541	78.07
FIJI	3,606,387	3,519,982	-2.40	3,551,879	2,590,345	-27.07
KIRIBATI	177,928	394,342	121.63	188,369	446,365	136.96
MARSHALL ISLANDS	32,640	0	-100.00	29,835	0	-100.00
SAMOA	653,250	474,905	-27.30	736,865	497,815	-32.44
SOLOMON ISLANDS	344,420	424,226	23.17	402,535	475,729	18.18
TONGA	96,501	89,363	-7.40	142,507	128,597	-9.76
TUVALU	29,055	26,412	-9.10	30,944	23,566	-23.84
EAST TIMOR	2,103,323	1,901,053	-9.62	996,631	1,940,784	94.73
UNITED STATES	1,446,470	1,737,985	20.15	2,077,400	2,002,094	-3.63
CANADA	48,120	70,001	45.47	90,953	118,415	30.19
MEXICO	44,999	73,566	63.48	100,099	137,765	37.63
GUATEMALA	103,153	100,740	-2.34	111,626	128,697	15.29
HONDURAS	0	16,632	-	0	19,470	-
NICARAGUA	0	14,688	-	0	16,215	-
PANAMA	1,526,035	921,608	-39.61	1,901,671	1,065,137	-43.99
CUBA	0	54,063	-	0	52,574	-
SURINAME	267,969	491,650	83.47	605,866	807,782	33.33
CHILE	1,110,668	1,031,027	-7.17	1,071,578	1,271,858	18.69
BRAZIL	17,000	0	-100.00	25,285	0	-100.00
COLOMBIA	1,058,560	2,691,203	154.23	1,041,701	1,730,301	66.10
BOLIVIA	882,548	294,604	-66.62	901,162	351,393	-61.01
URUGUAY	14,000	42,000	200.00	33,904	94,053	177.41
PERU	73,212	141,011	92.61	94,460	181,811	92.47
TRINIDAD AND TOBAGO	158,380	134,271	-15.22	141,091	139,149	-1.38
JAMAICA	418,347	588,248	40.61	407,270	326,425	-19.85
BELIZE	3,525	28,558	710.16	17,215	33,202	92.87
DOMINICAN REPUBLIC	85,550	98,357	14.97	115,357	116,339	0.85
EL SALVADOR	24,570	85,751	249.01	32,223	101,499	214.99
COSTA RICA	43,930	69,368	57.91	62,103	90,578	45.85
HAITI	2,978,404	4,916,657	65.08	3,628,392	4,998,228	37.75
BARBADOS	43,075	41,108	-4.57	47,927	55,484	15.77
BERMUDA	13	216	1,561.54	62	740	1,093.55
CAPE VERDE	92,146	39,997	-56.59	86,433	21,963	-74.59
DOMINICA	25,920	18,930	-26.97	36,000	20,713	-42.46
FRENCH POLYNESIA	20,123	83,933	317.10	18,658	50,991	173.29
MARTINIQUE	0	20,648	-	0	13,452	-
NETHERLANDS ANTILLES	166,217	38,848	-76.63	199,437	45,304	-77.28
GUADELOUPE	0	20,880	-	0	8,352	-
SAINT KITTS AND NEVIS	0	285	-	0	637	-
UNITED KINGDOM	428,062	160,577	-62.49	616,421	332,884	-46.00
NETHERLANDS	441,415	718,770	62.83	707,890	909,853	28.53
FRANCE	155,781	358,012	129.82	152,527	276,487	81.27
GERMANY, FED. REP. OF	114,785	22,675	-80.25	115,198	37,305	-67.62
AUSTRIA	144,000	216,002	50.00	202,600	269,072	32.81
BELGIUM	328,725	424,347	29.09	343,024	300,212	-12.48
SWITZERLAND	900	639	-29.00	6,457	3,206	-50.35
DENMARK	17,973	516	-97.13	34,655	3,732	-89.23

TABEL 5. PERKEMBANGAN EKSPOR INDONESIA MENURUT KOMODITI DAN NEGARA TUJUAN

JENIS BARANG	BERAT BERSIH (KG)		PERUB	NILAI FOB (US \$)		PERUB
	JAN-AGT 2008	JAN-AGT 2009	%	JAN-AGT 2008	JAN-AGT 2009	%
	(1)	(2)	(3)	(4)	(5)	(6)
NORWAY	100	0	-100.00	2,884	0	-100.00
SWEDEN	190,220	11,408	-94.00	244,478	12,924	-94.71
ITALY	448,989	316,017	-29.62	468,692	232,842	-50.32
SPAIN	258,336	571,892	121.38	541,782	707,032	30.50
PORTUGAL	32,780	144,115	339.64	31,161	154,259	395.04
MONTSERRAT	0	454	-	0	649	-
GREECE	92,522	54,849	-40.72	165,663	125,225	-24.41
DEMOCRATIC REPUBLIC OF THE C	6,592,198	5,536,006	-16.02	6,659,619	3,964,996	-40.46
HUNGARY	0	45	-	0	242	-
POLAND	544,011	590,000	8.45	520,423	481,679	-7.44
ROMANIA	73,562	48,349	-34.27	82,543	46,633	-43.50
BULGARIA	117,705	127,425	8.26	160,502	153,015	-4.66
YUGOSLAVIA	12,957	36	-99.72	23,154	137	-99.41
ALBANIA	13,701	0	-100.00	18,528	0	-100.00
TURKMENISTAN	507	0	-100.00	1,785	0	-100.00
UKRAINE	1,360,000	20,000	-98.53	1,365,920	13,180	-99.04
UZBEKISTAN	51,999	527,497	914.44	40,300	254,500	531.51
LITHUANIA	30	0	-100.00	189	0	-100.00
LATVIA	20,589	0	-100.00	24,409	0	-100.00
GEORGIA	0	63,584	-	0	41,844	-
CROATIA	1	36,721	3,672,000.00	4	36,094	902,250.00
MALTA	47,776	162	-99.66	79,874	599	-99.25
SLOVENIA	0	203,749	-	0	97,425	-
RUSSIA FEDERATION	368,014	328,293	-10.79	375,316	292,352	-22.11
<b>-BAHAN CELUP ORGANIK SINTETII</b>	<b>22,629,880</b>	<b>13,666,242</b>	<b>-39.61</b>	<b>104,097,822</b>	<b>64,135,723</b>	<b>-38.39</b>
JAPAN	3,347,960	1,163,441	-65.25	15,504,916	4,269,550	-72.46
HONG KONG	1,625,198	745,662	-54.12	8,163,919	3,613,807	-55.73
KOREA, REPUBLIC OF	783,531	437,408	-44.17	3,438,138	2,011,080	-41.51
TAIWAN	894,286	651,473	-27.15	4,776,139	3,706,293	-22.40
CHINA	3,543,359	3,007,655	-15.12	11,028,548	7,845,985	-28.86
THAILAND	326,713	345,173	5.65	1,150,634	1,123,554	-2.35
SINGAPORE	3,729,609	1,601,528	-57.06	21,712,755	11,767,417	-45.80
PHILIPPINES	62,789	80,558	28.30	139,252	190,640	36.90
MALAYSIA	160,649	164,202	2.21	610,000	601,839	-1.34
NEPAL	0	17,998	-	0	17,144	-
VIET NAM	208,417	55,994	-73.13	788,813	448,849	-43.10
INDIA	90,744	62,375	-31.26	474,108	289,154	-39.01
PAKISTAN	243,281	326,525	34.22	939,408	1,039,803	10.69
BANGLADESH	440,409	640,431	45.42	1,326,817	1,664,070	25.42
SRI LANKA	27,731	82,860	198.80	142,396	463,754	225.68
IRAN (ISLAMIC REPUBLIC OF)	17,546	8,472	-51.72	32,269	39,574	22.64
SAUDI ARABIA	4,498	0	-100.00	4,506	0	-100.00
ISRAEL	1,000	1,000	0.00	2,280	5,110	124.12
JORDAN	23,193	16,798	-27.57	89,795	56,015	-37.62
TURKEY	520,890	904,274	73.60	2,882,072	4,655,350	61.53
UNITED ARAB EMIRATES	1,000	0	-100.00	4,536	0	-100.00
EGYPT	9,913	17,819	79.75	53,406	59,482	11.38
MOROCCO	0	1,000	-	0	1,900	-
TANZANIA, UNITED REPUBLIC OF	37,187	51,348	38.08	100,001	142,851	42.85
MADAGASCAR	300	0	-100.00	1,878	0	-100.00
NIGERIA	385,048	238,564	-38.04	439,020	257,225	-41.41
COTE D'IVOIRE	0	3,000	-	0	10,500	-
SEYCHELLES	1,070	0	-100.00	800	0	-100.00
SOUTH AFRICA	25,399	13,477	-46.94	94,373	59,531	-36.92
AUSTRALIA	39,714	21,351	-46.24	145,691	98,629	-32.30
NEW ZEALAND	4,683	1,061	-77.34	16,717	14,776	-11.61
FIJI	3,029	1,100	-63.68	37,636	11,166	-70.33
UNITED STATES	1,978,216	276,816	-86.01	6,961,892	2,691,400	-61.34
CANADA	4,719	23,769	403.69	31,443	57,189	81.88
MEXICO	273,243	215,408	-21.17	1,554,870	1,470,435	-5.43
HONDURAS	1,250	0	-100.00	8,975	0	-100.00
NICARAGUA	0	5,300	-	0	38,421	-
PANAMA	0	2,700	-	0	54,540	-
CHILE	5,574	1,900	-65.91	27,239	14,144	-48.07
ARGENTINA	56,473	31,490	-44.24	217,642	236,221	8.54
BRAZIL	399,857	206,893	-48.26	2,278,259	1,376,143	-39.60
COLOMBIA	1,800	3,373	87.39	10,920	18,335	67.90
PERU	0	1,000	-	0	5,150	-
EL SALVADOR	0	1,200	-	0	11,437	-
UNITED KINGDOM	101,248	40,620	-59.88	545,071	300,297	-44.91
NETHERLANDS	40,521	79,350	95.82	267,510	104,913	-60.78
GERMANY, FED. REP. OF	1,705,554	1,434,056	-15.92	11,782,396	10,761,492	-8.66
BELGIUM	155,490	108,134	-30.46	1,199,866	529,302	-55.89

TABEL 5. PERKEMBANGAN EKSPOR INDONESIA MENURUT KOMODITI DAN NEGARA TUJUAN

JENIS BARANG	BERAT BERSIH (KG)		PERUB	NILAI FOB (US \$)		PERUB
	JAN-AGT 2008	JAN-AGT 2009	%	JAN-AGT 2008	JAN-AGT 2009	%
	(1)	(2)	(3)	(4)	(5)	(6)
SWITZERLAND	82,594	33,296	-59.69	574,728	258,364	-55.05
NORWAY	184,200	82,800	-55.05	331,269	80,436	-75.72
SWEDEN	118,800	39,600	-66.67	234,927	55,836	-76.23
ITALY	228,411	73,091	-68.00	771,884	255,140	-66.95
SPAIN	669,649	340,000	-49.23	2,874,167	1,339,000	-53.41
POLAND	63,135	2,899	-95.41	323,941	12,480	-96.15
<b>-PREPARAT PEMBASMI KUMAN, DI</b>	<b>38,740,411</b>	<b>40,395,715</b>	<b>4.27</b>	<b>94,422,697</b>	<b>116,066,468</b>	<b>22.92</b>
JAPAN	3,198,802	3,424,736	7.06	4,032,683	4,125,572	2.30
HONG KONG	18,626	33,523	79.98	81,783	156,716	91.62
KOREA, REPUBLIC OF	1,002,976	739,083	-26.31	3,304,738	2,193,924	-33.61
TAIWAN	653,893	399,677	-38.88	1,726,547	2,076,078	20.24
CHINA	1,048,974	1,655,581	57.83	14,571,970	25,565,443	75.44
PAPUA NEW GUINEA	131,119	47,857	-63.50	97,215	35,112	-63.88
THAILAND	7,086,874	5,692,173	-19.68	15,730,310	18,652,604	18.58
SINGAPORE	3,520,865	2,678,796	-23.92	15,667,439	6,826,978	-56.43
PHILIPPINES	6,322,342	8,110,892	28.29	11,730,861	19,411,743	65.48
MALAYSIA	2,638,678	3,154,888	19.56	6,057,071	12,092,960	99.65
MYANMAR (FORM. BURMA)	291,840	61,440	-78.95	175,142	43,315	-75.27
BRUNEI DARUSSALAM	2,809	3,377	20.22	7,262	11,117	53.08
NEPAL	89,117	0	-100.00	162,096	0	-100.00
VIET NAM	830,892	847,818	2.04	6,443,937	7,282,056	13.01
MALDIVES	56,220	54,380	-3.27	107,276	114,838	7.05
INDIA	31,283	39,864	27.43	27,860	32,176	15.49
PAKISTAN	1,986,067	2,765,426	39.24	1,948,437	2,471,240	26.83
BANGLADESH	682,997	866,066	26.80	1,284,987	1,675,191	30.37
SRI LANKA	199,835	604,847	202.67	331,926	1,239,176	273.33
IRAN (ISLAMIC REPUBLIC OF)	599	0	-100.00	7,386	0	-100.00
SAUDI ARABIA	4,314	7,641	77.12	52,469	87,353	66.48
JORDAN	1,336	26,698	1,898.35	224	42,192	18,735.71
LEBANON	239,887	177,187	-26.14	261,325	195,099	-25.34
YEMEN	0	9,681	-	0	21,283	-
OMAN	451	507	12.42	2,585	2,654	2.67
TURKEY	0	1	-	0	5	-
UNITED ARAB EMIRATES	47,007	1,962	-95.83	49,346	19,131	-61.23
CYPRUS	5,445	0	-100.00	10,515	0	-100.00
LIBYAN ARAB JAMAHIRIYA	90,778	48,830	-46.21	127,359	67,315	-47.15
ALGERIA	7,680	0	-100.00	7,772	0	-100.00
SUDAN	0	17,279	-	0	88,857	-
TANZANIA, UNITED REPUBLIC OF	406,604	207,998	-48.85	353,110	187,665	-46.85
MADAGASCAR	20,160	214,452	963.75	14,112	166,196	1,077.69
KENYA	73,541	53,257	-27.58	69,117	53,900	-22.02
MOZAMBIQUE	80,639	0	-100.00	59,934	0	-100.00
EQUATORIAL GUINEA	9,295	5,256	-43.45	13,584	7,080	-47.88
TOGO	97,260	29,985	-69.17	80,547	26,787	-66.74
GHANA	110,016	66,528	-39.53	89,222	51,264	-42.54
GUINEA	19,696	15,748	-20.04	16,917	16,006	-5.39
NIGERIA	0	23,404	-	0	20,152	-
COTE D'IVOIRE	172,180	87,840	-48.98	169,213	76,622	-54.72
SENEGAL	0	9,696	-	0	18,422	-
BENIN	4,958	33,484	575.35	20,496	69,156	237.41
GAMBIA	7,756	6,110	-21.22	14,061	15,820	12.51
SOUTH AFRICA	408,891	417,171	2.02	602,913	492,164	-18.37
ZIMBABWE	17,993	0	-100.00	21,498	0	-100.00
ZAMBIA	20,319	0	-100.00	16,502	0	-100.00
MALAWI	120,960	0	-100.00	87,120	0	-100.00
COMOROS	320	0	-100.00	1,167	0	-100.00
MAURITIUS	237,409	158,952	-33.05	285,928	220,728	-22.80
VIRGIN ISLANDS (BRITISH)	387	407	5.17	3,914	3,795	-3.04
AUSTRALIA	189,721	235,331	24.04	306,042	268,609	-12.23
NEW ZEALAND	741	572	-22.81	1,257	44,465	3,437.39
MICRONESIA, FEDERATED STATES	237	1,225	416.88	560	2,475	341.96
GUAM	2,250	2,250	0.00	3,669	3,944	7.50
NEW CALEDONIA	26,131	35,515	35.91	42,837	53,595	25.11
SAINT VINCENT AND THE GRENAD	9,041	9,041	0.00	9,380	9,026	-3.77
VANUATU	10,320	10,118	-1.96	9,768	9,657	-1.14
WALLIS AND FUTUNA ISLANDS	3,145	5,325	69.32	8,710	16,401	88.30
AMERICAN SAMOA	29,100	21,825	-25.00	43,242	31,596	-26.93
COOK ISLANDS	0	8,397	-	0	8,006	-
FIJI	47,482	33,213	-30.05	46,674	28,057	-39.89
KIRIBATI	2,475	0	-100.00	2,316	0	-100.00
SAMOA	115,211	125,265	8.73	103,968	116,024	11.60
SOLOMON ISLANDS	1,012	2,251	122.43	849	7,220	750.41
TONGA	19,623	17,810	-9.24	14,742	18,795	27.49

TABEL 5. PERKEMBANGAN EKSPOR INDONESIA MENURUT KOMODITI DAN NEGARA TUJUAN

JENIS BARANG	BERAT BERSIH (KG)		PERUB	NILAI FOB (US \$)		PERUB
	JAN-AGT 2008	JAN-AGT 2009	%	JAN-AGT 2008	JAN-AGT 2009	%
	(1)	(2)	(3)	(4)	(5)	(6)
TUVALU	0	130	-	0	226	-
EAST TIMOR	16,795	107,848	542.14	32,336	183,736	468.21
UNITED STATES	92	411	346.74	4,000	24,199	504.98
MEXICO	3,497,866	3,787,825	8.29	4,672,708	4,838,761	3.55
GUATEMALA	334,516	136,848	-59.09	334,209	162,407	-51.41
HONDURAS	620,035	259,728	-58.11	725,069	270,580	-62.68
NICARAGUA	236,706	214,900	-9.21	226,114	258,313	14.24
SURINAME	2,879	1,173	-59.26	35,438	14,641	-58.69
VENEZUELA	131,784	65,892	-50.00	151,172	88,943	-41.16
ARGENTINA	0	3,935	-	0	123,145	-
BRAZIL	24,383	59,416	143.68	17,166	140,177	716.60
COLOMBIA	20,525	0	-100.00	21,236	0	-100.00
PERU	4,808	6,665	38.62	65,224	57,012	-12.59
GUYANA	9,041	9,041	0.00	10,749	9,341	-13.10
TRINIDAD AND TOBAGO	27,123	53,383	96.82	29,140	59,616	104.58
BAHAMAS	9,041	0	-100.00	10,290	0	-100.00
JAMAICA	180,915	218,608	20.83	238,153	282,739	18.72
BELIZE	838	320	-61.81	4,031	5,389	33.69
DOMINICAN REPUBLIC	0	57,602	-	0	69,490	-
EL SALVADOR	190,926	237,306	24.29	192,123	304,038	58.25
COSTA RICA	49,148	7,202	-85.35	66,353	9,785	-85.25
HAITI	224,656	856,316	281.17	142,842	705,222	393.71
BARBADOS	9,041	9,041	0.00	10,330	9,677	-6.32
ANTIGUA AND BARBUDA	9,041	0	-100.00	9,340	0	-100.00
DOMINICA	0	106,755	-	0	142,979	-
FRENCH GUIANA	8,377	8,392	0.18	11,469	11,724	2.22
FRENCH POLYNESIA	65,800	147,259	123.80	52,959	124,054	134.25
GRENADA	0	9,041	-	0	8,676	-
MARTINIQUE	0	7,121	-	0	11,419	-
NETHERLANDS ANTILLES	568	1,543	171.65	2,238	14,694	556.57
SAINT LUCIA	9,041	9,041	0.00	11,615	8,777	-24.43
GUADELOUPE	6,840	6,911	1.04	10,971	10,347	-5.69
UNITED KINGDOM	0	33,504	-	0	130,335	-
NETHERLANDS	155,208	193,237	24.50	156,663	218,313	39.35
FRANCE	14,000	1	-99.99	56,434	5	-99.99
GERMANY, FED. REP. OF	29,496	0	-100.00	21,135	0	-100.00
BELGIUM	7,499	6,468	-13.75	5,026	4,750	-5.49
SWITZERLAND	41	2	-95.12	444	4	-99.10
SWEDEN	9,351	0	-100.00	14,579	0	-100.00
FINLAND	117,522	69,053	-41.24	153,789	91,080	-40.78
ITALY	142,578	275,397	93.16	219,799	649,833	195.65
GREECE	117,352	101,948	-13.13	185,663	185,569	-0.05
GEORGIA	0	2,000	-	0	2,580	-
RUSSIA FEDERATION	0	15,816	-	0	260,137	-
<b>-DAMAR TIRUAN, BAHAN PLASTIK</b>	<b>825,276,328</b>	<b>812,315,249</b>	<b>-1.57</b>	<b>1,463,293,499</b>	<b>1,142,933,347</b>	<b>-21.89</b>
JAPAN	139,487,192	121,977,234	-12.55	264,885,006	211,939,878	-19.99
HONG KONG	23,156,685	16,987,087	-26.64	30,114,923	23,287,716	-22.67
KOREA, REPUBLIC OF	8,529,036	8,460,520	-0.80	15,418,107	18,752,293	21.63
TAIWAN	12,661,716	10,411,176	-17.77	28,489,094	19,335,817	-32.13
CHINA	80,423,889	140,710,460	74.96	86,455,949	107,799,870	24.69
MONGOLIA	7,455	2,773	-62.80	23,236	7,991	-65.61
MACAU	617	47,558	7,607.94	1,573	59,873	3,706.29
PAPUA NEW GUINEA	509,978	447,443	-12.26	1,245,062	1,094,764	-12.07
THAILAND	18,998,108	16,452,971	-13.40	51,878,707	41,956,268	-19.13
SINGAPORE	53,920,041	46,564,994	-13.64	107,719,777	85,560,563	-20.57
PHILIPPINES	23,344,243	28,406,838	21.69	45,347,139	37,065,588	-18.26
MALAYSIA	72,853,501	65,130,803	-10.60	125,928,986	86,303,997	-31.47
MYANMAR (FORM. BURMA)	4,469,464	5,811,303	30.02	6,144,655	4,729,926	-23.11
CAMBODIA	163,398	192,839	18.02	300,723	415,998	38.33
BRUNEI DARUSSALAM	242,192	200,186	-17.34	401,494	325,144	-19.02
LAO PEOPLE'S DEMOCRATIC REPL	0	34,983	-	0	41,577	-
NEPAL	85,502	5,791	-93.23	187,929	21,175	-88.73
BHUTAN	0	57	-	0	228	-
VIET NAM	36,512,645	48,189,793	31.98	53,649,351	55,822,061	4.05
MALDIVES	185,286	95,700	-48.35	437,361	211,905	-51.55
INDIA	14,727,718	23,490,575	59.50	21,840,989	26,514,148	21.40
PAKISTAN	3,789,545	2,497,704	-34.09	6,670,575	5,087,890	-23.73
BANGLADESH	22,517,945	17,171,679	-23.74	27,627,985	15,808,821	-42.78
SRI LANKA	5,664,847	6,520,549	15.11	9,502,718	8,192,865	-13.78
AFGHANISTAN	0	198,112	-	0	283,397	-
IRAN (ISLAMIC REPUBLIC OF)	59,885	177,465	196.34	254,877	800,698	214.15
SAUDI ARABIA	3,240,034	3,407,729	5.18	10,350,730	10,641,589	2.81
ISRAEL	268,058	364,024	35.80	635,722	501,847	-21.06

TABEL 5. PERKEMBANGAN EKSPOR INDONESIA MENURUT KOMODITI DAN NEGARA TUJUAN

JENIS BARANG	BERAT BERSIH (KG)		PERUB	NILAI FOB (US \$)		PERUB
	JAN-AGT 2008	JAN-AGT 2009	%	JAN-AGT 2008	JAN-AGT 2009	%
	(1)	(2)	(3)	(4)	(5)	(6)
KUWAIT	432,070	812,853	88.13	1,137,093	1,524,048	34.03
JORDAN	240,554	163,494	-32.03	490,931	297,196	-39.46
LEBANON	475,835	427,523	-10.15	1,233,742	702,762	-43.04
YEMEN	2,131,137	532,469	-75.01	3,230,478	943,014	-70.81
OMAN	229,373	147,606	-35.65	471,453	234,995	-50.16
SYRIA ARAB REPUBLIC	1,074,667	637,178	-40.71	2,112,970	1,450,790	-31.34
TURKEY	45,322,427	20,865,678	-53.96	60,883,943	19,761,033	-67.54
UNITED ARAB EMIRATES	4,997,429	5,756,493	15.19	12,178,128	11,525,446	-5.36
QATAR	56,440	76,963	36.36	211,813	261,303	23.36
BAHRAIN	2,597,294	64,119	-97.53	2,693,065	146,938	-94.54
CYPRUS	34,039	6,853	-79.87	124,986	26,631	-78.69
EGYPT	5,616,905	5,737,448	2.15	7,383,790	5,686,569	-22.99
LIBYAN ARAB JAMAHIRIYA	31,541	104,749	232.10	136,827	404,944	195.95
MOROCCO	145,882	419,827	187.79	525,768	1,480,608	181.61
TUNISIA	87,264	85,655	-1.84	215,190	216,367	0.55
ALGERIA	1,870,067	235,059	-87.43	2,678,883	265,002	-90.11
SUDAN	322,513	31,548	-90.22	2,127,356	90,725	-95.74
NAMIBIA	0	33,131	-	0	114,374	-
ETHIOPIA	54,299	2,478	-95.44	37,639	8,277	-78.01
TANZANIA, UNITED REPUBLIC OF	183,268	840,898	358.84	449,707	1,777,244	295.20
MADAGASCAR	354,966	114,026	-67.88	674,970	226,968	-66.37
SOMALIA	71,831	57,216	-20.35	232,242	160,310	-30.97
KENYA	2,073,528	2,145,336	3.46	3,169,327	1,704,574	-46.22
REUNION	128,783	145,896	13.29	248,374	235,985	-4.99
MOZAMBIQUE	5,918	12,142	105.17	6,285	31,986	408.93
TOGO	401,790	562,940	40.11	805,844	780,108	-3.19
GHANA	842,450	1,077,300	27.88	1,503,139	1,252,272	-16.69
LIBERIA	92,429	5	-99.99	80,347	39	-99.95
GUINEA	623,984	338,570	-45.74	908,938	295,732	-67.46
ANGOLA	75,876	17,843	-76.48	145,986	42,881	-70.63
CONGO	0	42,778	-	0	85,334	-
CAMEROON	345,082	274,956	-20.32	874,852	569,655	-34.89
NIGERIA	3,478,773	6,348,718	82.50	10,282,400	10,036,901	-2.39
GABON	62,847	175,905	179.89	115,949	280,593	142.00
COTE D'IVOIRE	439,297	326,111	-25.77	1,254,096	1,593,648	27.08
SENEGAL	93,151	76,310	-18.08	265,888	235,401	-11.47
MAURITANIA	38,694	87,263	125.52	68,013	118,308	73.95
MALI	129,080	248,036	92.16	260,017	420,070	61.55
BENIN	95,634	103,148	7.86	131,786	211,933	60.82
BURKINA FASO	55,588	54,563	-1.84	103,190	56,934	-44.83
GAMBIA	0	507	-	0	1,366	-
SEYCHELLES	3,269	19,510	496.82	7,861	27,509	249.94
UGANDA	2,064	4,331	109.84	5,935	15,362	158.84
NIGER	0	3,749	-	0	15,297	-
DJIBOUTI	59,125	11,708	-80.20	149,755	103,441	-30.93
SAINT HELENA	210,000	0	-100.00	343,675	0	-100.00
SAO TOME AND PRINCIPE	0	3,300	-	0	3,296	-
SWAZILAND	2,058	0	-100.00	4,896	0	-100.00
SOUTH AFRICA	2,281,207	9,623,549	321.86	4,404,082	11,390,136	158.63
ZIMBABWE	100	9,797	9,697.00	400	29,407	7,251.75
ZAMBIA	27,557	27	-99.90	47,079	129	-99.73
COMOROS	4,085	0	-100.00	15,488	0	-100.00
MAURITIUS	4,013,274	3,889,210	-3.09	5,931,291	4,132,846	-30.32
VIRGIN ISLANDS (BRITISH)	92,478	28	-99.97	119,214	84	-99.93
AUSTRALIA	35,980,322	22,641,194	-37.07	61,984,375	33,502,463	-45.95
NEW ZEALAND	1,948,095	3,358,748	72.41	4,316,510	4,165,510	-3.50
MICRONESIA, FEDERATED STATES	379	10	-97.36	1,940	30	-98.45
GUAM	748	11,845	1,483.56	8,250	33,863	310.46
PALAU	386	871	125.65	919	4,101	346.25
NEW CALEDONIA	88,709	46,648	-47.41	397,940	200,619	-49.59
NORTHERN MARIANA ISLANDS	0	1	-	0	1	-
SAINT VINCENT AND THE GRENAD	0	61	-	0	65	-
VANUATU	7,252	8,916	22.95	11,350	18,680	64.58
WALLIS AND FUTUNA ISLANDS	32	96	200.00	50	238	376.00
COOK ISLANDS	8,040	178	-97.79	19,111	1,101	-94.24
FIJI	336,503	302,667	-10.06	1,034,560	726,817	-29.75
KIRIBATI	24	0	-100.00	271	0	-100.00
SAMOA	27,549	9,023	-67.25	161,817	40,267	-75.12
SOLOMON ISLANDS	26,248	66,195	152.19	42,131	61,992	47.14
TONGA	17,725	6,392	-63.94	15,947	10,684	-33.00
EAST TIMOR	1,471,803	3,647,572	147.83	1,267,596	3,622,058	185.74
UNITED STATES	124,421,357	104,806,310	-15.77	231,677,643	147,980,397	-36.13
CANADA	1,557,592	1,331,704	-14.50	5,482,552	3,809,991	-30.51
MEXICO	634,344	931,261	46.81	2,619,684	3,548,059	35.44

TABEL 5. PERKEMBANGAN EKSPOR INDONESIA MENURUT KOMODITI DAN NEGARA TUJUAN

JENIS BARANG	BERAT BERSIH (KG)		PERUB	NILAI FOB (US \$)		PERUB
	JAN-AGT 2008	JAN-AGT 2009	%	JAN-AGT 2008	JAN-AGT 2009	%
	(1)	(2)	(3)	(4)	(5)	(6)
GUATEMALA	1,180,502	1,058,633	-10.32	1,864,783	1,299,170	-30.33
HONDURAS	34,857	43,721	25.43	100,926	96,646	-4.24
NICARAGUA	668	122	-81.74	1,153	250	-78.32
PANAMA	235,853	15,618	-93.38	3,280,025	42,824	-98.69
SURINAME	30,680	25,098	-18.19	60,071	123,195	105.08
CHILE	181,276	1,049,935	479.19	535,882	976,072	82.14
VENEZUELA	38,536	69,044	79.17	156,015	366,647	135.01
ARGENTINA	82,243	175,474	113.36	242,699	409,502	68.73
BRAZIL	318,635	2,239,034	602.70	2,695,525	6,484,227	140.56
COLOMBIA	110,653	43,361	-60.81	1,295,498	577,822	-55.40
BOLIVIA	36,912	472	-98.72	110,103	22,146	-79.89
URUGUAY	495,753	679,067	36.98	867,489	824,929	-4.91
PARAGUAY	326,500	3,554,232	988.59	560,454	3,740,432	567.39
ECUADOR	52,550	0	-100.00	120,032	0	-100.00
PERU	576,242	78,919	-86.30	1,432,942	492,001	-65.66
GUYANA	64,091	19,238	-69.98	115,057	23,444	-79.62
TRINIDAD AND TOBAGO	10,360	25,405	145.22	71,041	110,993	56.24
BAHAMAS	6,363	950	-85.07	10,282	3,892	-62.15
JAMAICA	16,545	9,465	-42.79	31,092	35,771	15.05
PUERTO RICO	167,047	62,910	-62.34	372,916	112,779	-69.76
BELIZE	245	2,679	993.47	1,000	3,125	212.50
DOMINICAN REPUBLIC	22,227	25,466	14.57	74,802	84,436	12.88
EL SALVADOR	202,400	143,230	-29.23	311,789	144,257	-53.73
COSTA RICA	391,396	23,017	-94.12	618,050	105,392	-82.95
HAITI	2,834	8	-99.72	11,801	16	-99.86
BARBADOS	73	31	-57.53	166	85	-48.80
ANTIGUA AND BARBUDA	204	238	16.67	483	430	-10.97
ANGUILLA	0	18,490	-	0	13,179	-
BERMUDA	934	1,010	8.14	4,489	3,865	-13.90
CAYMAN ISLANDS	2,438	0	-100.00	553	0	-100.00
FRENCH GUIANA	1,361	2,229	63.78	2,865	2,586	-9.74
FRENCH POLYNESIA	20,173	7,252	-64.05	51,814	15,885	-69.34
GRENADA	316	0	-100.00	1,572	0	-100.00
MARTINIQUE	2,495	2,876	15.27	16,044	23,172	44.43
NETHERLANDS ANTILLES	63,057	11,410	-81.91	76,556	22,780	-70.24
TURKS AND CAICOS ISLANDS	810	1,106	36.54	1,732	3,968	129.10
GUADELOUPE	13,208	3,700	-71.99	29,170	4,955	-83.01
SAINT KITTS AND NEVIS	0	59	-	0	85	-
UNITED KINGDOM	7,708,925	5,757,371	-25.32	19,185,426	12,107,559	-36.89
NETHERLANDS	3,020,126	2,648,113	-12.32	7,256,378	5,877,589	-19.00
FRANCE	3,667,332	2,613,626	-28.73	12,470,526	10,824,272	-13.20
GERMANY, FED. REP. OF	3,482,492	2,795,796	-19.72	10,758,085	7,848,023	-27.05
AUSTRIA	10,840	3,360	-69.00	65,648	13,091	-80.06
BELGIUM	5,775,930	9,927,567	71.88	15,605,751	15,556,828	-0.31
SWITZERLAND	1,220,945	55,115	-95.49	2,191,342	414,842	-81.07
LUXEMBOURG	0	1,001	-	0	987	-
MONACO	0	12,072	-	0	37,007	-
DENMARK	143,948	268,297	86.38	519,054	724,073	39.50
NORWAY	79,603	79,059	-0.68	345,570	179,333	-48.11
SWEDEN	440,451	192,006	-56.41	1,142,837	684,749	-40.08
FINLAND	211,377	84,713	-59.92	545,489	230,973	-57.66
IRELAND	577,631	456,715	-20.93	1,098,389	561,266	-48.90
ITALY	2,594,213	2,749,697	5.99	7,122,506	6,589,761	-7.48
SPAIN	6,363,694	4,760,687	-25.19	12,558,633	9,670,266	-23.00
PORTUGAL	417,088	376,813	-9.66	1,185,642	1,282,911	8.20
ICELAND	352,030	484,000	37.49	554,125	547,484	-1.20
GREECE	1,923,290	671,474	-65.09	4,569,351	1,889,165	-58.66
ANDORRA	256	0	-100.00	118	0	-100.00
DEMOCRATIC REPUBLIC OF THE C	227,288	197,266	-13.21	308,918	295,365	-4.39
HUNGARY	118,727	120,313	1.34	304,979	293,208	-3.86
POLAND	790,419	504,970	-36.11	1,779,268	1,851,634	4.07
ROMANIA	528,699	326,757	-38.20	1,116,849	575,170	-48.50
BULGARIA	285,669	15,606	-94.54	438,550	34,644	-92.10
YUGOSLAVIA	525	1	-99.81	4,172	11	-99.74
ALBANIA	305	1,098	260.00	459	1,906	315.25
ARMENIA	46,198	21,542	-53.37	137,418	58,217	-57.64
AZERBAIJAN	16,893	0	-100.00	50,069	0	-100.00
KAZAKHSTAN	102,000	18,632	-81.73	173,400	54,104	-68.80
UKRAINE	2,530,259	236,183	-90.67	4,101,788	704,330	-82.83
LITHUANIA	302,317	83,633	-72.34	585,489	136,693	-76.65
LATVIA	32,239	3,859	-88.03	70,166	18,345	-73.85
ESTONIA	0	555,427	-	0	767,641	-
CROATIA	39,809	28,307	-28.89	82,659	82,037	-0.75
BOSNIA AND HERZEGOVINA	88,906	4	-100.00	94,343	350	-99.63

TABEL 5. PERKEMBANGAN EKSPOR INDONESIA MENURUT KOMODITI DAN NEGARA TUJUAN

JENIS BARANG	BERAT BERSIH (KG)		PERUB	NILAI FOB (US \$)		PERUB
	JAN-AGT 2008	JAN-AGT 2009	%	JAN-AGT 2008	JAN-AGT 2009	%
	(1)	(2)	(3)	(4)	(5)	(6)
MALTA	23,807	35,578	49.44	74,875	97,779	30.59
SLOVAKIA	9,719	16,198	66.66	113,016	154,492	36.70
SLOVENIA	6,700	6,340	-5.37	29,519	28,561	-3.25
CZECH REPUBLIC	5,418	97,281	1,695.51	35,598	166,966	369.03
SOUTH GEORGIA AND THE SOUTH	43	0	-100.00	37	0	-100.00
RUSSIA FEDERATION	3,085,770	2,830,435	-8.27	6,449,791	5,138,163	-20.34
<b>-BAHAN KERTAS</b>	<b>1,650,135,124</b>	<b>1,422,845,185</b>	<b>-13.77</b>	<b>947,087,440</b>	<b>489,254,679</b>	<b>-48.34</b>
JAPAN	106,095,045	76,822,161	-27.59	70,769,295	28,463,061	-59.78
KOREA, REPUBLIC OF	358,664,944	181,914,949	-49.28	188,203,754	60,004,316	-68.12
TAIWAN	64,991,612	46,133,819	-29.02	41,874,948	15,893,301	-62.05
CHINA	842,151,664	819,349,841	-2.71	492,215,973	284,628,347	-42.17
THAILAND	10,408,470	4,593,230	-55.87	7,066,191	1,663,830	-76.45
SINGAPORE	500,842	3,043,308	507.64	195,949	1,320,309	573.80
PHILIPPINES	4,886,581	4,367,917	-10.61	2,501,845	1,699,225	-32.08
MALAYSIA	0	929,699	-	0	341,835	-
VIET NAM	17,789,301	46,595,870	161.93	8,016,626	15,557,052	94.06
INDIA	103,141,283	117,471,252	13.89	57,657,864	39,014,666	-32.33
PAKISTAN	0	1,780,347	-	0	575,666	-
BANGLADESH	17,301,568	28,248,897	63.27	9,692,917	9,459,964	-2.40
IRAN (ISLAMIC REPUBLIC OF)	1,096,262	1,500,000	36.83	636,834	527,213	-17.21
SAUDI ARABIA	1,495,987	7,673,902	412.97	772,421	2,508,678	224.78
KUWAIT	1,991,204	4,989,510	150.58	985,457	1,612,631	63.64
JORDAN	497,910	0	-100.00	293,767	0	-100.00
LEBANON	19,802	2,483,840	12,443.38	11,881	789,818	6,547.74
SYRIA ARAB REPUBLIC	0	1,991,193	-	0	629,821	-
UNITED ARAB EMIRATES	4,163,453	8,816,023	111.75	2,501,762	2,972,348	18.81
EGYPT	0	99,900	-	0	34,965	-
KENYA	0	79,920	-	0	23,976	-
DJIBOUTI	0	2,010,519	-	0	663,397	-
AUSTRALIA	496,190	0	-100.00	262,981	0	-100.00
EAST TIMOR	0	259	-	0	61	-
UNITED STATES	0	97,544	-	0	35,116	-
CANADA	0	80,564	-	0	26,586	-
PANAMA	1,000,000	0	-100.00	625,000	0	-100.00
UNITED KINGDOM	5	43,651	872,920.00	5	17,686	353,620.00
NETHERLANDS	9,709,858	13,023,983	34.13	5,103,912	4,408,074	-13.63
FRANCE	22,473,995	9,035,718	-59.79	12,279,381	3,042,601	-75.22
GERMANY, FED. REP. OF	96,364	0	-100.00	53,887	0	-100.00
FINLAND	0	38,044	-	0	10,044	-
ITALY	81,162,784	39,629,283	-51.17	45,364,790	13,329,587	-70.62
PORTUGAL	0	42	-	0	505	-
<b>-ALAS KAKI (KULIT, KARET DAN K/</b>	<b>87,344,145</b>	<b>82,584,165</b>	<b>-5.45</b>	<b>1,257,505,181</b>	<b>1,182,479,270</b>	<b>-5.97</b>
JAPAN	4,912,677	4,169,405	-15.13	61,947,233	51,159,780	-17.41
HONG KONG	1,071,934	1,007,218	-6.04	14,885,185	12,813,538	-13.92
KOREA, DEMOCRATIC PEOPLE'S R	20,802	0	-100.00	312,730	0	-100.00
KOREA, REPUBLIC OF	1,569,526	1,350,220	-13.97	20,500,608	18,982,821	-7.40
TAIWAN	1,420,493	1,143,450	-19.50	10,676,146	10,038,895	-5.97
CHINA	3,166,313	2,000,896	-36.81	46,803,170	28,898,652	-38.25
MONGOLIA	0	129	-	0	2,562	-
PAPUA NEW GUINEA	76,104	46,631	-38.73	645,326	439,737	-31.86
THAILAND	425,292	397,432	-6.55	8,184,053	7,549,514	-7.75
SINGAPORE	3,244,843	2,809,048	-13.43	30,775,674	24,540,788	-20.26
PHILIPPINES	488,100	332,105	-31.96	4,605,284	2,764,358	-39.97
MALAYSIA	875,713	508,473	-41.94	8,439,547	4,613,214	-45.34
CAMBODIA	1,039	5,589	437.92	14,477	54,000	273.01
BRUNEI DARUSSALAM	17,701	19,135	8.10	146,285	149,928	2.49
LAO PEOPLE'S DEMOCRATIC REPL	0	9	-	0	255	-
NEPAL	1,928	6,054	214.00	24,266	65,124	168.38
VIET NAM	105,239	80,932	-23.10	1,078,778	949,979	-11.94
MALDIVES	209,937	155,015	-26.16	268,096	201,449	-24.86
INDIA	119,862	187,571	56.49	1,433,386	1,531,198	6.82
PAKISTAN	456	1,488	226.32	3,847	30,776	700.00
BANGLADESH	82,838	11,447	-86.18	433,387	34,944	-91.94
SRI LANKA	18,245	11,502	-36.96	42,005	86,205	105.23
IRAN (ISLAMIC REPUBLIC OF)	0	594	-	0	4,822	-
SAUDI ARABIA	228,097	146,855	-35.62	844,751	577,054	-31.69
ISRAEL	133,609	110,563	-17.25	1,997,910	1,798,765	-9.97
KUWAIT	3,594	0	-100.00	25,981	0	-100.00
JORDAN	27,290	45,074	65.17	89,081	252,185	183.10
LEBANON	22,428	53,826	139.99	262,885	953,401	262.67
YEMEN	294,880	514,041	74.32	393,896	730,360	85.42
OMAN	0	12	-	0	67	-

TABEL 5. PERKEMBANGAN EKSPOR INDONESIA MENURUT KOMODITI DAN NEGARA TUJUAN

JENIS BARANG	BERAT BERSIH (KG)		PERUB	NILAI FOB (US \$)		PERUB
	JAN-AGT 2008	JAN-AGT 2009	%	JAN-AGT 2008	JAN-AGT 2009	%
	(1)	(2)	(3)	(4)	(5)	(6)
SYRIA ARAB REPUBLIC	6,879	8,607	25.12	82,765	49,179	-40.58
TURKEY	703,328	636,758	-9.47	9,870,127	8,853,121	-10.30
UNITED ARAB EMIRATES	458,379	440,706	-3.86	5,421,686	5,459,796	0.70
QATAR	6,580	3,887	-40.93	137,559	102,336	-25.61
BAHRAIN	556	1,520	173.38	4,854	8,012	65.06
CYPRUS	10,922	1,807	-83.46	179,078	39,645	-77.86
EGYPT	60,828	34,973	-42.51	926,376	518,644	-44.01
MOROCCO	1,965	11,178	468.85	23,203	138,115	495.25
TUNISIA	9,473	28,796	203.98	135,143	62,233	-53.95
ALGERIA	2,150	19,180	792.09	44,203	56,377	27.54
NAMIBIA	34	0	-100.00	103	0	-100.00
ETHIOPIA	151	0	-100.00	120	0	-100.00
TANZANIA, UNITED REPUBLIC OF	312	2,879	822.76	2,025	15,671	673.88
MADAGASCAR	24,021	20,880	-13.08	22,344	20,156	-9.79
KENYA	34,331	17,773	-48.23	171,353	108,741	-36.54
REUNION	18,488	12,041	-34.87	146,536	69,459	-52.60
MOZAMBIQUE	22,353	27,674	23.80	5,730	14,186	147.57
TOGO	4,215	647	-84.65	8,978	3,664	-59.19
GHANA	12,000	8,453	-29.56	3,000	9,690	223.00
LIBERIA	27	0	-100.00	100	0	-100.00
GUINEA	24,099	5,017	-79.18	62,959	3,739	-94.06
CONGO	102,380	58,000	-43.35	88,264	17,125	-80.60
CAMEROON	817	36	-95.59	9,475	43	-99.55
NIGERIA	0	3,581	-	0	7,782	-
SIERRA LEONE	0	159	-	0	20,693	-
GABON	3,233	38	-98.82	31,573	578	-98.17
COTE D'IVOIRE	2,242	315	-85.95	28,166	4,554	-83.83
SENEGAL	24,620	266	-98.92	47,249	4,508	-90.46
MAURITANIA	0	24,713	-	0	30,588	-
BENIN	60,352	24,250	-59.82	58,909	9,570	-83.75
GAMBIA	0	1,637	-	0	3,648	-
U.S. VIRGIN ISLANDS	2	0	-100.00	13	0	-100.00
SEYCHELLES	2,736	274	-89.99	13,818	1,391	-89.93
UGANDA	0	2,758	-	0	17,000	-
DJIBOUTI	0	681	-	0	13,122	-
SAO TOME AND PRINCIPE	212	620	192.45	179	253	41.34
SOUTH AFRICA	808,519	1,023,159	26.55	11,140,580	12,853,675	15.38
ZAMBIA	0	4,810	-	0	54,931	-
COMOROS	7,735	6,604	-14.62	29,139	32,364	11.07
MAURITIUS	23,358	27,846	19.21	69,339	42,951	-38.06
AUSTRALIA	1,387,726	1,043,573	-24.80	20,229,282	15,795,383	-21.92
NEW ZEALAND	167,355	143,212	-14.43	2,783,433	2,504,400	-10.02
GUAM	2	0	-100.00	17	0	-100.00
PALAU	489	27	-94.48	891	540	-39.39
NEW CALEDONIA	1,844	1,098	-40.46	6,391	30,197	372.49
NORTHERN MARIANA ISLANDS	0	4	-	0	374	-
VANUATU	5,573	5,031	-9.73	97,483	7,013	-92.81
AMERICAN SAMOA	4	0	-100.00	361	0	-100.00
COOK ISLANDS	146	202	38.36	1,848	978	-47.08
FIJI	3,476	8,858	154.83	47,312	44,509	-5.92
SOLOMON ISLANDS	0	225	-	0	2,820	-
TONGA	0	488	-	0	4,662	-
EAST TIMOR	439,677	638,206	45.15	440,487	568,123	28.98
UNITED STATES	17,174,832	17,909,843	4.28	257,635,649	269,371,356	4.56
CANADA	639,661	817,481	27.80	10,082,879	12,311,649	22.10
MEXICO	2,293,540	1,428,353	-37.72	25,809,712	17,524,696	-32.10
GUATEMALA	6,179	70	-98.87	52,996	236	-99.55
HONDURAS	33,424	0	-100.00	265,573	0	-100.00
NICARAGUA	59	199	237.29	85	1,163	1,268.24
PANAMA	817,110	960,184	17.51	13,364,189	14,665,785	9.74
SURINAME	280	960	242.86	3,790	14,036	270.34
CHILE	493,581	671,000	35.95	7,464,832	9,014,138	20.75
VENEZUELA	35,842	88,049	145.66	462,236	1,052,212	127.64
ARGENTINA	413,636	344,057	-16.82	6,285,894	4,942,337	-21.37
BRAZIL	467,499	867,292	85.52	7,825,240	13,550,573	73.16
COLOMBIA	104,090	45,025	-56.74	1,512,457	636,120	-57.94
BOLIVIA	4,163	6,448	54.89	55,554	140,333	152.61
URUGUAY	54,995	38,926	-29.22	983,288	570,874	-41.94
PARAGUAY	65,783	28,286	-57.00	928,441	373,015	-59.82
ECUADOR	58,182	57,511	-1.15	887,131	828,022	-6.66
PERU	87,870	124,758	41.98	920,136	1,566,610	70.26
JAMAICA	2,643	417	-84.22	24,963	5,690	-77.21
PUERTO RICO	4,908	4,539	-7.52	38,360	22,063	-42.48
BELIZE	1	0	-100.00	5	0	-100.00

TABEL 5. PERKEMBANGAN EKSPOR INDONESIA MENURUT KOMODITI DAN NEGARA TUJUAN

JENIS BARANG	BERAT BERSIH (KG)		PERUB	NILAI FOB (US \$)		PERUB
	JAN-AGT 2008	JAN-AGT 2009	%	JAN-AGT 2008	JAN-AGT 2009	%
	(1)	(2)	(3)	(4)	(5)	(6)
DOMINICAN REPUBLIC	1,157	151	-86.95	2,297	1,196	-47.93
EL SALVADOR	1,899	12,721	569.88	22,474	214,669	855.19
COSTA RICA	12,523	19,629	56.74	164,031	375,740	129.07
HAITI	0	18	-	0	40	-
BARBADOS	22,572	64	-99.72	62,308	1,860	-97.01
ANTIGUA AND BARBUDA	298	6	-97.99	1,731	219	-87.35
BERMUDA	276	465	68.48	1,529	4,495	193.98
CAYMAN ISLANDS	2	0	-100.00	125	0	-100.00
FRENCH GUIANA	16	593	3,606.25	55	14,922	27,030.91
FRENCH POLYNESIA	7,401	6,054	-18.20	26,778	36,852	37.62
MARTINIQUE	894	654	-26.85	2,311	2,886	24.88
NETHERLANDS ANTILLES	5,666	7,818	37.98	49,283	63,547	28.94
SAINT LUCIA	1,870	0	-100.00	9,854	0	-100.00
TURKS AND CAICOS ISLANDS	166	0	-100.00	355	0	-100.00
GUADELOUPE	2,099	3,490	66.27	5,238	35,200	572.01
SAINT KITTS AND NEVIS	1	43	4,200.00	2	814	40,600.00
UNITED KINGDOM	7,127,641	7,043,477	-1.18	98,615,878	96,749,983	-1.89
NETHERLANDS	4,263,216	3,929,101	-7.84	66,964,454	67,108,918	0.22
FRANCE	2,344,758	2,093,554	-10.71	33,504,521	27,953,375	-16.57
GERMANY, FED. REP. OF	7,312,774	6,269,649	-14.26	122,967,696	108,930,917	-11.42
AUSTRIA	101,860	89,680	-11.96	1,668,904	1,165,655	-30.15
BELGIUM	8,218,449	8,862,447	7.84	125,954,670	131,783,840	4.63
SWITZERLAND	131,140	165,824	26.45	1,840,800	2,408,272	30.83
LUXEMBOURG	0	29,517	-	0	169,017	-
MONACO	1,398	7,372	427.32	12,665	58,271	360.09
DENMARK	1,624,536	1,605,800	-1.15	30,210,636	29,991,438	-0.73
NORWAY	102,544	89,625	-12.60	2,284,202	1,394,175	-38.96
SWEDEN	332,297	218,346	-34.29	3,390,991	2,891,178	-14.74
FINLAND	83,094	63,838	-23.17	2,692,989	1,215,387	-54.87
IRELAND	163,458	161,968	-0.91	2,486,845	2,516,819	1.21
ITALY	5,442,149	5,950,350	9.34	93,574,942	92,006,842	-1.68
SPAIN	1,783,965	1,199,056	-32.79	24,647,741	16,897,613	-31.44
PORTUGAL	159,744	47,512	-70.26	4,182,603	1,186,987	-71.62
ICELAND	1,372	1,367	-0.36	17,284	32,322	87.01
GREECE	500,351	413,420	-17.37	7,098,792	6,177,479	-12.98
HUNGARY	46,630	49,978	7.18	533,387	802,511	50.46
POLAND	74,479	64,165	-13.85	723,736	938,842	29.72
ROMANIA	1,461	7,993	447.09	40,445	103,035	154.75
BULGARIA	40,631	38,327	-5.67	263,400	272,627	3.50
YUGOSLAVIA	70,813	43,879	-38.04	1,153,472	566,029	-50.93
AZERBAIJAN	0	4,445	-	0	11,508	-
KAZAKHSTAN	8,485	7,178	-15.40	163,374	128,356	-21.43
KYRGYZSTAN	523	0	-100.00	4,478	0	-100.00
UKRAINE	185,601	106,426	-42.66	2,701,562	1,720,696	-36.31
LITHUANIA	9,038	1,318	-85.42	285,674	59,480	-79.18
LATVIA	9,182	4,683	-49.00	92,594	43,188	-53.36
ESTONIA	3,951	3,236	-18.10	48,383	20,940	-56.72
CROATIA	20,223	24,218	19.75	286,239	248,419	-13.21
BOSNIA AND HERZEGOVINA	1,274	0	-100.00	12,932	0	-100.00
MALTA	93	3,937	4,133.33	1,848	27,333	1,379.06
SLOVAKIA	318,151	226,890	-28.68	11,849,249	9,234,615	-22.07
SLOVENIA	138,663	158,481	14.29	1,503,020	1,667,151	10.92
CZECH REPUBLIC	68,444	84,840	23.96	913,698	1,309,002	43.26
RUSSIA FEDERATION	854,110	649,003	-24.01	12,652,858	10,512,792	-16.91
<b>-PRODUK KERAMIK</b>	<b>342,326,764</b>	<b>281,111,217</b>	<b>-17.88</b>	<b>212,826,832</b>	<b>168,290,558</b>	<b>-20.93</b>
JAPAN	5,184,928	3,287,138	-36.60	18,367,030	11,568,820	-37.01
HONG KONG	607,571	873,724	43.81	1,424,791	1,829,817	28.43
KOREA, REPUBLIC OF	38,085,550	32,265,810	-15.28	15,517,803	11,904,093	-23.29
TAIWAN	31,090,645	17,284,393	-44.41	10,504,765	5,861,395	-44.20
CHINA	629,718	346,726	-44.94	2,143,931	1,051,974	-50.93
MACAU	24,284	32,168	32.47	220,620	467,323	111.82
PAPUA NEW GUINEA	187,353	345,596	84.46	49,173	79,318	61.30
THAILAND	22,675,578	24,649,141	8.70	8,622,812	7,615,163	-11.69
SINGAPORE	3,290,932	3,936,256	19.61	2,808,507	4,174,780	48.65
PHILIPPINES	9,440,396	13,201,066	39.84	2,625,492	2,748,669	4.69
MALAYSIA	38,222,715	35,178,781	-7.96	9,318,545	9,068,465	-2.68
MYANMAR (FORM. BURMA)	994,852	1,015,473	2.07	158,714	188,673	18.88
CAMBODIA	4,666,818	2,851,514	-38.90	990,057	724,674	-26.80
BRUNEI DARUSSALAM	2,983,169	2,579,679	-13.53	844,288	707,543	-16.20
LAO PEOPLE'S DEMOCRATIC REPL	0	19,762	-	0	16,446	-
NEPAL	43,977	54,381	23.66	26,520	34,601	30.47
BHUTAN	0	496	-	0	1,976	-
VIET NAM	2,053,808	1,896,258	-7.67	859,073	857,382	-0.20

TABEL 5. PERKEMBANGAN EKSPOR INDONESIA MENURUT KOMODITI DAN NEGARA TUJUAN

JENIS BARANG	BERAT BERSIH (KG)		PERUB	NILAI FOB (US \$)		PERUB
	JAN-AGT 2008	JAN-AGT 2009	%	JAN-AGT 2008	JAN-AGT 2009	%
	(1)	(2)	(3)	(4)	(5)	(6)
MALDIVES	3,490,018	511,495	-85.34	920,169	267,389	-70.94
INDIA	1,572,927	1,378,697	-12.35	2,690,974	2,423,722	-9.93
PAKISTAN	12,285,574	6,865,130	-44.12	2,533,905	1,374,233	-45.77
BANGLADESH	382,599	222,156	-41.94	128,683	156,527	21.64
SRI LANKA	13,222,459	7,942,257	-39.93	2,539,422	1,556,829	-38.69
AFGHANISTAN	467,639	326,476	-30.19	75,515	55,841	-26.05
IRAQ	243,662	1,062,326	335.98	75,251	228,292	203.37
IRAN (ISLAMIC REPUBLIC OF)	139,843	107,601	-23.06	505,926	288,799	-42.92
SAUDI ARABIA	13,442,193	18,020,085	34.06	2,703,069	4,042,924	49.57
ISRAEL	1,888,724	1,277,243	-32.38	464,643	603,376	29.86
KUWAIT	940,167	701,028	-25.44	228,267	231,107	1.24
JORDAN	1,743,148	136,338	-92.18	376,484	44,825	-88.09
LEBANON	150,128	47,411	-68.42	128,073	133,414	4.17
YEMEN	694,904	2,926,456	321.13	175,208	802,950	358.28
OMAN	51,197	21,814	-57.39	23,199	32,589	40.48
SYRIA ARAB REPUBLIC	4,638	883	-80.96	23,448	7,235	-69.14
TURKEY	1,711,679	1,554,547	-9.18	1,825,054	1,166,519	-36.08
UNITED ARAB EMIRATES	7,796,885	3,148,800	-59.61	4,734,629	2,658,798	-43.84
QATAR	4,067,610	583,817	-85.65	1,730,480	617,453	-64.32
BAHRAIN	566,204	359,609	-36.49	311,286	219,488	-29.49
CYPRUS	21,344	6,894	-67.70	32,684	12,972	-60.31
EGYPT	408,474	731,698	79.13	470,459	943,830	100.62
LIBYAN ARAB JAMAHIRIYA	20,840	8,270	-60.32	56,487	13,164	-76.70
MOROCCO	32,564	35,308	8.43	18,892	23,744	25.68
TUNISIA	14,380	47,216	228.34	35,123	70,970	102.06
ALGERIA	0	1,159	-	0	591	-
SUDAN	27,981	7,311	-73.87	27,385	21,166	-22.71
NAMIBIA	84	39	-53.57	254	93	-63.39
ETHIOPIA	663	424,212	63,883.71	525	54,120	10,208.57
TANZANIA, UNITED REPUBLIC OF	166,555	22,780	-86.32	23,345	10,737	-54.01
MADAGASCAR	4,397	184,473	4,095.43	6,307	76,496	1,112.87
KENYA	633	676	6.79	259	1,748	574.90
REUNION	1,374,218	2,588,224	88.34	356,013	572,330	60.76
MOZAMBIQUE	742	31,416	4,133.96	432	53,092	12,189.81
BOTSWANA	84,425	126,479	49.81	14,840	26,902	81.28
TOGO	17,539	29,571	68.60	3,858	10,701	177.37
GUINEA	0	3,077	-	0	5,958	-
ANGOLA	440,694	439,803	-0.20	147,960	142,479	-3.70
CONGO	0	124	-	0	278	-
CAMEROON	128	7,915	6,083.59	74	2,702	3,551.35
NIGERIA	236,166	562,344	138.11	187,755	280,974	49.65
GABON	544	154,540	28,308.09	1,669	35,115	2,003.95
COTE D'IVOIRE	10,392	162	-98.44	13,326	254	-98.09
SENEGAL	108	3,368	3,018.52	136	3,193	2,247.79
MAURITANIA	70,537	8,420	-88.06	13,839	3,000	-78.32
BENIN	2,486	7,182	188.90	1,696	36,539	2,054.42
GAMBIA	0	62	-	0	58	-
U.S. VIRGIN ISLANDS	62	456	635.48	36	1,978	5,394.44
SEYCHELLES	25,591	22,337	-12.72	110,422	59,697	-45.94
NIGER	66	0	-100.00	116	0	-100.00
DJIBOUTI	26,231	49,416	88.39	10,618	21,633	103.74
SAO TOME AND PRINCIPE	1,780	16,283	814.78	1,500	6,220	314.67
SWAZILAND	3,382	0	-100.00	1,870	0	-100.00
SOUTH AFRICA	13,404,324	7,324,656	-45.36	22,222,978	4,298,385	-80.66
MAURITIUS	4,305,037	4,999,265	16.13	1,042,991	1,079,334	3.48
VIRGIN ISLANDS (BRITISH)	2,023	235	-88.38	2,274	83	-96.35
AUSTRALIA	24,805,534	26,544,435	7.01	10,903,124	20,045,548	83.85
NEW ZEALAND	1,355,793	749,319	-44.73	703,318	347,980	-50.52
MICRONESIA, FEDERATED STATES	144	0	-100.00	736	0	-100.00
GUAM	6,056	4,027	-33.50	9,366	8,162	-12.86
PALAU	25,818	16	-99.94	8,190	327	-96.01
NEW CALEDONIA	43,658	23,227	-46.80	32,353	24,812	-23.31
NORTHERN MARIANA ISLANDS	0	35	-	0	108	-
SAINT VINCENT AND THE GRENAD	1,023	177	-82.70	1,831	2,713	48.17
VANUATU	113,020	119,684	5.90	129,126	35,516	-72.50
WALLIS AND FUTUNA ISLANDS	692	100	-85.55	1,278	185	-85.52
AMERICAN SAMOA	132,856	70,613	-46.85	37,081	18,479	-50.17
COOK ISLANDS	27,753	1,015	-96.34	14,575	1,681	-88.47
FIJI	326,186	294,447	-9.73	129,543	115,774	-10.63
SAMOA	121,483	125,901	3.64	27,852	34,745	24.75
SOLOMON ISLANDS	474	0	-100.00	1,265	0	-100.00
TONGA	7,265	1	-99.99	16,387	6,568	-59.92
EAST TIMOR	681,023	1,873,524	175.10	458,665	1,469,829	220.46
UNITED STATES	26,450,818	16,166,414	-38.88	36,580,627	29,580,361	-19.14

TABEL 5. PERKEMBANGAN EKSPOR INDONESIA MENURUT KOMODITI DAN NEGARA TUJUAN

JENIS BARANG	BERAT BERSIH (KG)		PERUB	NILAI FOB (US \$)		PERUB
	JAN-AGT 2008	JAN-AGT 2009	%	JAN-AGT 2008	JAN-AGT 2009	%
	(1)	(2)	(3)	(4)	(5)	(6)
CANADA	4,623,280	2,891,364	-37.46	3,376,972	2,917,878	-13.59
MEXICO	132,811	47,460	-64.27	306,226	162,978	-46.78
GUATEMALA	1,341	393	-70.69	6,458	1,705	-73.60
HONDURAS	19,469	0	-100.00	11,807	0	-100.00
NICARAGUA	2,248	0	-100.00	3,515	0	-100.00
PANAMA	560,080	252,705	-54.88	156,145	66,531	-57.39
SURINAME	0	313	-	0	450	-
CHILE	310,576	57,153	-81.60	167,054	36,124	-78.38
VENEZUELA	261	2,426	829.50	525	6,326	1,104.95
ARGENTINA	34,684	25,333	-26.96	50,823	57,340	12.82
BRAZIL	24,047	83,942	249.07	53,622	30,782	-42.59
COLOMBIA	60,854	37,764	-37.94	63,136	48,755	-22.78
BOLIVIA	24,089	25,001	3.79	6,104	6,498	6.45
URUGUAY	24,013	25,704	7.04	7,309	8,250	12.87
ECUADOR	4	3,042	75,950.00	8	1,940	24,150.00
PERU	230,750	189,425	-17.91	102,536	74,637	-27.21
TRINIDAD AND TOBAGO	173,856	2,043	-98.82	55,910	5,869	-89.50
BAHAMAS	19,040	20,236	6.28	9,894	13,185	33.26
JAMAICA	1,136,411	478,841	-57.86	348,240	155,765	-55.27
PUERTO RICO	467,484	530,432	13.47	228,651	235,217	2.87
BELIZE	140	417	197.86	577	1,250	116.64
DOMINICAN REPUBLIC	17,273	10,637	-38.42	36,554	32,180	-11.97
COSTA RICA	65,150	31,581	-51.53	28,539	9,269	-67.52
HAITI	0	378	-	0	636	-
BARBADOS	7,336	1,021	-86.08	9,394	818	-91.29
ANTIGUA AND BARBUDA	25,275	2,994	-88.15	9,246	6,726	-27.26
ANGUILLA	0	116	-	0	189	-
ARUBA	510	237	-53.53	1,641	292	-82.21
BERMUDA	414	392	-5.31	2,890	1,467	-49.24
CAYMAN ISLANDS	187	1,215	549.73	50	1,412	2,724.00
FRENCH GUIANA	4,064	2,556	-37.11	8,106	8,765	8.13
FRENCH POLYNESIA	602,106	61,441	-89.80	89,020	45,511	-48.88
GRENADA	71,043	52,150	-26.59	25,500	20,545	-19.43
MARTINIQUE	132,499	54,205	-59.09	30,398	14,796	-51.33
NETHERLANDS ANTILLES	16,566	25,649	54.83	9,320	19,497	109.20
SAINT LUCIA	1,267	0	-100.00	7,208	0	-100.00
TURKS AND CAICOS ISLANDS	489	37	-92.43	830	109	-86.87
GUADELOUPE	233,341	361,367	54.87	49,679	84,601	70.30
SAINT KITTS AND NEVIS	566	317	-43.99	233	442	89.70
UNITED KINGDOM	7,305,359	5,860,363	-19.78	12,364,449	9,142,596	-26.06
NETHERLANDS	1,574,336	1,187,747	-24.56	1,970,491	1,301,286	-33.96
FRANCE	1,203,442	1,664,398	38.30	1,872,391	2,450,859	30.89
GERMANY, FED. REP. OF	969,398	533,816	-44.93	1,291,009	1,980,433	53.40
AUSTRIA	10,160	13,336	31.26	18,854	23,203	23.07
BELGIUM	2,625,986	3,458,355	31.70	5,151,085	3,812,636	-25.98
SWITZERLAND	72,033	44,010	-38.90	244,458	165,061	-32.48
MONACO	11	72,641	660,272.73	39	16,149	41,307.69
DENMARK	107,953	49,157	-54.46	115,028	131,415	14.25
NORWAY	1,754,985	1,132,039	-35.50	1,023,408	609,179	-40.48
SWEDEN	2,353,011	1,448,354	-38.45	1,864,935	1,205,798	-35.34
FINLAND	121,119	94,998	-21.57	911,143	708,818	-22.21
IRELAND	155,923	188,305	20.77	254,643	368,112	44.56
ITALY	6,415,136	4,658,374	-27.38	5,184,118	4,113,746	-20.65
SPAIN	967,635	539,361	-44.26	1,357,814	1,091,968	-19.58
PORTUGAL	27,178	15,250	-43.89	40,936	17,812	-56.49
GREECE	2,275,413	1,968,416	-13.49	873,048	627,443	-28.13
ANDORRA	26,450	0	-100.00	8,988	0	-100.00
DEMOCRATIC REPUBLIC OF THE C	0	127,794	-	0	27,427	-
HUNGARY	15,264	20,009	31.09	24,819	33,174	33.66
POLAND	1,181,474	293,550	-75.15	261,313	92,967	-64.42
ROMANIA	8,865	4,721	-46.75	20,221	6,234	-69.17
BULGARIA	9,320	9,087	-2.50	15,790	9,638	-38.96
YUGOSLAVIA	6,337	2,344	-63.01	67,699	4,828	-92.87
ALBANIA	46	0	-100.00	72	0	-100.00
ARMENIA	4,821	0	-100.00	9,943	0	-100.00
AZERBAIJAN	110	74	-32.73	829	400	-51.75
KAZAKHSTAN	39	0	-100.00	144	0	-100.00
UKRAINE	2,120,401	338,326	-84.04	930,371	167,104	-82.04
LITHUANIA	626	0	-100.00	548	0	-100.00
LATVIA	0	84	-	0	843	-
ESTONIA	64,479	893	-98.62	19,289	1,683	-91.27
GEORGIA	2,882	4,064	41.01	9,909	63,795	543.81
CROATIA	115,113	88,105	-23.46	122,173	49,551	-59.44
BOSNIA AND HERZEGOVINA	379	0	-100.00	1,773	0	-100.00

TABEL 5. PERKEMBANGAN EKSPOR INDONESIA MENURUT KOMODITI DAN NEGARA TUJUAN

JENIS BARANG	BERAT BERSIH (KG)		PERUB	NILAI FOB (US \$)		PERUB
	JAN-AGT 2008	JAN-AGT 2009	%	JAN-AGT 2008	JAN-AGT 2009	%
	(1)	(2)	(3)	(4)	(5)	(6)
MALTA	333,573	176,170	-47.19	95,519	67,922	-28.89
SLOVAKIA	1,384	16,422	1,086.56	2,964	19,823	568.79
SLOVENIA	1,904	840	-55.88	2,666	1,613	-39.50
CZECH REPUBLIC	1,105,201	859,454	-22.24	367,855	294,413	-19.96
REP. OF MACEDONIA	0	23,050	-	0	4,781	-
RUSSIA FEDERATION	517,016	106,186	-79.46	524,732	222,367	-57.62
<b>-EMAS BATANGAN</b>	<b>19,768</b>	<b>17,453</b>	<b>-11.71</b>	<b>582,024,076</b>	<b>498,461,183</b>	<b>-14.36</b>
JAPAN	80	70	-12.50	2,200,637	2,068,717	-5.99
HONG KONG	3,039	4,053	33.37	91,534,749	118,857,157	29.85
KOREA, REPUBLIC OF	0	1	-	0	18,175	-
SINGAPORE	8,470	5,422	-35.99	246,938,606	155,830,392	-36.90
MALAYSIA	618	588	-4.85	18,822,339	16,931,753	-10.04
INDIA	0	100	-	0	2,978,834	-
UNITED ARAB EMIRATES	0	580	-	0	12,886,668	-
AUSTRALIA	7,548	4,540	-39.85	222,205,298	132,235,741	-40.49
UNITED STATES	0	386	-	0	6,599,622	-
GERMANY, FED. REP. OF	0	2	-	0	28,822	-
SWITZERLAND	0	1,528	-	0	46,452,481	-
ITALY	13	183	1,307.69	322,447	3,572,821	1,008.03
<b>-PESAWAT UDARA DAN BAGIANNY</b>	<b>3,047,843</b>	<b>2,755,485</b>	<b>-9.59</b>	<b>75,638,266</b>	<b>181,559,575</b>	<b>140.04</b>
JAPAN	7,356	3,062	-58.37	481,871	98,119	-79.64
HONG KONG	14,894	36,632	145.95	2,780,232	4,018,506	44.54
KOREA, REPUBLIC OF	218,023	105,150	-51.77	1,047,554	908,065	-13.32
TAIWAN	6,547	15,303	133.74	192,250	1,626,668	746.12
CHINA	6,222	5,548	-10.83	1,103,849	667,426	-39.54
THAILAND	533,041	5,411	-98.98	7,788,796	1,645,891	-78.87
SINGAPORE	682,819	243,989	-64.27	14,989,491	38,138,475	154.43
PHILIPPINES	33,863	405	-98.80	42,402	2,452	-94.22
MALAYSIA	499,062	170,862	-65.76	4,997,712	22,333,819	346.88
CAMBODIA	125	0	-100.00	2,000	0	-100.00
BRUNEI DARUSSALAM	747	78,530	10,412.72	60,082	15,372,004	25,485.04
NEPAL	80	0	-100.00	1,500	0	-100.00
VIET NAM	0	259	-	0	10,744	-
INDIA	5,309	36,150	580.92	393,076	1,500,000	281.61
PAKISTAN	190,799	40,598	-78.72	2,780,776	526,516	-81.07
BANGLADESH	140,427	21,418	-84.75	1,514,700	2,000,001	32.04
SRI LANKA	603	380	-36.98	9,095	4,728	-48.02
IRAN (ISLAMIC REPUBLIC OF)	0	192,871	-	0	3,955,445	-
SAUDI ARABIA	31,573	216,483	585.66	312,211	2,066,581	561.92
ISRAEL	150	0	-100.00	1,000	0	-100.00
JORDAN	1,517	0	-100.00	544,500	0	-100.00
YEMEN	336	305	-9.23	18,690	32,408	73.40
OMAN	31,541	185,085	486.81	67,750	3,014,821	4,349.92
TURKEY	438	35	-92.01	308,505	20,047	-93.50
UNITED ARAB EMIRATES	16,327	21,060	28.99	420,233	307,260	-26.88
SUDAN	0	11	-	0	1,500	-
KENYA	7,948	611	-92.31	170,055	66,000	-61.19
NIGERIA	0	217,929	-	0	2,044,600	-
BURKINA FASO	174	49	-71.84	6,255	1,014	-83.79
SOUTH AFRICA	26,756	286,502	970.80	2,395,527	10,007,870	317.77
MALAWI	51	0	-100.00	850	0	-100.00
AUSTRALIA	9,697	35,035	261.30	1,465,667	1,851,004	26.29
NEW ZEALAND	8,758	9,401	7.34	314,162	1,570,400	399.87
NEW CALEDONIA	0	7	-	0	10	-
VANUATU	0	23	-	0	2	-
FIJI	173	0	-100.00	949	0	-100.00
EAST TIMOR	0	5,143	-	0	24,436	-
UNITED STATES	114,191	312,057	173.28	5,553,671	10,837,112	95.13
CANADA	1,734	3,204	84.78	478,620	724,470	51.37
CHILE	64	0	-100.00	1,540	0	-100.00
BRAZIL	14,232	0	-100.00	3,936	0	-100.00
COLOMBIA	11,342	4	-99.96	350	12,454	3,458.29
BOLIVIA	20,000	0	-100.00	20,000	0	-100.00
TRINIDAD AND TOBAGO	3	0	-100.00	9	0	-100.00
FRENCH POLYNESIA	97	409	321.65	120	160	33.33
UNITED KINGDOM	108,380	141,862	30.89	15,286,323	45,157,937	195.41
NETHERLANDS	34,263	26,615	-22.32	1,978,286	1,670,516	-15.56
FRANCE	12,288	21,630	76.03	1,707,160	1,452,145	-14.94
GERMANY, FED. REP. OF	100,756	10,723	-89.36	1,096,754	781,297	-28.76
BELGIUM	862	8,276	860.09	125,491	731,666	483.04
SWITZERLAND	6,712	9,274	38.17	359,238	281,125	-21.74
LUXEMBOURG	45	0	-100.00	5,500	0	-100.00

TABEL 5. PERKEMBANGAN EKSPOR INDONESIA MENURUT KOMODITI DAN NEGARA TUJUAN

JENIS BARANG	BERAT BERSIH (KG)		PERUB	NILAI FOB (US \$)		PERUB
	JAN-AGT 2008	JAN-AGT 2009	%	JAN-AGT 2008	JAN-AGT 2009	%
	(1)	(2)	(3)	(4)	(5)	(6)
DENMARK	61	963	1,478.69	9,916	132,240	1,233.60
NORWAY	3,154	0	-100.00	916,500	0	-100.00
SWEDEN	2,100	1,237	-41.10	20,000	160,000	700.00
FINLAND	2	0	-100.00	4	0	-100.00
IRELAND	548	58,180	10,516.79	66,864	113,562	69.84
ITALY	3,165	4,359	37.73	131,165	84,610	-35.49
SPAIN	125,944	8,279	-93.43	3,070,686	3,595,340	17.09
PORTUGAL	4,000	1	-99.98	5,000	119	-97.62
ICELAND	33	0	-100.00	470	0	-100.00
GREECE	96	214,000	222,816.67	2,400	2,000,000	83,233.33
BULGARIA	750	0	-100.00	15,000	0	-100.00
UKRAINE	356	0	-100.00	3,000	0	-100.00
CZECH REPUBLIC	24	0	-100.00	20	0	-100.00
RUSSIA FEDERATION	7,285	165	-97.74	568,503	8,010	-98.59
<b>-KAPAL LAUT DAN SEJENISNYA</b>	<b>309,851,864</b>	<b>261,748,325</b>	<b>-15.52</b>	<b>571,621,737</b>	<b>860,851,121</b>	<b>50.60</b>
JAPAN	33,179	115	-99.65	148,030	2,176	-98.53
HONG KONG	13,818	0	-100.00	9,762	0	-100.00
KOREA, REPUBLIC OF	3,200	16,000	400.00	3,200	3,248	1.50
TAIWAN	0	3,338	-	0	651	-
CHINA	0	14,169,420	-	0	243,813,580	-
PAPUA NEW GUINEA	0	4,000	-	0	1,351	-
THAILAND	12,638,488	3,188,177	-74.77	16,469,924	3,839,073	-76.69
SINGAPORE	220,739,862	188,304,639	-14.69	393,843,757	501,826,032	27.42
PHILIPPINES	0	2,013,152	-	0	5,730,909	-
MALAYSIA	29,735,781	10,819,402	-63.61	71,347,582	35,848,598	-49.75
BRUNEI DARUSSALAM	0	78,816	-	0	55,473	-
VIET NAM	35,377,713	7,251,517	-79.50	47,738,718	7,317,625	-84.67
MALDIVES	0	90,560	-	0	66,934	-
INDIA	124,000	2,332,000	1,780.65	4,638,000	2,757,960	-40.54
BANGLADESH	0	300	-	0	500	-
SRI LANKA	0	2,752,000	-	0	8,619,048	-
SAUDI ARABIA	12,945	0	-100.00	45,015	0	-100.00
KUWAIT	0	11,998	-	0	60,500	-
YEMEN	19,500	0	-100.00	22,991	0	-100.00
TURKEY	110	0	-100.00	6,000	0	-100.00
UNITED ARAB EMIRATES	627,452	2,517,892	301.29	726,682	2,635,451	262.67
QATAR	2,189	5,134	134.54	104,738	31,902	-69.54
BAHRAIN	0	516,000	-	0	571,361	-
NIGERIA	0	3,053,600	-	0	5,255,471	-
SOUTH AFRICA	30	482	1,506.67	100	12,650	12,550.00
AUSTRALIA	7,244,019	4,686,472	-35.31	5,412,423	6,800,162	25.64
NEW ZEALAND	549,000	0	-100.00	1,200,000	0	-100.00
FIJI	721,000	4,227,000	486.27	1,350,000	25,006,713	1,752.35
EAST TIMOR	0	5,263	-	0	58,790	-
UNITED STATES	8,049	4,235	-47.38	61,000	215,330	253.00
CANADA	0	12,000,000	-	0	3,500,000	-
MEXICO	0	1,406	-	0	443	-
PANAMA	288,000	0	-100.00	451,228	0	-100.00
COLOMBIA	0	39,200	-	0	45,269	-
TRINIDAD AND TOBAGO	0	625,000	-	0	1,428,006	-
UNITED KINGDOM	1,106	3,026,457	273,539.87	62,800	5,330,266	8,387.68
NETHERLANDS	2,750	1	-99.96	10,000	20	-99.80
FRANCE	2,965	92	-96.90	201,058	7,000	-96.52
GERMANY, FED. REP. OF	0	3,009	-	0	2,793	-
DENMARK	600	960	60.00	418	800	91.39
SWEDEN	2,450	0	-100.00	2,500	0	-100.00
SPAIN	658	0	-100.00	15,811	0	-100.00
CROATIA	0	68	-	0	436	-
MALTA	1,703,000	0	-100.00	27,750,000	0	-100.00
CZECH REPUBLIC	0	620	-	0	4,600	-
<b>-PERLENGKAPAN OLAHRAGA DAN</b>	<b>21,095,445</b>	<b>19,600,381</b>	<b>-7.09</b>	<b>186,668,413</b>	<b>166,609,707</b>	<b>-10.75</b>
JAPAN	905,916	907,120	0.13	18,446,683	13,332,955	-27.72
HONG KONG	271,502	391,957	44.37	2,836,966	3,741,133	31.87
KOREA, REPUBLIC OF	237,163	291,549	22.93	1,347,095	1,511,761	12.22
TAIWAN	64,466	63,632	-1.29	135,808	124,280	-8.49
CHINA	624,180	504,383	-19.19	5,570,724	3,939,794	-29.28
MONGOLIA	1,065	0	-100.00	15,936	0	-100.00
PAPUA NEW GUINEA	1,553	530	-65.87	9,745	3,690	-62.13
THAILAND	30,768	32,238	4.78	143,249	176,320	23.09
SINGAPORE	377,458	380,166	0.72	7,237,640	4,759,869	-34.23
PHILIPPINES	116,174	39,201	-66.26	270,335	252,138	-6.73
MALAYSIA	560,148	200,268	-64.25	4,130,603	1,518,248	-63.24

TABEL 5. PERKEMBANGAN EKSPOR INDONESIA MENURUT KOMODITI DAN NEGARA TUJUAN

JENIS BARANG	BERAT BERSIH (KG)		PERUB	NILAI FOB (US \$)		PERUB
	JAN-AGT 2008	JAN-AGT 2009	%	JAN-AGT 2008	JAN-AGT 2009	%
	(1)	(2)	(3)	(4)	(5)	(6)
CAMBODIA	1,371	0	-100.00	56,754	0	-100.00
BRUNEI DARUSSALAM	7,865	1,893	-75.93	23,994	19,720	-17.81
VIET NAM	24,316	5,713	-76.51	281,658	45,568	-83.82
MALDIVES	3,729	791	-78.79	6,524	3,096	-52.54
INDIA	68,144	73,475	7.82	543,310	765,674	40.93
PAKISTAN	118,100	89,477	-24.24	356,770	231,955	-34.98
SRI LANKA	115,477	69,599	-39.73	115,376	68,311	-40.79
IRAN (ISLAMIC REPUBLIC OF)	11,165	10,149	-9.10	21,914	51,715	135.99
SAUDI ARABIA	326,984	250,526	-23.38	577,955	585,271	1.27
ISRAEL	16,714	14,452	-13.53	163,329	113,489	-30.52
KUWAIT	3,052	8,106	165.60	22,432	42,663	90.19
JORDAN	64,295	21,486	-66.58	153,040	88,350	-42.27
LEBANON	9,701	19,363	99.60	29,564	54,760	85.23
YEMEN	683	0	-100.00	1,920	0	-100.00
OMAN	300	0	-100.00	639	0	-100.00
SYRIA ARAB REPUBLIC	0	350	-	0	550	-
TURKEY	64,210	7,925	-87.66	489,051	43,996	-91.00
UNITED ARAB EMIRATES	180,613	176,826	-2.10	1,392,743	1,109,415	-20.34
QATAR	1,854	0	-100.00	17,938	0	-100.00
BAHRAIN	3,535	0	-100.00	6,835	0	-100.00
CYPRUS	436	1,326	204.13	2,733	4,730	73.07
EGYPT	23,252	13,142	-43.48	182,453	91,472	-49.87
MOROCCO	5,241	8,178	56.04	36,406	75,971	108.68
ALGERIA	70,173	29,471	-58.00	178,508	86,013	-51.82
SUDAN	35,856	24,887	-30.59	139,929	143,444	2.51
MADAGASCAR	0	2,993	-	0	1,110	-
KENYA	4,447	0	-100.00	39,640	0	-100.00
REUNION	3,970	826	-79.19	14,768	7,310	-50.50
GUINEA	0	836	-	0	9,877	-
ANGOLA	7,412	9,626	29.87	7,009	6,338	-9.57
NIGERIA	21,867	53,694	145.55	105,235	272,652	159.09
GABON	390	0	-100.00	170	0	-100.00
SENEGAL	0	443	-	0	410	-
BENIN	22,862	140	-99.39	118,811	192	-99.84
U.S. VIRGIN ISLANDS	0	89	-	0	825	-
SOUTH AFRICA	31,628	46,640	47.46	189,159	293,840	55.34
MAURITIUS	1,539	566	-63.22	46,589	673	-98.56
AUSTRALIA	732,850	768,314	4.84	3,861,886	5,464,165	41.49
NEW ZEALAND	114,503	92,972	-18.80	493,540	508,634	3.06
NEW CALEDONIA	59	0	-100.00	857	0	-100.00
FIJI	1,338	2,325	73.77	7,676	9,746	26.97
EAST TIMOR	4,951	46,115	831.43	5,294	39,701	649.92
UNITED STATES	6,269,744	6,491,147	3.53	55,271,851	52,805,266	-4.46
CANADA	317,995	341,446	7.37	2,689,703	2,907,963	8.11
MEXICO	823,840	624,924	-24.14	7,051,671	5,831,466	-17.30
GUATEMALA	5,889	0	-100.00	61,897	0	-100.00
PANAMA	14,620	39,416	169.60	145,883	341,476	134.08
CHILE	34,250	68,796	100.86	207,115	680,855	228.73
VENEZUELA	117,647	104,860	-10.87	1,060,837	1,021,910	-3.67
ARGENTINA	123,350	102,055	-17.26	1,031,896	867,323	-15.95
BRAZIL	681,554	424,122	-37.77	5,829,485	3,861,242	-33.76
COLOMBIA	33,566	34,884	3.93	291,373	324,767	11.46
URUGUAY	1,021	0	-100.00	4,956	0	-100.00
PARAGUAY	3,341	0	-100.00	21,600	0	-100.00
ECUADOR	3,740	4,462	19.30	38,559	53,975	39.98
PERU	12,203	34,004	178.65	106,993	249,430	133.13
PUERTO RICO	0	96	-	0	200	-
EL SALVADOR	138,304	13,727	-90.07	163,580	138,162	-15.54
COSTA RICA	0	923	-	0	11,404	-
HAITI	0	4,327	-	0	12,508	-
FRENCH POLYNESIA	1,022	259	-74.66	15,216	288	-98.11
NETHERLANDS ANTILLES	0	5,922	-	0	110,889	-
UNITED KINGDOM	1,821,647	2,118,980	16.32	12,670,602	15,369,786	21.30
NETHERLANDS	611,406	607,730	-0.60	5,427,818	5,859,688	7.96
FRANCE	928,388	1,026,994	10.62	7,502,916	8,153,027	8.66
GERMANY, FED. REP. OF	1,011,817	1,196,441	18.25	10,811,589	12,797,237	18.37
AUSTRIA	56,051	42,955	-23.36	734,905	521,411	-29.05
BELGIUM	611,943	153,101	-74.98	5,793,333	1,824,974	-68.50
SWITZERLAND	53,666	79,116	47.42	413,151	540,348	30.79
DENMARK	96,900	114,664	18.33	1,032,458	1,064,519	3.11
NORWAY	17,783	20,247	13.86	153,764	152,050	-1.11
SWEDEN	252,188	182,909	-27.47	2,026,118	1,184,243	-41.55
FINLAND	46,391	26,246	-43.42	281,672	313,392	11.26
IRELAND	28,983	24,825	-14.35	158,076	157,859	-0.14

TABEL 5. PERKEMBANGAN EKSPOR INDONESIA MENURUT KOMODITI DAN NEGARA TUJUAN

JENIS BARANG	BERAT BERSIH (KG)		PERUB	NILAI FOB (US \$)		PERUB
	JAN-AGT 2008	JAN-AGT 2009	%	JAN-AGT 2008	JAN-AGT 2009	%
	(1)	(2)	(3)	(4)	(5)	(6)
ITALY	509,507	311,969	-38.77	4,898,712	2,842,547	-41.97
SPAIN	178,196	128,049	-28.14	1,791,951	1,265,476	-29.38
PORTUGAL	19,004	25,465	34.00	286,604	363,258	26.75
ICELAND	4,382	2,494	-43.09	59,760	34,011	-43.09
GREECE	78,543	124,289	58.24	735,650	1,084,600	47.43
HUNGARY	36,400	15,321	-57.91	242,503	189,072	-22.03
POLAND	141,145	73,172	-48.16	1,167,564	722,268	-38.14
ROMANIA	14,231	8,582	-39.70	142,484	77,814	-45.39
BULGARIA	2,555	0	-100.00	23,519	0	-100.00
YUGOSLAVIA	6,129	0	-100.00	35,102	0	-100.00
BELARUS	8,837	1,291	-85.39	41,123	15,660	-61.92
KAZAKHSTAN	2,434	6,176	153.74	26,590	67,505	153.87
UKRAINE	44,243	8,668	-80.41	427,502	94,128	-77.98
UZBEKISTAN	173	0	-100.00	3,319	0	-100.00
LITHUANIA	0	64	-	0	1,505	-
LATVIA	1,856	5,534	198.17	23,554	53,841	128.59
ESTONIA	2,593	622	-76.01	26,284	6,000	-77.17
CROATIA	27,061	37,649	39.13	139,577	118,840	-14.86
MALTA	0	184	-	0	2,600	-
SLOVAKIA	5,208	3,743	-28.13	77,862	32,775	-57.91
SLOVENIA	4,971	14,515	191.99	19,694	87,007	341.79
CZECH REPUBLIC	346,223	151,311	-56.30	3,206,322	1,466,143	-54.27
RUSSIA FEDERATION	247,230	127,947	-48.25	2,456,527	1,325,175	-46.05
<b>-PENA DAN PENSIL</b>	<b>6,902,185</b>	<b>5,805,303</b>	<b>-15.89</b>	<b>49,984,457</b>	<b>46,703,946</b>	<b>-6.56</b>
JAPAN	239,335	83,260	-65.21	2,475,982	924,733	-62.65
HONG KONG	38,878	31,823	-18.15	400,301	316,311	-20.98
KOREA, REPUBLIC OF	40,925	30,251	-26.08	421,704	319,596	-24.21
TAIWAN	31,478	16,179	-48.60	284,210	169,685	-40.30
CHINA	37,919	42,099	11.02	435,401	381,971	-12.27
PAPUA NEW GUINEA	16	0	-100.00	132	0	-100.00
THAILAND	146,796	178,401	21.53	1,456,377	1,765,569	21.23
SINGAPORE	101,810	90,254	-11.35	840,718	736,071	-12.45
PHILIPPINES	151,687	180,372	18.91	959,865	1,626,807	69.48
MALAYSIA	247,062	255,502	3.42	2,464,934	2,613,196	6.01
MYANMAR (FORM. BURMA)	12,399	0	-100.00	33,360	0	-100.00
CAMBODIA	405	0	-100.00	1,611	0	-100.00
BRUNEI DARUSSALAM	235	380	61.70	374	2,725	628.61
NEPAL	22	0	-100.00	151	0	-100.00
VIET NAM	9,039	37,376	313.50	98,232	235,389	139.63
MALDIVES	5,718	4,630	-19.03	8,573	45,341	428.88
INDIA	4,038	3,554	-11.99	51,650	37,258	-27.86
PAKISTAN	5,894	10,044	70.41	43,071	77,849	80.75
BANGLADESH	65,683	68,674	4.55	605,575	609,027	0.57
SRI LANKA	260	0	-100.00	2,166	0	-100.00
IRAN (ISLAMIC REPUBLIC OF)	309,013	214,891	-30.46	2,044,813	1,917,469	-6.23
SAUDI ARABIA	252,645	334,789	32.51	2,219,493	3,060,804	37.91
ISRAEL	0	125	-	0	938	-
KUWAIT	20,031	18,691	-6.69	214,225	220,464	2.91
JORDAN	409	947	131.54	2,277	10,283	351.60
LEBANON	18,126	24,713	36.34	139,067	189,940	36.58
YEMEN	1	0	-100.00	4	0	-100.00
OMAN	14,296	21,427	49.88	143,479	233,632	62.83
SYRIA ARAB REPUBLIC	20,319	33,008	62.45	138,465	223,892	61.70
TURKEY	177,937	160,110	-10.02	1,154,843	1,098,282	-4.90
UNITED ARAB EMIRATES	89,497	106,227	18.69	790,388	1,052,161	33.12
QATAR	28,083	21,522	-23.36	304,763	207,876	-31.79
BAHRAIN	9,068	10,354	14.18	100,157	105,675	5.51
EGYPT	247,060	168,930	-31.62	1,876,365	1,497,225	-20.21
LIBYAN ARAB JAMAHIRIYA	0	658	-	0	2,680	-
MOROCCO	8,125	21,500	164.62	73,190	205,070	180.19
ALGERIA	288	2,179	656.60	1,340	10,717	699.78
SUDAN	0	56	-	0	1,100	-
TOGO	0	38,500	-	0	17,504	-
COTE D'IVOIRE	58,642	141,937	142.04	34,023	68,239	100.57
SOUTH AFRICA	77,977	30,702	-60.63	309,034	138,370	-55.22
AUSTRALIA	300,617	197,336	-34.36	1,793,422	1,485,947	-17.14
NEW ZEALAND	35,276	12,415	-64.81	316,514	112,085	-64.59
COOK ISLANDS	1,266	0	-100.00	1,979	0	-100.00
FIJI	727	606	-16.64	5,547	3,100	-44.11
EAST TIMOR	14,865	36,882	148.11	12,308	36,192	194.05
UNITED STATES	2,451,536	1,642,335	-33.01	15,325,268	12,564,644	-18.01
CANADA	22,771	17,998	-20.96	356,136	341,206	-4.19
MEXICO	387,278	355,980	-8.08	2,755,262	2,640,268	-4.17

TABEL 5. PERKEMBANGAN EKSPOR INDONESIA MENURUT KOMODITI DAN NEGARA TUJUAN

JENIS BARANG	BERAT BERSIH (KG)		PERUB	NILAI FOB (US \$)		PERUB
	JAN-AGT 2008	JAN-AGT 2009	%	JAN-AGT 2008	JAN-AGT 2009	%
	(1)	(2)	(3)	(4)	(5)	(6)
PANAMA	0	1,903	-	0	3,492	-
CHILE	1,549	2,054	32.60	23,924	31,811	32.97
ARGENTINA	5,160	958	-81.43	64,065	10,899	-82.99
BRAZIL	6,035	13,040	116.07	48,730	106,784	119.13
COLOMBIA	146,151	280,226	91.74	958,631	2,049,939	113.84
ECUADOR	12,691	15,876	25.10	98,498	121,823	23.68
PUERTO RICO	0	462	-	0	3,384	-
FRENCH POLYNESIA	73	0	-100.00	280	0	-100.00
UNITED KINGDOM	147,848	84,198	-43.05	1,287,177	688,662	-46.50
NETHERLANDS	313,565	264,306	-15.71	1,913,869	1,830,604	-4.35
FRANCE	56,467	27,174	-51.88	401,423	184,175	-54.12
GERMANY, FED. REP. OF	292,103	258,786	-11.41	2,224,460	1,965,603	-11.64
BELGIUM	807	751	-6.94	6,417	6,010	-6.34
SWITZERLAND	64	0	-100.00	341	0	-100.00
DENMARK	1,531	5,943	288.18	11,866	56,994	380.31
NORWAY	7,187	7,636	6.25	74,209	81,851	10.30
SWEDEN	72,578	53,128	-26.80	667,964	629,613	-5.74
FINLAND	943	1,333	41.36	11,703	21,616	84.70
IRELAND	32,832	22,469	-31.56	407,649	253,705	-37.76
ITALY	37,561	50,116	33.43	438,309	602,594	37.48
SPAIN	52,620	23,777	-54.81	361,749	214,715	-40.65
PORTUGAL	962	4,503	368.09	4,011	20,718	416.53
HUNGARY	0	8,036	-	0	188,912	-
POLAND	22	0	-100.00	79	0	-100.00
KAZAKHSTAN	173	0	-100.00	804	0	-100.00
LATVIA	219	0	-100.00	5,702	0	-100.00
MALTA	858	707	-17.60	11,423	11,221	-1.77
CZECH REPUBLIC	26,734	30,304	13.35	264,425	311,530	17.81
<b>-BATU SEMI PERMATA</b>	<b>23,230</b>	<b>7,294</b>	<b>-68.60</b>	<b>252,492</b>	<b>580,021</b>	<b>129.72</b>
JAPAN	178	441	147.75	31,883	99,672	212.62
HONG KONG	15	0	-100.00	96,000	0	-100.00
TAIWAN	20,000	0	-100.00	10,000	0	-100.00
SINGAPORE	235	3	-98.72	11,322	468	-95.87
MALAYSIA	730	3,040	316.44	95,429	444,948	366.26
SEYCHELLES	4	0	-100.00	12	0	-100.00
SOUTH AFRICA	127	0	-100.00	353	0	-100.00
AUSTRALIA	0	1	-	0	4,491	-
UNITED STATES	19	2,802	14,647.37	1,879	17,268	819.00
CANADA	0	13	-	0	170	-
ARGENTINA	0	718	-	0	7,713	-
BRAZIL	303	21	-93.07	266	14	-94.74
FRENCH POLYNESIA	65	123	89.23	280	900	221.43
SAINT KITTS AND NEVIS	237	0	-100.00	354	0	-100.00
FRANCE	64	0	-100.00	135	0	-100.00
ITALY	0	132	-	0	4,377	-
SPAIN	189	0	-100.00	1,366	0	-100.00
GREECE	417	0	-100.00	2,415	0	-100.00
HUNGARY	647	0	-100.00	798	0	-100.00
<b>-KOPER, TAS, DOMPET PLASTIK/TI</b>	<b>4,629,403</b>	<b>4,528,858</b>	<b>-2.17</b>	<b>33,831,071</b>	<b>32,018,105</b>	<b>-5.36</b>
JAPAN	669,036	562,050	-15.99	4,516,296	4,691,081	3.87
HONG KONG	95,954	61,386	-36.03	772,325	627,168	-18.79
KOREA, REPUBLIC OF	20,063	58,763	192.89	125,869	252,090	100.28
TAIWAN	6,589	22,211	237.09	30,625	111,912	265.43
CHINA	190,474	61,090	-67.93	1,524,888	956,164	-37.30
MACAU	40	0	-100.00	552	0	-100.00
PAPUA NEW GUINEA	3,442	77	-97.76	18,807	383	-97.96
THAILAND	39,034	38,274	-1.95	138,047	183,864	33.19
SINGAPORE	112,719	89,699	-20.42	1,271,096	954,566	-24.90
PHILIPPINES	36,611	38,554	5.31	489,201	573,237	17.18
MALAYSIA	63,298	39,494	-37.61	362,922	380,156	4.75
BRUNEI DARUSSALAM	2,502	3,273	30.82	8,607	24,475	184.36
LAO PEOPLE'S DEMOCRATIC REPL	0	6	-	0	156	-
VIET NAM	501	2,454	389.82	1,082	16,707	1,444.09
MALDIVES	3,508	1,760	-49.83	15,010	7,334	-51.14
INDIA	59,714	46,630	-21.91	291,117	250,583	-13.92
PAKISTAN	10,948	8,680	-20.72	54,186	45,976	-15.15
BANGLADESH	40,655	22,698	-44.17	112,942	62,108	-45.01
SRI LANKA	7,761	5,524	-28.82	12,492	11,576	-7.33
IRAN (ISLAMIC REPUBLIC OF)	1,385	479	-65.42	640	656	2.50
SAUDI ARABIA	39,894	64,889	62.65	167,323	268,373	60.39
ISRAEL	88	85	-3.41	180	1,491	728.33
KUWAIT	860	2,711	215.23	16,953	18,459	8.88

TABEL 5. PERKEMBANGAN EKSPOR INDONESIA MENURUT KOMODITI DAN NEGARA TUJUAN

JENIS BARANG	BERAT BERSIH (KG)		PERUB	NILAI FOB (US \$)		PERUB
	JAN-AGT 2008	JAN-AGT 2009	%	JAN-AGT 2008	JAN-AGT 2009	%
	(1)	(2)	(3)	(4)	(5)	(6)
JORDAN	1,060	0	-100.00	9,185	0	-100.00
LEBANON	796	2,985	275.00	5,245	21,633	312.45
OMAN	134	34	-74.63	129	115	-10.85
SYRIA ARAB REPUBLIC	17	0	-100.00	96	0	-100.00
TURKEY	96	135	40.63	1,412	2,283	61.69
UNITED ARAB EMIRATES	359,153	339,915	-5.36	1,615,337	1,614,860	-0.03
QATAR	2,447	0	-100.00	13,379	0	-100.00
BAHRAIN	593	0	-100.00	3,692	0	-100.00
CYPRUS	0	1,643	-	0	4,613	-
MOROCCO	1,204	14,318	1,089.20	21,718	262,535	1,108.84
TUNISIA	0	645	-	0	11,487	-
NAMIBIA	32	1,334	4,068.75	292	923	216.10
ETHIOPIA	208	0	-100.00	165	0	-100.00
TANZANIA, UNITED REPUBLIC OF	34	0	-100.00	385	0	-100.00
MADAGASCAR	493	204	-58.62	1,156	1,762	52.42
KENYA	154	1,591	933.12	1,106	12,563	1,035.90
REUNION	5,216	2,035	-60.99	11,752	8,196	-30.26
MOZAMBIQUE	73	0	-100.00	485	0	-100.00
GHANA	0	4,313	-	0	19,079	-
GUINEA	15	0	-100.00	157	0	-100.00
ANGOLA	0	28	-	0	32	-
CAMEROON	30	0	-100.00	286	0	-100.00
GABON	339	66	-80.53	282	154	-45.39
COTE D'IVOIRE	0	42	-	0	66	-
SEYCHELLES	226	195	-13.72	7,562	6,750	-10.74
UGANDA	3	2	-33.33	24	276	1,050.00
SOUTH AFRICA	28,193	52,631	86.68	66,843	110,626	65.50
COMOROS	715	0	-100.00	2,711	0	-100.00
MAURITIUS	1,326	164	-87.63	8,386	3,016	-64.04
VIRGIN ISLANDS (BRITISH)	13	144	1,007.69	84	557	563.10
AUSTRALIA	68,127	119,004	74.68	448,735	726,729	61.95
NEW ZEALAND	11,181	10,126	-9.44	49,287	22,909	-53.52
MICRONESIA, FEDERATED STATES	19	0	-100.00	101	0	-100.00
GUAM	643	75	-88.34	4,657	1,030	-77.88
PALAU	12	0	-100.00	75	0	-100.00
NEW CALEDONIA	4,805	3,259	-32.17	35,614	19,903	-44.11
SAINT VINCENT AND THE GRENAD	8	0	-100.00	30	0	-100.00
VANUATU	183	88	-51.91	196	220	12.24
WALLIS AND FUTUNA ISLANDS	3,952	0	-100.00	5,263	0	-100.00
COOK ISLANDS	2,165	24	-98.89	27,992	785	-97.20
FIJI	2,834	296	-89.56	21,755	2,454	-88.72
EAST TIMOR	761	30,959	3,968.20	358	24,138	6,642.46
UNITED STATES	766,316	980,165	27.91	8,156,089	7,716,839	-5.39
CANADA	54,214	33,158	-38.84	228,830	186,982	-18.29
MEXICO	34,887	28,865	-17.26	145,598	238,548	63.84
GUATEMALA	0	16	-	0	56	-
NICARAGUA	0	16	-	0	60	-
PANAMA	29,092	24,735	-14.98	57,470	60,349	5.01
CHILE	10,682	2,221	-79.21	23,151	9,346	-59.63
VENEZUELA	0	107	-	0	390	-
ARGENTINA	6,886	10,965	59.24	13,515	21,883	61.92
BRAZIL	79,774	44,711	-43.95	171,749	118,506	-31.00
COLOMBIA	50	85	70.00	167	753	350.90
BOLIVIA	9	0	-100.00	100	0	-100.00
URUGUAY	2,154	1,854	-13.93	5,289	6,430	21.57
PARAGUAY	8	13	62.50	29	36	24.14
ECUADOR	6,669	5,990	-10.18	13,508	12,909	-4.43
PERU	0	894	-	0	3,718	-
TRINIDAD AND TOBAGO	18	1,505	8,261.11	47	1,810	3,751.06
BAHAMAS	22	30	36.36	246	80	-67.48
JAMAICA	966	0	-100.00	2,306	0	-100.00
PUERTO RICO	4,422	395	-91.07	17,245	2,422	-85.96
BELIZE	657	0	-100.00	2,679	0	-100.00
DOMINICAN REPUBLIC	181	167	-7.73	200	347	73.50
COSTA RICA	2,695	345	-87.20	4,978	498	-90.00
BARBADOS	671	14	-97.91	929	566	-39.07
ARUBA	0	5,999	-	0	2,035	-
BERMUDA	482	1,766	266.39	2,206	6,556	197.19
DOMINICA	386	0	-100.00	1,386	0	-100.00
FRENCH POLYNESIA	4,842	1,354	-72.04	18,291	14,459	-20.95
GRENADA	112	0	-100.00	547	0	-100.00
MARTINIQUE	2,384	1,478	-38.00	7,504	4,750	-36.70
NETHERLANDS ANTILLES	713	860	20.62	6,174	12,855	108.21
SAINT LUCIA	688	0	-100.00	3,625	0	-100.00

TABEL 5. PERKEMBANGAN EKSPOR INDONESIA MENURUT KOMODITI DAN NEGARA TUJUAN

JENIS BARANG	BERAT BERSIH (KG)		PERUB	NILAI FOB (US \$)		PERUB
	JAN-AGT 2008	JAN-AGT 2009	%	JAN-AGT 2008	JAN-AGT 2009	%
	(1)	(2)	(3)	(4)	(5)	(6)
TURKS AND CAICOS ISLANDS	855	116	-86.43	1,490	420	-71.81
GUADELOUPE	190	592	211.58	616	1,236	100.65
UNITED KINGDOM	195,332	212,049	8.56	1,007,357	1,115,557	10.74
NETHERLANDS	238,408	139,053	-41.67	4,507,456	2,009,552	-55.42
FRANCE	50,515	46,222	-8.50	201,883	262,027	29.79
GERMANY, FED. REP. OF	281,148	223,305	-20.57	1,573,102	1,510,780	-3.96
AUSTRIA	65	5,751	8,747.69	901	46,266	5,034.96
BELGIUM	291,626	726,180	149.01	963,361	3,830,421	297.61
SWITZERLAND	149,565	11,223	-92.50	855,635	52,657	-93.85
DENMARK	1,165	2,656	127.98	5,046	18,272	262.11
NORWAY	2,280	1,875	-17.76	30,299	26,271	-13.29
SWEDEN	3,620	3,892	7.51	38,086	12,083	-68.27
FINLAND	6,815	525	-92.30	23,972	8,807	-63.26
IRELAND	2,523	336	-86.68	5,273	3,425	-35.05
ITALY	318,582	197,880	-37.89	2,524,837	1,794,666	-28.92
SPAIN	134,445	77,671	-42.23	678,804	478,024	-29.58
PORTUGAL	1,295	568	-56.14	5,188	3,337	-35.68
GREECE	15,902	9,660	-39.25	72,290	65,021	-10.06
HUNGARY	274	551	101.09	1,092	2,189	100.46
POLAND	4,763	2,233	-53.12	43,038	19,264	-55.24
ROMANIA	0	1	-	0	21	-
BULGARIA	1,592	0	-100.00	12,180	0	-100.00
YUGOSLAVIA	2,283	1	-99.96	160	1	-99.38
ALBANIA	117	0	-100.00	177	0	-100.00
UKRAINE	1	0	-100.00	5	0	-100.00
LATVIA	9,875	0	-100.00	52,251	0	-100.00
ESTONIA	266	0	-100.00	398	0	-100.00
CROATIA	1,307	182	-86.07	5,322	1,038	-80.50
SLOVENIA	11	934	8,390.91	783	1,785	127.97
CZECH REPUBLIC	193	157	-18.65	1,091	831	-23.83
RUSSIA FEDERATION	2,074	495	-76.13	38,028	12,762	-66.44
<b>-BARANG DARI LOGAM MULIA</b>	<b>212,634</b>	<b>921,987</b>	<b>333.60</b>	<b>110,661,864</b>	<b>163,557,948</b>	<b>47.80</b>
JAPAN	8,481	714,416	8,323.72	608,944	5,862,005	862.65
HONG KONG	8,378	4,288	-48.82	11,926,398	17,680,396	48.25
KOREA, REPUBLIC OF	694	893	28.67	265,022	325,128	22.68
TAIWAN	43	7	-83.72	10,385	938	-90.97
CHINA	59	64	8.47	5,624	10,338	83.82
MACAU	5	0	-100.00	129	0	-100.00
PAPUA NEW GUINEA	492	0	-100.00	727	0	-100.00
THAILAND	2,323	1,606	-30.87	2,153,329	823,076	-61.78
SINGAPORE	108,650	116,667	7.38	15,217,203	72,410,277	375.84
PHILIPPINES	1	126	12,500.00	9,961	2,057	-79.35
MALAYSIA	253	164	-35.18	11,077	974,577	8,698.20
BRUNEI DARUSSALAM	4	3	-25.00	459	539	17.43
MALDIVES	1,166	78	-93.31	55,342	53,676	-3.01
INDIA	2	13	550.00	29	14,322	49,286.21
SRI LANKA	10	0	-100.00	2,088	0	-100.00
ISRAEL	0	1	-	0	2,500	-
JORDAN	100	0	-100.00	11,900	0	-100.00
LEBANON	0	11	-	0	91	-
TURKEY	2,267	991	-56.29	1,189,896	321,544	-72.98
UNITED ARAB EMIRATES	1,494	441	-70.48	31,598,462	9,075,565	-71.28
BAHRAIN	140	830	492.86	80,304	1,881	-97.66
CYPRUS	835	50	-94.01	20,389	38,440	88.53
MADAGASCAR	0	5	-	0	5,412	-
KENYA	0	337	-	0	2,754	-
REUNION	61	362	493.44	419	469	11.93
SEYCHELLES	433	10	-97.69	2,013	11	-99.45
SWAZILAND	1	0	-100.00	1,077	0	-100.00
SOUTH AFRICA	1	115	11,400.00	77	144	87.01
AUSTRALIA	3,712	11,833	218.78	337,915	27,790,453	8,124.10
NEW ZEALAND	52	51	-1.92	21,651	7,999	-63.05
GUAM	0	318	-	0	748	-
NEW CALEDONIA	83	21	-74.70	3,614	440	-87.83
SAINT VINCENT AND THE GRENAD	18	0	-100.00	72	0	-100.00
EAST TIMOR	0	3,159	-	0	4,483,714	-
UNITED STATES	30,418	24,794	-18.49	29,897,307	16,443,694	-45.00
CANADA	2,912	1,565	-46.26	298,560	307,580	3.02
MEXICO	32	236	637.50	1,161	725	-37.55
CHILE	0	68	-	0	4,596	-
BRAZIL	112	128	14.29	10,463	3,899	-62.74
PUERTO RICO	113	77	-31.86	49,310	8,915	-81.92
COSTA RICA	27	65	140.74	478	75	-84.31

TABEL 5. PERKEMBANGAN EKSPOR INDONESIA MENURUT KOMODITI DAN NEGARA TUJUAN

JENIS BARANG	BERAT BERSIH (KG)		PERUB	NILAI FOB (US \$)		PERUB
	JAN-AGT 2008	JAN-AGT 2009	%	JAN-AGT 2008	JAN-AGT 2009	%
	(1)	(2)	(3)	(4)	(5)	(6)
BERMUDA	0	475	-	0	1,445	-
CAYMAN ISLANDS	27	12	-55.56	1,732	695	-59.87
MARTINIQUE	0	1,453	-	0	2,155	-
NETHERLANDS ANTILLES	2,621	27	-98.97	18,247	631	-96.54
GUADELOUPE	0	233	-	0	619	-
UNITED KINGDOM	3,440	4,050	17.73	716,791	859,472	19.91
NETHERLANDS	12,948	16,991	31.22	971,803	1,137,719	17.07
FRANCE	1,022	1,028	0.59	260,457	92,298	-64.56
GERMANY, FED. REP. OF	7,672	7,106	-7.38	3,471,741	1,136,620	-67.26
AUSTRIA	5	7	40.00	7,300	3,775	-48.29
BELGIUM	131	163	24.43	16,585	7,128	-57.02
SWITZERLAND	343	275	-19.83	447,095	244,688	-45.27
DENMARK	244	232	-4.92	692,710	595,381	-14.05
NORWAY	536	240	-55.22	148,230	118,119	-20.31
SWEDEN	0	6	-	0	18,187	-
FINLAND	0	13	-	0	8,920	-
IRELAND	50	49	-2.00	2,815	1,061	-62.31
ITALY	8,202	4,655	-43.25	9,850,944	2,555,002	-74.06
SPAIN	1,466	325	-77.83	180,196	49,383	-72.59
PORTUGAL	2	30	1,400.00	2,069	33,704	1,529.00
ICELAND	24	7	-70.83	39,170	10,591	-72.96
GREECE	449	192	-57.24	21,040	7,332	-65.15
POLAND	10	0	-100.00	9	0	-100.00
CZECH REPUBLIC	55	11	-80.00	4,908	13,379	172.60
RUSSIA FEDERATION	15	614	3,993.33	16,237	666	-95.90
<b>-PETI KEMAS</b>	<b>14,064,094</b>	<b>765,479</b>	<b>-94.56</b>	<b>16,407,934</b>	<b>3,352,504</b>	<b>-79.57</b>
JAPAN	169,774	155,648	-8.32	320,461	265,706	-17.09
TAIWAN	3,101,400	11,354	-99.63	4,524,000	2,215	-99.95
CHINA	16,060	0	-100.00	9,500	0	-100.00
PAPUA NEW GUINEA	0	9,200	-	0	11,500	-
THAILAND	48,059	38,791	-19.28	39,061	12,950	-66.85
SINGAPORE	1,156,681	340,116	-70.60	404,999	1,712,680	322.88
MALAYSIA	68,399	20,457	-70.09	58,476	56,981	-2.56
VIET NAM	22,400	42,898	91.51	10,136	29,900	194.99
INDIA	67,858	6,637	-90.22	430,000	156,075	-63.70
NIGERIA	3,500	0	-100.00	2,000	0	-100.00
MAURITANIA	68,000	83,219	22.38	394,485	975,826	147.37
AUSTRALIA	35,114	0	-100.00	245,850	0	-100.00
NEW ZEALAND	3,490	0	-100.00	50,000	0	-100.00
UNITED STATES	6,478,500	50,000	-99.23	6,804,000	96,345	-98.58
BERMUDA	2,200,000	0	-100.00	2,250,000	0	-100.00
UNITED KINGDOM	157	176	12.10	937	1,882	100.85
NETHERLANDS	125	0	-100.00	11,976	0	-100.00
GERMANY, FED. REP. OF	600,950	6,983	-98.84	833,500	30,444	-96.35
ITALY	129	0	-100.00	1,553	0	-100.00
PORTUGAL	23,498	0	-100.00	17,000	0	-100.00
<b>-KOMPUTER DAN BAGIANNYA</b>	<b>23,284,937</b>	<b>25,655,182</b>	<b>10.18</b>	<b>506,303,819</b>	<b>618,512,801</b>	<b>22.16</b>
JAPAN	1,761,437	920,317	-47.75	111,852,576	30,792,830	-72.47
HONG KONG	832,933	1,999,973	140.11	9,598,579	21,555,581	124.57
KOREA, REPUBLIC OF	268,504	182,188	-32.15	2,937,854	2,400,988	-18.27
TAIWAN	300,516	249,938	-16.83	3,630,536	4,610,748	27.00
CHINA	5,015,275	2,866,423	-42.85	100,036,147	104,764,065	4.73
PAPUA NEW GUINEA	0	411	-	0	1,064	-
THAILAND	826,569	718,197	-13.11	19,591,941	17,950,657	-8.38
SINGAPORE	4,898,283	5,225,817	6.69	121,131,875	144,767,840	19.51
PHILIPPINES	345,444	729,441	111.16	5,789,716	21,538,401	272.01
MALAYSIA	912,733	895,352	-1.90	10,364,130	15,488,427	49.44
MYANMAR (FORM. BURMA)	384	0	-100.00	8,590	0	-100.00
CAMBODIA	33	0	-100.00	19	0	-100.00
BRUNEI DARUSSALAM	137	110	-19.71	7,652	4,086	-46.60
NEPAL	2,804	7,602	171.11	74,963	180,373	140.62
VIET NAM	56,382	369,897	556.06	574,717	5,582,433	871.34
MALDIVES	1,951	0	-100.00	2,785	0	-100.00
INDIA	767,525	1,505,415	96.14	8,793,094	19,249,171	118.91
PAKISTAN	0	28,910	-	0	581,124	-
BANGLADESH	2,164	21,147	877.22	45,000	449,110	898.02
SRI LANKA	5,982	8,428	40.89	15,157	198,894	1,212.23
IRAN (ISLAMIC REPUBLIC OF)	885	246,862	27,794.01	84,078	12,294,293	14,522.49
SAUDI ARABIA	75	21,139	28,085.33	7	623,159	8,902,171.43
ISRAEL	367	5,159	1,305.72	25,696	163,395	535.88
KUWAIT	3	0	-100.00	60	0	-100.00
LEBANON	0	29,923	-	0	777,347	-

TABEL 5. PERKEMBANGAN EKSPOR INDONESIA MENURUT KOMODITI DAN NEGARA TUJUAN

JENIS BARANG	BERAT BERSIH (KG)		PERUB	NILAI FOB (US \$)		PERUB
	JAN-AGT 2008	JAN-AGT 2009	%	JAN-AGT 2008	JAN-AGT 2009	%
	(1)	(2)	(3)	(4)	(5)	(6)
YEMEN	100	11,868	11,768.00	21,893	122,844	461.11
SYRIA ARAB REPUBLIC	0	12,870	-	0	340,534	-
TURKEY	1	287,671	28,767,000.00	6	7,542,704	125,711,633.33
UNITED ARAB EMIRATES	688,639	1,986,338	188.44	6,804,658	42,047,332	517.92
QATAR	0	4,993	-	0	132,757	-
EGYPT	5,100	72,428	1,320.16	13,050	776,602	5,850.97
LIBYAN ARAB JAMAHIRIYA	0	93,384	-	0	1,039,781	-
MOROCCO	0	15,907	-	0	66,433	-
TUNISIA	0	19,223	-	0	515,853	-
ALGERIA	605	63,005	10,314.05	21,887	1,395,634	6,276.54
SUDAN	8,670	174,462	1,912.25	23,500	861,061	3,564.09
GHANA	0	3,069	-	0	103,224	-
GUINEA	0	2,033	-	0	3,240	-
ANGOLA	0	10,344	-	0	8,959	-
NIGERIA	2,617	7,437	184.18	16,277	98,423	504.68
SIERRA LEONE	0	210	-	0	5,511	-
BENIN	167	0	-100.00	148	0	-100.00
SEYCHELLES	6	0	-100.00	171	0	-100.00
SOUTH AFRICA	44,837	191,895	327.98	58,716	4,960,573	8,348.42
AUSTRALIA	113,203	556,280	391.40	3,558,047	15,178,342	326.59
NEW ZEALAND	735	61,644	8,286.94	19,057	1,617,981	8,390.22
FIJI	35	0	-100.00	7,728	0	-100.00
EAST TIMOR	35,940	498,055	1,285.80	140,647	376,557	167.73
UNITED STATES	2,029,875	1,993,059	-1.81	40,339,509	54,805,327	35.86
CANADA	1,721	85,397	4,862.06	105,590	2,555,435	2,320.15
MEXICO	156,477	171,013	9.29	1,996,883	3,664,811	83.53
PANAMA	407	8,695	2,036.36	14,730	278,927	1,793.60
CUBA	740	0	-100.00	66,995	0	-100.00
CHILE	47,563	17,642	-62.91	546,968	333,177	-39.09
VENEZUELA	0	14,925	-	0	382,287	-
ARGENTINA	4	43,123	1,077,975.00	174	974,929	560,204.02
BRAZIL	554,817	264,437	-52.34	3,434,941	2,929,434	-14.72
COLOMBIA	96,664	46,189	-52.22	1,169,550	586,205	-49.88
PERU	61,980	90,936	46.72	743,805	1,431,341	92.43
PUERTO RICO	4	0	-100.00	200	0	-100.00
BELIZE	85	0	-100.00	1,260	0	-100.00
DOMINICAN REPUBLIC	0	208	-	0	28,540	-
UNITED KINGDOM	19,547	70,488	260.61	635,081	1,947,081	206.59
NETHERLANDS	2,793,387	1,697,375	-39.24	37,284,472	37,618,788	0.90
FRANCE	1,030	626	-39.22	20,315	22,495	10.73
GERMANY, FED. REP. OF	48,343	463,859	859.52	988,217	13,655,324	1,281.81
AUSTRIA	83	14,184	16,989.16	3,912	523,890	13,291.87
BELGIUM	8,397	6,114	-27.19	154,869	203,410	31.34
SWITZERLAND	959	137	-85.71	94,850	584	-99.38
DENMARK	0	16	-	0	324	-
NORWAY	136	22	-83.82	39,798	432	-98.91
SWEDEN	38,060	204	-99.46	57,356	7,878	-86.26
FINLAND	428,480	35,140	-91.80	6,176,365	519,430	-91.59
IRELAND	37,580	41,453	10.31	4,431,865	2,239,991	-49.46
ITALY	515	16,215	3,048.54	15,424	577,801	3,646.12
SPAIN	253	2,269	796.84	39,814	38,373	-3.62
PORTUGAL	527	3,283	522.96	3,344	7,000	109.33
GREECE	0	2,369	-	0	33,793	-
HUNGARY	3,177	4,772	50.20	92,730	107,324	15.74
POLAND	49,677	34,441	-30.67	2,466,736	2,428,177	-1.56
AZERBAIJAN	0	9,552	-	0	235,154	-
KAZAKHSTAN	9	139	1,444.44	687	11,833	1,622.42
UKRAINE	13	13	0.00	110	216	96.36
UZBEKISTAN	0	2,172	-	0	48,528	-
GEORGIA	0	6,900	-	0	197,992	-
SLOVAKIA	420	161,693	38,398.33	10,450	4,991,821	47,668.62
SLOVENIA	0	1,800	-	0	48,724	-
CZECH REPUBLIC	88	238,521	270,946.59	1,513	3,906,754	258,112.43
RUSSIA FEDERATION	2,878	36	-98.75	114,349	940	-99.18
<b>-KENDARAAN BERMOTOR RODA 2</b>	<b>5,789,385</b>	<b>4,151,379</b>	<b>-28.29</b>	<b>48,601,886</b>	<b>31,744,803</b>	<b>-34.68</b>
JAPAN	71,465	61,093	-14.51	824,016	849,556	3.10
HONG KONG	0	500	-	0	6,825	-
KOREA, REPUBLIC OF	389	300	-22.88	5,500	2,235	-59.36
TAIWAN	15,267	468	-96.93	106,048	6,552	-93.82
CHINA	0	44,685	-	0	89,300	-
PAPUA NEW GUINEA	444	1,040	134.23	425	400	-5.88
THAILAND	10,604	9,328	-12.03	123,199	126,780	2.91
SINGAPORE	10,617	3,569	-66.38	129,586	229,385	77.01

TABEL 5. PERKEMBANGAN EKSPOR INDONESIA MENURUT KOMODITI DAN NEGARA TUJUAN

JENIS BARANG	BERAT BERSIH (KG)		PERUB	NILAI FOB (US \$)		PERUB
	JAN-AGT 2008	JAN-AGT 2009	%	JAN-AGT 2008	JAN-AGT 2009	%
	(1)	(2)	(3)	(4)	(5)	(6)
PHILIPPINES	4,524,832	2,718,886	-39.91	37,259,463	20,468,507	-45.06
MALAYSIA	60,266	21,770	-63.88	1,353,583	194,199	-85.65
BRUNEI DARUSSALAM	1,808	3,601	99.17	19,022	30,000	57.71
VIET NAM	3,996	148	-96.30	27,566	1,887	-93.15
MALDIVES	8,133	60,684	646.15	50,691	465,356	818.02
INDIA	20,459	58,195	184.45	164,478	172,041	4.60
PAKISTAN	6,466	831	-87.15	49,905	8,106	-83.76
SRI LANKA	0	1	-	0	36	-
UNITED ARAB EMIRATES	0	550	-	0	1,800	-
CYPRUS	0	135	-	0	818	-
LIBYAN ARAB JAMAHIRIYA	0	330	-	0	2,700	-
MOROCCO	5,758	0	-100.00	45,696	0	-100.00
ALGERIA	5,500	0	-100.00	42,700	0	-100.00
TANZANIA, UNITED REPUBLIC OF	1,429	2,487	74.04	674	1,565	132.20
REUNION	199	0	-100.00	1,669	0	-100.00
TOGO	12,000	55,833	365.28	28,080	264,986	843.68
BURKINA FASO	17,280	34,680	100.69	122,400	244,309	99.60
GAMBIA	0	4,183	-	0	3,345	-
DJIBOUTI	0	2,640	-	0	20,784	-
MAURITIUS	0	339	-	0	2,448	-
AUSTRALIA	21,442	16,400	-23.51	61,933	57,337	-7.42
NEW ZEALAND	16,061	16,955	5.57	152,505	173,312	13.64
NORTHERN MARIANA ISLANDS	0	200	-	0	1,250	-
COOK ISLANDS	640	240	-62.50	1,000	1,898	89.80
EAST TIMOR	184,588	331,503	79.59	2,231,512	2,959,535	32.62
UNITED STATES	5,209	50,771	874.68	34,434	437,783	1,171.37
CANADA	5,036	194	-96.15	10,046	1,335	-86.71
MEXICO	29,920	0	-100.00	312,094	0	-100.00
HONDURAS	130	36,720	28,146.15	1,463	386,856	26,342.65
ARGENTINA	0	240	-	0	1,992	-
BRAZIL	330	137	-58.48	2,814	2,002	-28.86
COLOMBIA	337,952	275,789	-18.39	1,935,322	1,557,957	-19.50
BOLIVIA	23,562	47,964	103.57	264,600	414,960	56.83
BERMUDA	18,478	17,336	-6.18	183,384	137,848	-24.83
NETHERLANDS ANTILLES	0	312	-	0	1,320	-
UNITED KINGDOM	7,362	985	-86.62	39,460	4,037	-89.77
NETHERLANDS	10,288	11,352	10.34	31,053	31,920	2.79
FRANCE	8,749	13,125	50.02	41,860	20,499	-51.03
GERMANY, FED. REP. OF	12,424	26,426	112.70	11,340	56,133	395.00
AUSTRIA	280	353	26.07	839	925	10.25
BELGIUM	22,353	12,234	-45.27	54,035	21,671	-59.89
SWITZERLAND	270	1,390	414.81	1,988	1,260	-36.62
DENMARK	0	838	-	0	2,455	-
NORWAY	400	1,671	317.75	2,000	1,695	-15.25
SWEDEN	5,803	0	-100.00	22,034	0	-100.00
FINLAND	573	10,258	1,690.23	6,127	35,278	475.78
IRELAND	0	400	-	0	1,805	-
ITALY	258,213	169,643	-34.30	2,802,579	1,976,027	-29.49
SPAIN	10,880	2,269	-79.15	21,429	3,841	-82.08
PORTUGAL	0	15,975	-	0	247,150	-
GREECE	8,493	0	-100.00	8,717	0	-100.00
SLOVENIA	0	3,273	-	0	10,002	-
CZECH REPUBLIC	23,037	0	-100.00	12,617	0	-100.00
RUSSIA FEDERATION	0	150	-	0	800	-
<b>-KENDARAAN BERMOTOR RODA 4</b>	<b>131,163,046</b>	<b>61,493,595</b>	<b>-53.12</b>	<b>910,576,922</b>	<b>434,501,286</b>	<b>-52.28</b>
JAPAN	12,809,248	7,326,440	-42.80	98,396,932	63,679,926	-35.28
HONG KONG	28,060	2,628	-90.63	289,230	98,244	-66.03
TAIWAN	1,566,431	832,603	-46.85	8,940,629	5,726,683	-35.95
CHINA	0	2,995	-	0	15,572	-
PAPUA NEW GUINEA	9,050	139,900	1,445.86	56,452	1,616,754	2,763.94
THAILAND	11,015,280	2,572,444	-76.65	65,804,479	18,708,133	-71.57
SINGAPORE	1,889,969	1,537,673	-18.64	5,430,396	3,279,996	-39.60
PHILIPPINES	8,520,902	10,928,609	28.26	52,916,961	78,794,877	48.90
MALAYSIA	17,032,353	8,191,178	-51.91	132,734,171	56,425,209	-57.49
MYANMAR (FORM. BURMA)	2,293,688	171,300	-92.53	8,043,748	1,539,600	-80.86
CAMBODIA	14,730	0	-100.00	92,958	0	-100.00
BRUNEI DARUSSALAM	1,130,585	860,469	-23.89	7,400,827	5,819,177	-21.37
NEPAL	22,020	0	-100.00	120,695	0	-100.00
VIET NAM	4,782,326	156,880	-96.72	26,975,455	1,905,130	-92.94
INDIA	376	20,031	5,227.39	17,110	180,648	955.80
PAKISTAN	509,506	277,800	-45.48	2,958,018	2,723,584	-7.93
BANGLADESH	159,065	148,525	-6.63	935,173	940,475	0.57
SRI LANKA	218,730	20,605	-90.58	1,106,034	105,053	-90.50

TABEL 5. PERKEMBANGAN EKSPOR INDONESIA MENURUT KOMODITI DAN NEGARA TUJUAN

JENIS BARANG	BERAT BERSIH (KG)		PERUB	NILAI FOB (US \$)		PERUB
	JAN-AGT 2008	JAN-AGT 2009	%	JAN-AGT 2008	JAN-AGT 2009	%
(1)	(2)	(3)	(4)	(5)	(6)	(7)
SAUDI ARABIA	26,978,842	8,668,597	-67.87	185,580,877	65,770,070	-64.56
KUWAIT	793,528	467,983	-41.03	6,259,313	4,300,250	-31.30
JORDAN	163,073	35,691	-78.11	1,073,497	219,485	-79.55
LEBANON	1,370,809	930,435	-32.13	8,836,241	6,005,146	-32.04
YEMEN	454,033	481,354	6.02	2,157,693	2,829,484	31.13
OMAN	5,061,357	1,336,510	-73.59	46,129,367	12,424,321	-73.07
SYRIA ARAB REPUBLIC	369,625	350,366	-5.21	2,420,815	2,286,138	-5.56
UNITED ARAB EMIRATES	7,325,709	2,392,035	-67.35	78,289,164	24,571,054	-68.62
QATAR	506,382	358,822	-29.14	4,315,352	3,461,778	-19.78
BAHRAIN	569,889	191,304	-66.43	5,047,998	1,893,559	-62.49
EGYPT	2,181,416	1,595,662	-26.85	12,924,120	11,835,324	-8.42
LIBYAN ARAB JAMAHIRIYA	43,296	0	-100.00	297,189	0	-100.00
MOROCCO	259,129	128,225	-50.52	1,429,800	798,485	-44.15
ALGERIA	34,015	125,889	270.10	301,401	1,257,907	317.35
SUDAN	275,047	12,300	-95.53	3,258,124	127,180	-96.10
TANZANIA, UNITED REPUBLIC OF	1,113,498	0	-100.00	2,818,622	0	-100.00
MADAGASCAR	59,320	27,114	-54.29	322,823	149,778	-53.60
KENYA	50,484	31,269	-38.06	269,514	175,768	-34.78
MOZAMBIQUE	123,214	25,346	-79.43	597,521	129,435	-78.34
GHANA	83,982	12,574	-85.03	450,610	90,140	-80.00
ANGOLA	346,370	456,972	31.93	1,992,412	2,753,956	38.22
CONGO	0	24,847	-	0	40,281	-
NIGERIA	1,103,801	265,513	-75.95	6,164,961	1,630,336	-73.55
GABON	60,963	40,759	-33.14	536,953	407,988	-24.02
SEYCHELLES	4,020	13,460	234.83	30,162	101,624	236.93
SOUTH AFRICA	7,400,041	3,898,223	-47.32	36,365,563	18,188,160	-49.99
MAURITIUS	44,033	15,255	-65.36	243,064	86,202	-64.54
AUSTRALIA	1,555,449	357,500	-77.02	19,384,204	2,499,664	-87.10
NEW ZEALAND	188,000	37,600	-80.00	1,223,200	260,640	-78.69
SAINT VINCENT AND THE GRENAD	15,289	19,838	29.75	86,534	121,043	39.88
VANUATU	26,385	15,299	-42.02	120,862	100,794	-16.60
FIJI	20,675	58,456	182.74	138,211	303,821	119.82
MARSHALL ISLANDS	3,455	1,340	-61.22	20,167	9,013	-55.31
SOLOMON ISLANDS	20,888	9,541	-54.32	77,084	350,375	354.54
EAST TIMOR	195,166	1,715,285	778.89	1,590,075	5,270,608	231.47
UNITED STATES	120,591	94,486	-21.65	872,485	647,673	-25.77
CANADA	2,000	0	-100.00	7,000	0	-100.00
MEXICO	4,051,783	1,995,005	-50.76	22,746,691	9,782,567	-56.99
GUATEMALA	49,372	108,524	119.81	304,806	620,217	103.48
HONDURAS	31,911	87,825	175.22	171,681	515,861	200.48
NICARAGUA	100,540	45,624	-54.62	646,151	278,381	-56.92
PANAMA	184,368	226,841	23.04	1,021,106	1,445,886	41.60
SURINAME	9,670	15,398	59.23	33,800	120,975	257.91
CHILE	2,186,772	575,309	-73.69	12,456,321	3,265,524	-73.78
VENEZUELA	1,846,602	0	-100.00	15,380,521	0	-100.00
ARGENTINA	187	38,142	20,296.79	1,396	358,197	25,558.81
PARAGUAY	16,380	6,300	-61.54	146,515	62,480	-57.36
PERU	86,177	11,999	-86.08	764,347	127,915	-83.26
GUYANA	5,195	0	-100.00	32,706	0	-100.00
TRINIDAD AND TOBAGO	122,002	83,080	-31.90	789,288	592,940	-24.88
BAHAMAS	19,667	4,700	-76.10	114,066	28,784	-74.77
JAMAICA	64,758	60,707	-6.26	429,863	445,252	3.58
PUERTO RICO	93,282	66,205	-29.03	557,012	413,416	-25.78
DOMINICAN REPUBLIC	254,092	0	-100.00	2,343,278	0	-100.00
EL SALVADOR	38,317	19,500	-49.11	312,929	119,967	-61.66
COSTA RICA	161,236	0	-100.00	849,097	0	-100.00
HAITI	31,199	0	-100.00	265,036	0	-100.00
BARBADOS	115,081	68,561	-40.42	697,325	463,178	-33.58
ANTIGUA AND BARBUDA	0	8,040	-	0	58,620	-
ARUBA	25,850	13,980	-45.92	140,712	84,018	-40.29
BERMUDA	22,288	43,833	96.67	132,719	299,146	125.40
DOMINICA	40,264	52,875	31.32	245,069	303,637	23.90
FRENCH POLYNESIA	125,026	81,102	-35.13	556,946	365,646	-34.35
GRENADA	9,214	7,874	-14.54	59,016	56,046	-5.03
NETHERLANDS ANTILLES	31,276	5,360	-82.86	153,280	32,700	-78.67
SAINT LUCIA	54,581	41,273	-24.38	341,937	288,660	-15.58
SAINT KITTS AND NEVIS	28,835	5,360	-81.41	173,222	39,080	-77.44
UNITED KINGDOM	26,814	12,551	-53.19	106,099	23,130	-78.20
NETHERLANDS	0	8,252	-	0	8,700	-
FRANCE	3,571	0	-100.00	49,802	0	-100.00
GERMANY, FED. REP. OF	177,439	24,231	-86.34	3,590,193	76,000	-97.88
AUSTRIA	0	696	-	0	6,565	-
BELGIUM	144,979	323,613	123.21	810,608	1,316,653	62.43
GIBRALTAR	0	15,610	-	0	105,000	-
DENMARK	0	590	-	0	3,200	-
SWEDEN	29,132	0	-100.00	138,864	0	-100.00
ITALY	39,280	19,602	-50.10	155,274	69,904	-54.98

TABEL 5. PERKEMBANGAN EKSPOR INDONESIA MENURUT KOMODITI DAN NEGARA TUJUAN

JENIS BARANG	BERAT BERSIH (KG)		PERUB	NILAI FOB (US \$)		PERUB
	JAN-AGT 2008	JAN-AGT 2009	%	JAN-AGT 2008	JAN-AGT 2009	%
	(1)	(2)	(3)	(4)	(5)	(6)
PORTUGAL	0	9,477	-	0	52,500	-
DEMOCRATIC REPUBLIC OF THE C	9,813	19,626	100.00	7,000	14,000	100.00
<b>-SUKU CADANG MESIN</b>	<b>86,611,333</b>	<b>34,680,818</b>	<b>-59.96</b>	<b>756,771,880</b>	<b>546,430,886</b>	<b>-27.79</b>
JAPAN	25,472,780	7,430,219	-70.83	60,649,407	34,192,961	-43.62
HONG KONG	40,021	101,244	152.98	1,897,769	3,193,513	68.28
KOREA, REPUBLIC OF	6,169,978	1,175,859	-80.94	8,097,589	2,361,232	-70.84
TAIWAN	219,337	17,032	-92.23	623,463	759,404	21.80
CHINA	2,415,333	818,927	-66.09	9,134,240	14,886,666	62.98
MONGOLIA	13,786	0	-100.00	50,447	0	-100.00
PAPUA NEW GUINEA	154,450	5,738	-96.28	881,729	231,865	-73.70
THAILAND	17,283,732	4,531,498	-73.78	31,622,377	13,160,881	-58.38
SINGAPORE	14,550,764	11,458,003	-21.25	506,231,259	382,935,759	-24.36
PHILIPPINES	387,454	467,539	20.67	9,888,504	9,093,473	-8.04
MALAYSIA	3,709,113	917,698	-75.26	27,819,246	8,616,303	-69.03
MYANMAR (FORM. BURMA)	1	940	93,900.00	11	13,884	126,118.18
CAMBODIA	8,129	135	-98.34	13,454	53,869	300.39
BRUNEI DARUSSALAM	10,475	27,048	158.21	134,601	487,110	261.89
LAO PEOPLE'S DEMOCRATIC REPL	34,821	6,713	-80.72	119,048	47,719	-59.92
NEPAL	0	39	-	0	2,245	-
VIET NAM	892,560	1,208,807	35.43	5,630,302	3,581,652	-36.39
INDIA	1,809,700	1,550,220	-14.34	4,742,166	6,491,540	36.89
PAKISTAN	4,856	3,881	-20.08	35,879	52,928	47.52
BANGLADESH	4,200	0	-100.00	537,600	0	-100.00
SRI LANKA	47	23	-51.06	8,753	11,048	26.22
IRAQ	0	3,044	-	0	59,032	-
IRAN (ISLAMIC REPUBLIC OF)	52,022	8,885	-82.92	380,585	48,527	-87.25
SAUDI ARABIA	304,413	189,348	-37.80	946,244	1,643,392	73.68
ISRAEL	120	1,731	1,342.50	20,618	50,747	146.13
KUWAIT	200	176	-12.00	3,509	40,610	1,057.31
JORDAN	0	2	-	0	14	-
LEBANON	0	4,353	-	0	37,401	-
YEMEN	0	240	-	0	49,000	-
OMAN	77,525	1,242	-98.40	298,562	58,458	-80.42
SYRIA ARAB REPUBLIC	15,710	0	-100.00	101,994	0	-100.00
TURKEY	5,151	36,423	607.11	46,665	247,987	431.42
UNITED ARAB EMIRATES	920,753	786,827	-14.55	4,520,190	3,010,458	-33.40
QATAR	389	3,563	815.94	47,359	32,267	-31.87
EGYPT	4,119	1,736	-57.85	225,661	85,185	-62.25
LIBYAN ARAB JAMAHIRIYA	13,117	150	-98.86	90,527	16,461	-81.82
MOROCCO	0	127,600	-	0	1,207,584	-
ALGERIA	256	145	-43.36	7,462	1,563	-79.05
SUDAN	61,810	0	-100.00	296,074	0	-100.00
ERITREA	0	4,973	-	0	84,835	-
TANZANIA, UNITED REPUBLIC OF	0	80	-	0	22,053	-
KENYA	0	10,367	-	0	323,140	-
GUINEA	312	0	-100.00	90,025	0	-100.00
ANGOLA	490	1,676	242.04	10,223	115,587	1,030.66
CONGO	0	5,969	-	0	282,617	-
NIGERIA	11,041	30,278	174.23	175,485	212,454	21.07
GABON	0	216	-	0	5,666	-
UGANDA	0	194	-	0	12,619	-
SOUTH AFRICA	221,254	283,821	28.28	883,670	2,439,290	176.04
ZAMBIA	18,000	0	-100.00	702,247	0	-100.00
AUSTRALIA	944,947	528,499	-44.07	7,287,580	6,473,733	-11.17
NEW ZEALAND	20,267	10,313	-49.11	142,092	260,233	83.14
MARSHALL ISLANDS	35	0	-100.00	2,000	0	-100.00
EAST TIMOR	2,556	24,342	852.35	18,514	23,658	27.78
UNITED STATES	2,843,760	995,838	-64.98	25,186,778	16,148,049	-35.89
CANADA	483,254	175,605	-63.66	1,297,959	629,487	-51.50
MEXICO	41,973	13,287	-68.34	1,355,885	1,120,312	-17.37
PANAMA	186	1,535	725.27	9,641	35,303	266.18
CHILE	247,132	1,320	-99.47	873,614	7,456	-99.15
VENEZUELA	372	7	-98.12	28,761	624	-97.83
ARGENTINA	29,209	5,472	-81.27	165,380	118,647	-28.26
BRAZIL	2,802,706	453,059	-83.83	10,109,042	1,740,613	-82.78
COLOMBIA	55	18	-67.27	9,969	3,280	-67.10
ECUADOR	327	0	-100.00	5,831	0	-100.00
PERU	347	25	-92.80	27,410	2,182	-92.04
TRINIDAD AND TOBAGO	0	6,854	-	0	18,993	-
PUERTO RICO	3	0	-100.00	150	0	-100.00
DOMINICAN REPUBLIC	0	10	-	0	1,058	-
UNITED KINGDOM	2,704,957	634,208	-76.55	18,885,588	24,279,541	28.56
NETHERLANDS	325,761	98,687	-69.71	6,461,115	1,258,736	-80.52
FRANCE	93,337	26,157	-71.98	1,968,083	356,060	-81.91
GERMANY, FED. REP. OF	465,395	70,129	-84.93	2,663,540	955,938	-64.11
AUSTRIA	0	1,599	-	0	17,204	-

TABEL 5. PERKEMBANGAN EKSPOR INDONESIA MENURUT KOMODITI DAN NEGARA TUJUAN

JENIS BARANG	BERAT BERSIH (KG)		PERUB	NILAI FOB (US \$)		PERUB
	JAN-AGT 2008	JAN-AGT 2009	%	JAN-AGT 2008	JAN-AGT 2009	%
	(1)	(2)	(3)	(4)	(5)	(6)
BELGIUM	621,468	205,430	-66.94	2,526,969	893,064	-64.66
SWITZERLAND	306	468	52.94	20,691	4,763	-76.98
DENMARK	0	197	-	0	17,894	-
NORWAY	1,942	1,637	-15.71	153,999	89,277	-42.03
SWEDEN	914	335	-63.35	45,100	33,161	-26.47
FINLAND	12	102,559	854,558.33	6,970	423,248	5,972.42
IRELAND	16,559	8,416	-49.18	234,772	150,794	-35.77
ITALY	71,369	4,761	-93.33	244,953	373,670	52.55
SPAIN	64	2,029	3,070.31	3,460	32,510	839.60
PORTUGAL	3	399	13,200.00	217	855	294.01
GREECE	37	3	-91.89	14,012	35	-99.75
HUNGARY	63	3,109	4,834.92	1,768	29,338	1,559.39
AZERBAIJAN	17	1,517	8,823.53	1,834	76,822	4,088.77
KAZAKHSTAN	81	7,059	8,614.81	2,598	40,120	1,444.26
UKRAINE	65	904	1,290.77	2,145	21,557	904.99
LATVIA	8	0	-100.00	1,280	0	-100.00
SLOVAKIA	0	66,875	-	0	411,569	-
CZECH REPUBLIC	299	1,785	496.99	3,531	73,442	1,979.92
RUSSIA FEDERATION	3,328	1,769	-46.84	43,705	46,661	6.76
<b>-SUKU CADANG KENDARAAN</b>	<b>132,129,181</b>	<b>85,892,321</b>	<b>-34.99</b>	<b>908,194,797</b>	<b>584,456,933</b>	<b>-35.65</b>
JAPAN	32,040,138	20,288,702	-36.68	187,644,806	94,888,450	-49.43
HONG KONG	79,164	67,260	-15.04	878,393	651,151	-25.87
KOREA, REPUBLIC OF	156,483	92,016	-41.20	1,304,546	596,806	-54.25
TAIWAN	2,334,003	1,719,626	-26.32	21,348,072	17,539,298	-17.84
CHINA	2,553,311	565,909	-77.84	22,188,298	3,121,051	-85.93
PAPUA NEW GUINEA	17,980	7,940	-55.84	112,323	43,003	-61.71
THAILAND	17,289,191	14,220,364	-17.75	154,700,959	134,178,804	-13.27
SINGAPORE	18,368,098	8,596,203	-53.20	111,301,377	53,788,579	-51.67
PHILIPPINES	8,064,518	5,698,484	-29.34	45,400,261	37,743,108	-16.87
MALAYSIA	14,961,622	10,866,633	-27.37	89,369,959	75,599,156	-15.41
MYANMAR (FORM. BURMA)	1,486	0	-100.00	10,747	0	-100.00
CAMBODIA	3,210	8,315	159.03	21,801	48,414	122.07
BRUNEI DARUSSALAM	6,332	1,863	-70.58	50,937	18,729	-63.23
LAO PEOPLE'S DEMOCRATIC REPL	4,903	0	-100.00	42,565	0	-100.00
NEPAL	184	0	-100.00	1,014	0	-100.00
VIET NAM	5,425,313	3,227,143	-40.52	36,901,433	20,803,854	-43.62
MALDIVES	639	317	-50.39	820	986	20.24
INDIA	1,581,558	780,451	-50.65	13,239,243	7,015,729	-47.01
PAKISTAN	1,718,789	973,609	-43.35	7,566,782	4,268,973	-43.58
BANGLADESH	199,005	264,984	33.15	437,427	596,462	36.36
SRI LANKA	114,710	75,648	-34.05	318,661	233,210	-26.82
AFGHANISTAN	0	297	-	0	1,454	-
IRAN (ISLAMIC REPUBLIC OF)	899,953	126,309	-85.96	2,750,082	461,784	-83.21
SAUDI ARABIA	128,594	395,439	207.51	1,025,026	1,223,203	19.33
ISRAEL	40,515	100,597	148.30	233,636	422,257	80.73
KUWAIT	47,953	55,868	16.51	158,478	204,485	29.03
JORDAN	43,781	31,859	-27.23	142,663	110,678	-22.42
LEBANON	32,380	29,918	-7.60	141,131	134,564	-4.65
YEMEN	21,567	78,286	262.99	139,668	224,078	60.44
OMAN	158,741	136,266	-14.16	251,742	268,304	6.58
SYRIA ARAB REPUBLIC	13,844	10,974	-20.73	50,056	48,048	-4.01
TURKEY	1,365,804	197,319	-85.55	15,175,119	1,827,978	-87.95
UNITED ARAB EMIRATES	1,089,846	512,647	-52.96	2,028,307	1,227,773	-39.47
QATAR	6,573	6,338	-3.58	65,887	85,006	29.02
BAHRAIN	1,326	7,137	438.24	17,696	26,663	50.67
CYPRUS	12,933	14,439	11.64	133,235	106,771	-19.86
EGYPT	495,799	462,922	-6.63	2,156,979	1,767,640	-18.05
LIBYAN ARAB JAMAHIRIYA	18,024	99	-99.45	47,695	1,519	-96.82
MOROCCO	17,375	23,073	32.79	48,444	64,709	33.57
TUNISIA	56,264	55,481	-1.39	120,953	125,925	4.11
SUDAN	0	450	-	0	230,058	-
TANZANIA, UNITED REPUBLIC OF	0	2	-	0	4	-
KENYA	3,427	0	-100.00	39,057	0	-100.00
GHANA	4,296	829	-80.70	32,138	17,278	-46.24
ANGOLA	3,912	0	-100.00	50,729	0	-100.00
CONGO	57	129	126.32	561	854	52.23
CAMEROON	295	81	-72.54	2,678	877	-67.25
NIGERIA	20,167	21,467	6.45	55,538	86,082	55.00
COTE D'IVOIRE	0	101	-	0	480	-
MAURITANIA	19,649	0	-100.00	40,300	0	-100.00
U.S. VIRGIN ISLANDS	23	0	-100.00	769	0	-100.00
SEYCHELLES	41	0	-100.00	198	0	-100.00
UGANDA	0	900	-	0	51,323	-
SOUTH AFRICA	1,916,904	390,304	-79.64	17,581,876	3,407,280	-80.62
ZIMBABWE	4,292	0	-100.00	6,000	0	-100.00
MAURITIUS	12	0	-100.00	30	0	-100.00

TABEL 5. PERKEMBANGAN EKSPOR INDONESIA MENURUT KOMODITI DAN NEGARA TUJUAN

JENIS BARANG	BERAT BERSIH (KG)		PERUB	NILAI FOB (US \$)		PERUB
	JAN-AGT 2008	JAN-AGT 2009	%	JAN-AGT 2008	JAN-AGT 2009	%
	(1)	(2)	(3)	(4)	(5)	(6)
RWANDA	1,787	0	-100.00	12,500	0	-100.00
VIRGIN ISLANDS (BRITISH)	0	14	-	0	261	-
AUSTRALIA	588,366	441,819	-24.91	5,677,945	4,016,954	-29.25
NEW ZEALAND	6,565	12,759	94.35	81,079	132,118	62.95
SAINT VINCENT AND THE GRENAD	2,358	261	-88.93	13,003	3,548	-72.71
VANUATU	0	804	-	0	10,874	-
FIJI	2,234	3,334	49.24	13,268	18,386	38.57
EAST TIMOR	157,118	759,751	383.55	220,116	1,027,112	366.62
UNITED STATES	5,561,039	4,188,783	-24.68	44,816,872	33,062,883	-26.23
CANADA	127,568	145,635	14.16	905,677	1,128,885	24.65
MEXICO	244,518	386,459	58.05	3,354,978	2,790,899	-16.81
GUATEMALA	2,677	2,099	-21.59	22,712	26,875	18.33
HONDURAS	77,428	58,354	-24.63	259,617	215,904	-16.84
NICARAGUA	3,002	2,781	-7.36	29,605	25,522	-13.79
PANAMA	288	97,668	33,812.50	4,346	47,173	985.43
CHILE	45,067	25,631	-43.13	202,751	118,481	-41.56
VENEZUELA	24,446	26,314	7.64	211,118	169,426	-19.75
ARGENTINA	579,179	417,190	-27.97	4,120,501	2,895,217	-29.74
BRAZIL	2,917,177	3,232,648	10.81	38,240,095	45,965,495	20.20
COLOMBIA	77,040	26,708	-65.33	175,606	78,659	-55.21
BOLIVIA	0	2,517	-	0	36,973	-
ECUADOR	0	34	-	0	523	-
PERU	101,813	25,294	-75.16	193,222	85,025	-56.00
GUYANA	0	95	-	0	1,466	-
TRINIDAD AND TOBAGO	3,550	3,604	1.52	28,610	33,779	18.07
BAHAMAS	287	0	-100.00	4,229	0	-100.00
JAMAICA	364	650	78.57	4,285	8,435	96.85
PUERTO RICO	32,781	25,445	-22.38	228,065	189,004	-17.13
BELIZE	3	0	-100.00	36	0	-100.00
DOMINICAN REPUBLIC	17,160	12,779	-25.53	66,643	83,288	24.98
EL SALVADOR	1,736	208	-88.02	12,764	1,612	-87.37
COSTA RICA	2,481	2,131	-14.11	22,890	20,760	-9.31
HAITI	40	0	-100.00	510	0	-100.00
BARBADOS	4,042	4,170	3.17	30,960	51,441	66.15
ANTIGUA AND BARBUDA	489	1,096	124.13	5,804	8,414	44.97
ARUBA	327	648	98.17	3,179	3,987	25.42
BERMUDA	870	638	-26.67	10,028	5,430	-45.85
CAYMAN ISLANDS	14	42	200.00	201	494	145.77
DOMINICA	574	1,499	161.15	8,968	15,259	70.15
FRENCH POLYNESIA	0	149	-	0	1,176	-
GRENADA	692	428	-38.15	4,893	4,849	-0.90
NETHERLANDS ANTILLES	369	1,040	181.84	3,368	8,202	143.53
SAINT LUCIA	0	815	-	0	10,119	-
GUADELOUPE	0	312	-	0	2,107	-
SAINT KITTS AND NEVIS	0	14	-	0	676	-
UNITED KINGDOM	3,240,929	652,670	-79.86	40,735,125	6,256,268	-84.64
NETHERLANDS	1,435,956	1,096,368	-23.65	6,251,756	4,935,970	-21.05
FRANCE	159	666	318.87	2,338	1,816	-22.33
GERMANY, FED. REP. OF	1,180,350	1,819,542	54.15	6,629,587	7,370,591	11.18
AUSTRIA	18,946	1,394	-92.64	97,173	18,297	-81.17
BELGIUM	97,371	72,831	-25.20	773,956	538,758	-30.39
SWITZERLAND	10,094	939	-90.70	54,151	5,265	-90.28
DENMARK	79,451	16,285	-79.50	440,495	83,056	-81.14
NORWAY	168,526	34,249	-79.68	932,679	193,470	-79.26
SWEDEN	576,253	289,063	-49.84	3,018,646	1,560,313	-48.31
FINLAND	408,447	96,201	-76.45	2,136,936	532,426	-75.08
IRELAND	10,931	0	-100.00	57,523	0	-100.00
ITALY	879,251	364,417	-58.55	3,258,719	1,797,803	-44.83
SPAIN	287,778	45,953	-84.03	1,941,474	281,746	-85.49
PORTUGAL	109,661	67,433	-38.51	344,201	270,563	-21.39
GREECE	137,484	180,977	31.63	849,133	910,512	7.23
DEMOCRATIC REPUBLIC OF THE C	19,933	0	-100.00	37,274	0	-100.00
HUNGARY	1,075,364	738,281	-31.35	4,494,556	2,620,484	-41.70
POLAND	280,140	278,570	-0.56	880,505	1,050,429	19.30
ROMANIA	281	0	-100.00	20,126	0	-100.00
BULGARIA	69,739	40,681	-41.67	182,161	98,657	-45.84
UKRAINE	1,622	3,915	141.37	16,579	38,404	131.64
LITHUANIA	2,432	11,430	369.98	8,121	43,300	433.19
ESTONIA	11,810	0	-100.00	74,060	0	-100.00
MALTA	9,849	0	-100.00	69,860	0	-100.00
SLOVAKIA	8,096	0	-100.00	22,779	0	-100.00
CZECH REPUBLIC	0	36,208	-	0	142,536	-
RUSSIA FEDERATION	77,895	16,630	-78.65	537,345	135,740	-74.74
<b>-UBI KAYU OLAHAN</b>	<b>50,626,563</b>	<b>10,226,379</b>	<b>-79.80</b>	<b>9,181,505</b>	<b>1,631,711</b>	<b>-82.23</b>
JAPAN	634	0	-100.00	188	0	-100.00
HONG KONG	1,614	1,557	-3.53	866	5,314	513.63

TABEL 5. PERKEMBANGAN EKSPOR INDONESIA MENURUT KOMODITI DAN NEGARA TUJUAN

JENIS BARANG	BERAT BERSIH (KG)		PERUB	NILAI FOB (US \$)		PERUB
	JAN-AGT 2008	JAN-AGT 2009	%	JAN-AGT 2008	JAN-AGT 2009	%
	(1)	(2)	(3)	(4)	(5)	(6)
KOREA, REPUBLIC OF	3,721,796	8,685,070	133.36	800,186	1,068,264	33.50
TAIWAN	1,566,856	208,278	-86.71	309,022	48,588	-84.28
CHINA	44,980,278	1,018,040	-97.74	7,528,555	144,820	-98.08
PAPUA NEW GUINEA	0	3,325	-	0	525	-
SINGAPORE	48,001	4,888	-89.82	24,892	25,029	0.55
PHILIPPINES	9,286	1,348	-85.48	7,961	2,702	-66.06
MALAYSIA	133,411	195,280	46.37	65,940	64,119	-2.76
BRUNEI DARUSSALAM	6,586	11,927	81.10	20,668	33,072	60.02
MALDIVES	0	21	-	0	48	-
SAUDI ARABIA	1,495	1,172	-21.61	2,098	1,331	-36.56
KUWAIT	0	1,305	-	0	4,509	-
QATAR	0	1,310	-	0	4,571	-
AUSTRALIA	621	4,093	559.10	1,383	10,076	628.56
VANUATU	200	0	-100.00	432	0	-100.00
UNITED STATES	44,538	45,798	2.83	146,400	129,040	-11.86
UNITED KINGDOM	103,871	40,228	-61.27	260,456	83,486	-67.95
NETHERLANDS	5,060	2,739	-45.87	9,268	6,217	-32.92
BELGIUM	2,316	0	-100.00	3,190	0	-100.00
<b>-INDUSTRI LAINNYA</b>	<b>2,559,225,434</b>	<b>1,325,069,126</b>	<b>-48.22</b>	<b>3,852,321,425</b>	<b>3,344,797,459</b>	<b>-13.17</b>
JAPAN	93,486,524	78,390,222	-16.15	355,839,960	381,059,607	7.09
HONG KONG	11,482,768	9,779,309	-14.83	37,786,940	49,580,363	31.21
KOREA, DEMOCRATIC PEOPLE'S R	175	249	42.29	2,277	3,716	63.20
KOREA, REPUBLIC OF	111,663,454	163,146,055	46.11	121,813,043	160,099,508	31.43
TAIWAN	70,968,653	33,071,425	-53.40	51,933,378	40,853,583	-21.33
CHINA	1,011,548,639	52,883,678	-94.77	152,607,770	80,888,937	-47.00
MONGOLIA	282,307	17,920	-93.65	760,675	121,562	-84.02
MACAU	3,936,913	650,982	-83.46	658,432	122,128	-81.45
PAPUA NEW GUINEA	3,219,802	10,105,103	213.84	5,701,667	9,187,146	61.13
THAILAND	69,983,079	52,096,315	-25.56	218,376,242	150,883,101	-30.91
SINGAPORE	120,725,483	134,354,125	11.29	575,492,510	645,706,776	12.20
PHILIPPINES	33,403,550	59,227,914	77.31	77,693,066	74,221,997	-4.47
MALAYSIA	130,867,642	104,174,062	-20.40	205,276,054	172,861,130	-15.79
MYANMAR (FORM. BURMA)	5,222,445	4,234,022	-18.93	4,654,831	3,625,160	-22.12
CAMBODIA	1,008,875	926,657	-8.15	2,888,414	2,332,953	-19.23
BRUNEI DARUSSALAM	2,684,243	2,108,155	-21.46	3,454,049	2,355,371	-31.81
LAO PEOPLE'S DEMOCRATIC REPL	193,597	56,415	-70.86	747,705	1,365,280	82.60
NEPAL	186,827	413,163	121.15	327,165	1,120,488	242.48
BHUTAN	0	923	-	0	3,674	-
VIET NAM	37,467,698	37,503,549	0.10	99,909,681	73,982,088	-25.95
MALDIVES	3,098,801	1,890,735	-38.98	2,446,106	1,652,350	-32.45
INDIA	41,559,711	43,584,158	4.87	71,328,881	70,200,575	-1.58
PAKISTAN	12,990,328	21,131,173	62.67	11,215,930	17,072,777	52.22
BANGLADESH	14,088,064	12,116,516	-13.99	14,465,054	13,892,086	-3.96
SRI LANKA	5,963,980	4,006,036	-32.83	16,400,495	8,475,010	-48.32
AFGHANISTAN	920	909,917	98,804.02	8,204	276,381	3,268.86
IRAQ	15,554,072	8,973,218	-42.31	76,269,123	19,815,916	-74.02
IRAN (ISLAMIC REPUBLIC OF)	2,354,225	1,719,703	-26.95	3,528,028	3,865,753	9.57
SAUDI ARABIA	22,447,441	16,360,253	-27.12	26,847,325	30,285,190	12.81
ISRAEL	438,857	378,900	-13.66	1,002,174	1,524,337	52.10
KUWAIT	2,037,980	3,825,702	87.72	2,283,533	4,324,146	89.36
JORDAN	1,215,754	1,144,932	-5.83	3,542,185	2,092,179	-40.94
LEBANON	672,939	726,931	8.02	1,242,635	1,757,836	41.46
YEMEN	280,068	586,658	109.47	1,178,109	1,514,213	28.53
OMAN	268,360	350,222	30.50	1,510,942	1,174,352	-22.28
SYRIA ARAB REPUBLIC	472,663	766,543	62.18	1,425,219	1,610,538	13.00
TURKEY	6,099,913	4,973,979	-18.46	10,075,555	7,714,361	-23.43
UNITED ARAB EMIRATES	33,499,160	16,912,695	-49.51	38,698,967	36,244,315	-6.34
QATAR	3,085,896	3,013,414	-2.35	2,060,037	2,525,278	22.58
BAHRAIN	8,533,072	1,603,265	-81.21	3,881,905	864,654	-77.73
CYPRUS	171,793	130,882	-23.81	398,014	471,762	18.53
EGYPT	2,316,935	3,632,095	56.76	3,900,324	10,117,936	159.41
LIBYAN ARAB JAMAHIRIYA	658,684	858,527	30.34	2,444,920	1,957,793	-19.92
MOROCCO	178,529	1,892,662	960.14	629,263	6,879,643	993.29
TUNISIA	1,358,703	1,926,223	41.77	3,932,179	6,117,173	55.57
ALGERIA	2,754,955	6,543,753	137.53	10,603,033	13,216,674	24.65
SUDAN	468,966	456,717	-2.61	3,053,199	1,593,829	-47.80
ERITREA	36,900	77,400	109.76	38,950	90,300	131.84
NAMIBIA	70,553	28,090	-60.19	22,811	14,474	-36.55
ETHIOPIA	3,084	271,761	8,711.96	15,379	545,721	3,448.48
TANZANIA, UNITED REPUBLIC OF	478,306	484,144	1.22	1,919,033	2,256,399	17.58
MADAGASCAR	402,869	153,390	-61.93	904,671	285,323	-68.46
SOMALIA	3,600	0	-100.00	73,800	0	-100.00
KENYA	3,147,381	1,304,669	-58.55	4,785,107	6,748,785	41.04
REUNION	248,652	750,902	201.99	271,179	610,914	125.28
MOZAMBIQUE	1,092,917	531,504	-51.37	2,108,208	477,501	-77.35
BOTSWANA	0	20,098	-	0	83,650	-

TABEL 5. PERKEMBANGAN EKSPOR INDONESIA MENURUT KOMODITI DAN NEGARA TUJUAN

JENIS BARANG	BERAT BERSIH (KG)		PERUB	NILAI FOB (US \$)		PERUB
	JAN-AGT 2008	JAN-AGT 2009	%	JAN-AGT 2008	JAN-AGT 2009	%
	(1)	(2)	(3)	(4)	(5)	(6)
EQUATORIAL GUINEA	7,220	56,447	681.81	8,075	141,796	1,655.99
TOGO	255,594	137,464	-46.22	576,056	246,671	-57.18
GHANA	7,236,335	5,584,987	-22.82	9,978,012	9,318,476	-6.61
LIBERIA	2,229	14,271	540.24	4,834	103,530	2,041.70
GUINEA	632,250	388,252	-38.59	1,222,018	642,966	-47.38
ANGOLA	1,006,910	1,974,160	96.06	1,196,495	5,714,469	377.60
CONGO	142,103	110,182	-22.46	358,506	191,394	-46.61
CAMEROON	262,618	358,573	36.54	1,092,601	1,448,005	32.53
NIGERIA	9,402,859	6,420,927	-31.71	15,804,886	11,213,429	-29.05
SIERRA LEONE	38,825	73,543	89.42	75,804	189,211	149.61
GABON	85,714	127,563	48.82	511,983	635,822	24.19
COTE D'IVOIRE	642,140	2,456,818	282.60	3,057,648	1,720,949	-43.72
SENEGAL	629,927	411,105	-34.74	1,247,003	1,300,797	4.31
MAURITANIA	2,198	220,488	9,931.30	20,764	912,084	4,292.62
MALI	3,012	13,295	341.40	11,975	137,841	1,051.07
BENIN	527,643	242,628	-54.02	919,159	516,892	-43.76
BURKINA FASO	26,257	13,056	-50.28	182,264	106,876	-41.36
GAMBIA	18,958	12,012	-36.64	67,653	24,779	-63.37
U.S. VIRGIN ISLANDS	21,129	0	-100.00	11,375	0	-100.00
SEYCHELLES	220,092	151,853	-31.00	204,542	253,847	24.11
UGANDA	271,684	135,948	-49.96	1,250,144	775,274	-37.99
CENTRAL AFRICAN REPUBLIC	0	72,121	-	0	32,536	-
NIGER	36,985	6,238	-83.13	152,876	48,737	-68.12
CHAD	10,075	5,934	-41.10	48,136	24,872	-48.33
DJIBOUTI	211,038	268,867	27.40	145,045	497,509	243.00
SAO TOME AND PRINCIPE	25,939	12,911	-50.23	34,751	30,540	-12.12
SWAZILAND	46,699	62,683	34.23	246,382	337,339	36.92
SOUTH AFRICA	8,668,825	5,229,655	-39.67	13,985,519	9,710,076	-30.57
ZIMBABWE	3,023	7,506	148.30	19,008	25,792	35.69
ZAMBIA	23,940	17,738	-25.91	92,516	143,803	55.44
MALAWI	112,217	0	-100.00	152,530	0	-100.00
COMOROS	11,984	7,110	-40.67	55,480	248,425	347.77
BURUNDI	0	39,957	-	0	205,726	-
MAURITIUS	382,660	235,110	-38.56	492,749	523,036	6.15
RWANDA	40,010	0	-100.00	247,679	0	-100.00
VIRGIN ISLANDS (BRITISH)	3,072	111,550	3,531.18	4,078	10,204	150.22
AUSTRALIA	41,658,702	34,038,869	-18.29	101,857,580	107,574,954	5.61
NEW ZEALAND	7,110,302	4,363,621	-38.63	14,583,150	9,215,380	-36.81
MICRONESIA, FEDERATED STATES	60,785	1,894	-96.88	81,599	2,557	-96.87
GUAM	68,960	7,798	-88.69	156,063	11,079	-92.90
PALAU	315	147	-53.33	833	2,926	251.26
NEW CALEDONIA	266,010	427,634	60.76	478,591	363,367	-24.08
NORTHERN MARIANA ISLANDS	0	2,052	-	0	6,196	-
SAINT VINCENT AND THE GRENAD	17,422	21	-99.88	16,121	31	-99.81
VANUATU	41,533	188,270	353.30	63,479	538,439	748.22
WALLIS AND FUTUNA ISLANDS	8,736	3,097	-64.55	14,436	5,646	-60.89
AMERICAN SAMOA	15,779	121	-99.23	21,529	754	-96.50
COOK ISLANDS	12,565	31,585	151.37	72,153	52,299	-27.52
FIJI	1,074,471	355,729	-66.89	729,049	415,625	-42.99
KIRIBATI	4,918	2,164	-56.00	7,576	9,732	28.46
MARSHALL ISLANDS	11,441	0	-100.00	12,775	0	-100.00
SAMOA	43,921	63,310	44.15	45,174	69,016	52.78
SOLOMON ISLANDS	84,890	26,075	-69.28	158,099	56,105	-64.51
TONGA	283,267	82,465	-70.89	287,530	232,702	-19.07
TUVALU	12,179	4,620	-62.07	25,161	12,350	-50.92
EAST TIMOR	6,326,988	12,746,480	101.46	6,241,166	12,747,131	104.24
UNITED STATES	319,965,789	77,301,517	-75.84	686,413,233	400,477,106	-41.66
CANADA	10,773,748	2,217,580	-79.42	34,051,927	13,991,499	-58.91
MEXICO	1,375,256	2,670,368	94.17	11,747,838	15,604,504	32.83
GUATEMALA	5,413	74,818	1,282.19	46,565	293,868	531.09
HONDURAS	38,428	55,791	45.18	86,331	193,852	124.55
NICARAGUA	1,221	351	-71.25	2,340	713	-69.53
PANAMA	204,968	2,101,816	925.44	1,375,428	2,878,915	109.31
CUBA	180,800	0	-100.00	151,128	0	-100.00
SURINAME	40,216	60,607	50.70	249,524	174,855	-29.92
CHILE	3,490,085	3,162,394	-9.39	9,850,599	9,087,911	-7.74
VENEZUELA	2,734,468	1,729,744	-36.74	1,742,466	772,140	-55.69
ARGENTINA	2,364,020	1,112,694	-52.93	17,528,371	6,257,288	-64.30
BRAZIL	3,282,971	2,597,686	-20.87	10,843,683	12,880,172	18.78
COLOMBIA	6,504,205	257,835	-96.04	6,929,942	655,590	-90.54
BOLIVIA	35,293,747	42,688	-99.88	38,859,849	199,254	-99.49
URUGUAY	12,193	21,783	78.65	54,321	105,331	93.90
PARAGUAY	65,136	61,959	-4.88	261,637	277,879	6.21
ECUADOR	883,309	841,280	-4.76	1,983,938	2,121,278	6.92
PERU	1,580,752	1,097,650	-30.56	1,387,074	3,342,168	140.95
GUYANA	37,444	33,192	-11.36	100,977	75,632	-25.10
TRINIDAD AND TOBAGO	68,256	141,947	107.96	309,174	502,954	62.68

TABEL 5. PERKEMBANGAN EKSPOR INDONESIA MENURUT KOMODITI DAN NEGARA TUJUAN

JENIS BARANG	BERAT BERSIH (KG)		PERUB	NILAI FOB (US \$)		PERUB
	JAN-AGT 2008	JAN-AGT 2009	%	JAN-AGT 2008	JAN-AGT 2009	%
	(1)	(2)	(3)	(4)	(5)	(6)
BAHAMAS	108,487	319	-99.71	126,015	832	-99.34
JAMAICA	3,349	44,778	1,237.06	5,713	38,951	581.80
PUERTO RICO	87,382	47,096	-46.10	98,360	61,070	-37.91
BELIZE	4,546	2,433	-46.48	22,545	7,362	-67.35
DOMINICAN REPUBLIC	144,106	265,923	84.53	627,213	623,964	-0.52
EL SALVADOR	54,993	91,551	66.48	278,254	364,007	30.82
COSTA RICA	780,098	546,297	-29.97	920,171	1,206,930	31.16
HAITI	78,220	104,767	33.94	90,280	104,251	15.48
BARBADOS	207,550	80,668	-61.13	238,164	33,960	-85.74
ANTIGUA AND BARBUDA	1,632	1,471	-9.87	10,846	6,880	-36.57
ANGUILLA	0	3,991	-	0	13,489	-
ARUBA	5,004	3,973	-20.60	10,438	10,509	0.68
BERMUDA	1,949	2,441	25.24	9,325	8,457	-9.31
CAPE VERDE	0	63,251	-	0	78,182	-
CAYMAN ISLANDS	43,915	20,763	-52.72	13,597	8,230	-39.47
DOMINICA	10,415	30,845	196.16	51,273	116,312	126.85
FRENCH GUIANA	6,021	19,404	222.27	10,229	51,299	401.51
FRENCH POLYNESIA	374,260	754,742	101.66	464,701	434,968	-6.40
GREENLAND	3,564	0	-100.00	39,322	0	-100.00
GRENADA	15,804	0	-100.00	10,790	0	-100.00
MARTINIQUE	10,667	40,821	282.68	34,015	96,055	182.39
NETHERLANDS ANTILLES	124,208	59,959	-51.73	149,598	57,844	-61.33
SAINT LUCIA	379	3,244	755.94	3,629	26,138	620.25
TURKS AND CAICOS ISLANDS	43,658	1,332	-96.95	20,605	4,234	-79.45
GUADELOUPE	54,186	105,980	95.59	112,578	106,805	-5.13
SAINT KITTS AND NEVIS	6,019	1,495	-75.16	22,466	21,858	-2.71
UNITED KINGDOM	6,373,966	3,949,550	-38.04	49,875,208	28,072,337	-43.71
NETHERLANDS	80,814,435	121,556,994	50.41	238,368,275	199,575,539	-16.27
FRANCE	8,954,198	8,899,305	-0.61	21,849,127	24,059,101	10.11
GERMANY, FED. REP. OF	18,013,868	19,663,300	9.16	86,575,886	105,204,757	21.52
AUSTRIA	682,816	395,956	-42.01	4,638,848	4,167,458	-10.16
BELGIUM	14,762,505	10,801,204	-26.83	66,736,889	55,022,955	-17.55
SWITZERLAND	357,946	258,113	-27.89	2,621,716	1,770,614	-32.46
LUXEMBOURG	853	249	-70.81	82,461	50,541	-38.71
MONACO	289	0	-100.00	3,113	0	-100.00
DENMARK	1,512,244	1,346,981	-10.93	6,538,541	7,001,481	7.08
NORWAY	13,939,004	10,849,963	-22.16	3,993,687	3,436,487	-13.95
SWEDEN	1,707,427	674,121	-60.52	7,118,913	5,096,936	-28.40
FINLAND	2,029,122	1,239,230	-38.93	22,831,259	14,843,402	-34.99
IRELAND	84,782	23,406	-72.39	1,370,555	314,013	-77.09
ITALY	11,318,918	36,755,469	224.73	39,794,511	56,611,532	42.26
SPAIN	10,698,942	12,732,236	19.00	15,230,653	13,590,238	-10.77
PORTUGAL	377,518	1,518,123	302.13	2,195,384	9,319,946	324.52
ICELAND	22,527	718	-96.81	14,808	15,099	1.97
GREECE	2,860,004	3,181,854	11.25	6,803,683	7,335,017	7.81
ANDORRA	4,771	0	-100.00	45,167	0	-100.00
LIECHTENSTEIN	670	171	-74.48	638	10,166	1,493.42
DEMOCRATIC REPUBLIC OF THE C	136,695	321,589	135.26	469,473	1,076,439	129.29
HUNGARY	328,623	222,864	-32.18	1,557,868	970,324	-37.71
POLAND	1,794,824	2,445,820	36.27	9,628,047	6,780,985	-29.57
ROMANIA	111,007	61,968	-44.18	709,304	391,813	-44.76
BULGARIA	136,536	275,766	101.97	437,103	1,014,392	132.07
YUGOSLAVIA	5,016	48,213	861.18	16,313	186,926	1,045.87
ALBANIA	337	30,480	8,944.51	507	106,243	20,855.23
ARMENIA	1,127	1	-99.91	3,365	449	-86.66
AZERBAIJAN	12,084	651	-94.61	116,444	23,448	-79.86
BELARUS	5,658	5,496	-2.86	32,621	86,198	164.24
KAZAKHSTAN	76,498	1,886,282	2,365.79	456,540	6,144,042	1,246.05
KYRGYZSTAN	12,902	12,917	0.12	72,542	69,404	-4.33
MOLDOVA, REPUBLIC OF	5,985	0	-100.00	20,344	0	-100.00
TAJIKISTAN	0	103,390	-	0	343,094	-
TURKMENISTAN	5,072	0	-100.00	17,788	0	-100.00
UKRAINE	432,075	695,699	61.01	1,727,055	2,301,980	33.29
LITHUANIA	77,086	70,516	-8.52	281,977	165,916	-41.16
LATVIA	121,269	20,122	-83.41	937,265	378,470	-59.62
ESTONIA	717,364	383,606	-46.53	464,225	147,108	-68.31
GEORGIA	1,168,937	60,535	-94.82	1,838,155	65,890	-96.42
CROATIA	137,004	181,326	32.35	539,184	652,556	21.03
BOSNIA AND HERZEGOVINA	233	4,197	1,701.29	1,104	49,032	4,341.30
MALTA	75,611	60,139	-20.46	173,528	140,716	-18.91
SLOVAKIA	56,919	64,557	13.42	947,066	2,130,242	124.93
SLOVENIA	39,250	94,020	139.54	202,668	197,939	-2.33
CZECH REPUBLIC	176,395	103,118	-41.54	1,023,448	447,954	-56.23
SOUTH GEORGIA AND THE SOUTH	3,041	0	-100.00	2,599	0	-100.00
REP. OF MACEDONIA	0	9,059	-	0	31,186	-
RUSSIA FEDERATION	3,495,191	1,673,694	-52.11	7,844,242	4,546,914	-42.04

TABEL 5. PERKEMBANGAN EKSPOR INDONESIA MENURUT KOMODITI DAN NEGARA TUJUAN

JENIS BARANG	BERAT BERSIH (KG)		PERUB	NILAI FOB (US \$)		PERUB
	JAN-AGT 2008	JAN-AGT 2009	%	JAN-AGT 2008	JAN-AGT 2009	%
(1)	(2)	(3)	(4)	(5)	(6)	(7)
<b>BIJI TEMBAGA</b>	<b>978,160,106</b>	<b>1,550,002,189</b>	<b>58.46</b>	<b>2,252,484,931</b>	<b>3,033,815,493</b>	<b>34.69</b>
JAPAN	424,395,431	618,987,838	45.85	984,386,359	1,190,889,380	20.98
KOREA, REPUBLIC OF	196,479,967	264,985,890	34.87	424,875,092	490,946,470	15.55
CHINA	11,453,645	56,236,757	390.99	27,621,151	106,497,296	285.56
SINGAPORE	42,590	10,720,986	25,072.54	10,440	12,290,993	117,629.82
PHILIPPINES	90,485,425	125,301,598	38.48	216,350,207	238,287,858	10.14
MALAYSIA	100,000	0	-100.00	12,840	0	-100.00
INDIA	49,545,774	198,988,095	301.62	124,141,280	427,258,032	244.17
GERMANY, FED. REP. OF	0	21,981,028	-	0	35,982,236	-
SPAIN	205,657,274	252,799,997	22.92	475,087,562	531,663,228	11.91
<b>BIJI NIKEL</b>	<b>9,002,589,477</b>	<b>5,153,967,713</b>	<b>-42.75</b>	<b>453,913,337</b>	<b>130,248,227</b>	<b>-71.31</b>
JAPAN	1,321,102,296	744,754,400	-43.63	133,656,139	31,762,306	-76.24
HONG KONG	20,000	279,733,039	1,398,565.20	600	4,001,115	666,752.50
CHINA	5,909,981,296	3,533,654,745	-40.21	211,521,971	67,832,355	-67.93
THAILAND	0	33,600,000	-	0	504,000	-
SINGAPORE	4	3	-25.00	7	6	-14.29
MALAYSIA	50,000,000	0	-100.00	875,000	0	-100.00
AUSTRALIA	401,831,207	0	-100.00	14,357,618	0	-100.00
UNITED STATES	6,000	0	-100.00	400	0	-100.00
UNITED KINGDOM	12,450,000	138,226,000	1,010.25	694,087	6,123,985	782.31
FRANCE	25,450	0	-100.00	1,664	0	-100.00
BELGIUM	22,324	0	-100.00	24,643	0	-100.00
SWITZERLAND	243,086,000	0	-100.00	16,795,667	0	-100.00
GREECE	242,934,900	147,985,526	-39.08	18,852,283	4,371,786	-76.81
UKRAINE	821,130,000	276,014,000	-66.39	57,133,258	15,652,674	-72.60
<b>BAUKSIT</b>	<b>10,795,109,529</b>	<b>8,524,230,347</b>	<b>-21.04</b>	<b>123,564,622</b>	<b>146,276,295</b>	<b>18.38</b>
JAPAN	276,289,180	116,455,000	-57.85	5,043,613	2,548,870	-49.46
KOREA, REPUBLIC OF	42,175	0	-100.00	2,404	0	-100.00
TAIWAN	34,900,000	33,000,000	-5.44	383,900	430,501	12.14
CHINA	10,483,878,174	8,257,075,347	-21.24	118,134,705	141,975,324	20.18
SINGAPORE	0	117,700,000	-	0	1,321,600	-
<b>BIJI TIMAH/TIN</b>	<b>552,345</b>	<b>2,543</b>	<b>-99.54</b>	<b>621</b>	<b>59,793</b>	<b>9,528.50</b>
HONG KONG	0	700	-	0	170	-
SINGAPORE	2	2	0.00	30	48	60.00
MALAYSIA	552,342	0	-100.00	589	0	-100.00
PAKISTAN	1	0	-100.00	2	0	-100.00
SWEDEN	0	1,841	-	0	59,575	-
<b>BATU BARA</b>	<b>138,085,396,219</b>	<b>135,334,792,428</b>	<b>-1.99</b>	<b>6,476,892,380</b>	<b>8,196,844,413</b>	<b>26.56</b>
JAPAN	25,149,660,767	19,306,382,375	-23.23	1,289,831,590	1,350,196,333	4.68
HONG KONG	7,490,267,416	7,052,456,747	-5.85	291,015,653	457,133,487	57.08
KOREA, DEMOCRATIC PEOPLE'S R	0	76,715,723	-	0	3,453,157	-
KOREA, REPUBLIC OF	18,692,826,762	19,891,359,844	6.41	846,667,576	1,120,740,525	32.37
TAIWAN	17,020,201,979	15,688,152,551	-7.83	937,479,703	1,203,017,917	28.32
CHINA	10,630,167,000	14,981,260,418	40.93	462,244,594	794,321,554	71.84
THAILAND	9,693,115,115	7,143,006,475	-26.31	379,557,478	344,493,725	-9.24
SINGAPORE	106,280,858	89,336,762	-15.94	8,032,894	3,680,684	-54.18
PHILIPPINES	4,164,639,062	4,741,467,579	13.85	233,232,358	329,972,430	41.48
MALAYSIA	6,966,444,597	6,087,969,465	-12.61	303,095,208	366,810,418	21.02
CAMBODIA	39,185,895	38,560,361	-1.60	2,117,569	1,966,805	-7.12
VIET NAM	392,896,063	351,026,053	-10.66	18,031,672	20,454,667	13.44
INDIA	17,307,680,074	25,136,493,066	45.23	697,261,732	1,301,094,476	86.60
PAKISTAN	2,516,100,073	1,659,244,989	-34.05	147,169,260	106,801,686	-27.43
SRI LANKA	118,644,041	40,371,787	-65.97	6,811,601	2,193,453	-67.80
ISRAEL	138,411,000	0	-100.00	5,364,987	0	-100.00
YEMEN	68,418,430	0	-100.00	3,557,758	0	-100.00
UNITED ARAB EMIRATES	66,983,010	306,397,972	357.43	4,956,768	18,642,360	276.10
EGYPT	0	155,610,000	-	0	9,336,600	-
AUSTRALIA	1,513	3,773	149.37	98	184	87.76
NEW ZEALAND	301,130,000	463,465,000	53.91	9,599,411	22,817,319	137.69
AMERICAN SAMOA	71,859,000	5,629,858	-92.17	2,196,011	216,750	-90.13
EAST TIMOR	0	1,673,665	-	0	789,594	-
UNITED STATES	2,535,777,614	1,634,670,937	-35.54	85,354,667	90,173,031	5.65
MEXICO	64,854,000	63,123,000	-2.67	3,502,116	5,207,648	48.70
CHILE	214,469,000	502,946,000	134.51	7,356,286	50,123,203	581.37
COSTA RICA	128,104,000	0	-100.00	7,947,799	0	-100.00
CAYMAN ISLANDS	0	27,231,000	-	0	1,655,644	-
UNITED KINGDOM	1,392,694,000	775,051,000	-44.35	49,543,803	53,830,014	8.65
NETHERLANDS	1,708,922,651	2,003,041,004	17.21	86,911,567	121,928,769	40.29
FRANCE	0	2,000	-	0	120	-
GERMANY, FED. REP. OF	30,127,014	1,000	-100.00	1,030,718	60	-99.99
BELGIUM	218,224,085	64,800,000	-70.31	9,234,007	2,919,000	-68.39
SWITZERLAND	2,466,121,000	129,103,000	-94.76	99,192,319	7,268,283	-92.67
DENMARK	0	24	-	0	50	-

TABEL 5. PERKEMBANGAN EKSPOR INDONESIA MENURUT KOMODITI DAN NEGARA TUJUAN

JENIS BARANG	BERAT BERSIH (KG)		PERUB	NILAI FOB (US \$)		PERUB
	JAN-AGT 2008	JAN-AGT 2009	%	JAN-AGT 2008	JAN-AGT 2009	%
(1)	(2)	(3)	(4)	(5)	(6)	(7)
IRELAND	173,573,200	0	-100.00	10,913,504	0	-100.00
ITALY	4,032,332,000	3,200,771,000	-20.62	329,192,478	199,157,933	-39.50
SPAIN	2,807,665,000	3,096,000,000	10.27	90,127,610	175,518,678	94.74
GREECE	0	31,501,000	-	0	1,197,038	-
CROATIA	494,012,000	204,771,000	-58.55	18,253,330	7,505,269	-58.88
SLOVENIA	762,296,000	352,194,000	-53.80	25,498,399	20,765,541	-18.56
REP. OF MACEDONIA	121,312,000	33,002,000	-72.80	4,609,856	1,460,008	-68.33
<b>GRANIT</b>	<b>3,849,068,269</b>	<b>1,217,058,996</b>	<b>-68.38</b>	<b>35,150,518</b>	<b>11,721,137</b>	<b>-66.65</b>
JAPAN	0	334,227	-	0	60,101	-
TAIWAN	4,000	0	-100.00	5	0	-100.00
THAILAND	0	1,363	-	0	2,100	-
SINGAPORE	3,848,967,936	1,216,321,031	-68.40	35,124,007	11,444,115	-67.42
PHILIPPINES	1,098	0	-100.00	2,923	0	-100.00
MALAYSIA	68,752	127,467	85.40	5,852	13,470	130.18
UNITED ARAB EMIRATES	0	1,150	-	0	1,531	-
AUSTRALIA	182	69,574	38,127.47	800	24,480	2,960.00
COOK ISLANDS	0	1,169	-	0	3,779	-
UNITED STATES	3,107	159,491	5,033.28	396	139,092	35,024.24
CANADA	14,995	0	-100.00	11,575	0	-100.00
FRANCE	1,325	33,291	2,412.53	1,092	18,766	1,618.50
GERMANY, FED. REP. OF	6,711	0	-100.00	3,369	0	-100.00
SWEDEN	163	0	-100.00	499	0	-100.00
ITALY	0	382	-	0	157	-
SPAIN	0	3,606	-	0	7,461	-
POLAND	0	4,336	-	0	3,125	-
SLOVENIA	0	1,909	-	0	2,960	-
<b>PASIR ALAM</b>	<b>34,409</b>	<b>93,635</b>	<b>172.12</b>	<b>61,493</b>	<b>204,805</b>	<b>233.05</b>
JAPAN	0	501	-	0	500	-
CHINA	125	0	-100.00	192	0	-100.00
THAILAND	8,162	196	-97.60	3,216	450	-86.01
SINGAPORE	20,486	80	-99.61	4,229	500	-88.18
PHILIPPINES	0	22,000	-	0	2,442	-
MALAYSIA	1	0	-100.00	2,000	0	-100.00
INDIA	1	0	-100.00	500	0	-100.00
SRI LANKA	0	10,000	-	0	6,655	-
EGYPT	0	17	-	0	25	-
SOUTH AFRICA	0	59,000	-	0	194,175	-
UNITED KINGDOM	34	0	-100.00	200	0	-100.00
GERMANY, FED. REP. OF	5,600	0	-100.00	51,156	0	-100.00
DENMARK	0	812	-	0	8	-
ITALY	0	685	-	0	10	-
RUSSIA FEDERATION	0	344	-	0	40	-
<b>HASIL TAMBANG LAIN</b>	<b>7,995,141,052</b>	<b>4,095,466,604</b>	<b>-48.78</b>	<b>211,403,107</b>	<b>118,195,263</b>	<b>-44.09</b>
JAPAN	23,392,425	15,755,751	-32.65	1,862,916	1,901,119	2.05
HONG KONG	1,614,565	747,650	-53.69	562,256	146,824	-73.89
KOREA, REPUBLIC OF	74,930,139	16,346,748	-78.18	3,146,640	1,632,655	-48.11
TAIWAN	12,329,255	19,208,751	55.80	2,308,835	2,406,302	4.22
CHINA	5,177,570,461	3,051,844,844	-41.06	156,803,053	94,030,919	-40.03
PAPUA NEW GUINEA	0	30,000	-	0	20,710	-
THAILAND	3,702,063	2,189,070	-40.87	377,423	223,949	-40.66
SINGAPORE	1,998,771,617	680,974,221	-65.93	20,955,095	7,095,752	-66.14
PHILIPPINES	933,787	6,756,527	623.56	120,462	393,966	227.05
MALAYSIA	49,816,610	36,057,963	-27.62	3,064,680	1,569,544	-48.79
MYANMAR (FORM. BURMA)	162,000	115,500	-28.70	10,584	9,847	-6.96
CAMBODIA	3,842,459	1,132,848	-70.52	268,497	82,850	-69.14
BRUNEI DARUSSALAM	55,952	0	-100.00	45,425	0	-100.00
VIET NAM	9,924,650	6,526,417	-34.24	894,737	1,178,570	31.72
MALDIVES	170,385	206,269	21.06	131,093	86,455	-34.05
INDIA	24,198,832	28,684,518	18.54	4,063,685	986,698	-75.72
PAKISTAN	43,236	20,000	-53.74	5,846	1,600	-72.63
BANGLADESH	27,218,010	14,877,966	-45.34	910,768	628,608	-30.98
SRI LANKA	218,390	74,750	-65.77	30,051	7,920	-73.64
IRAN (ISLAMIC REPUBLIC OF)	160,000	300,000	87.50	32,000	54,600	70.63
SAUDI ARABIA	18,899	256,000	1,254.57	7,256	37,380	415.16
KUWAIT	18,402	20,000	8.68	5,857	5,500	-6.10
JORDAN	40,047	0	-100.00	7,573	0	-100.00
LEBANON	218	4	-98.17	770	71	-90.78
TURKEY	0	102,336	-	0	17,247	-
UNITED ARAB EMIRATES	227,889,496	201,428,862	-11.61	3,529,598	3,132,864	-11.24
QATAR	102,500	0	-100.00	7,257	0	-100.00
BAHRAIN	3,623	14,599	302.95	2,299	7,205	213.40
CYPRUS	0	34,052	-	0	4,914	-
EGYPT	0	44,000	-	0	4,400	-
LIBYAN ARAB JAMAHIRIYA	2,480	0	-100.00	13,095	0	-100.00

TABEL 5. PERKEMBANGAN EKSPOR INDONESIA MENURUT KOMODITI DAN NEGARA TUJUAN

JENIS BARANG	BERAT BERSIH (KG)		PERUB	NILAI FOB (US \$)		PERUB
	JAN-AGT 2008	JAN-AGT 2009	%	JAN-AGT 2008	JAN-AGT 2009	%
	(1)	(2)	(3)	(4)	(5)	(6)
KENYA	115,000	0	-100.00	24,725	0	-100.00
REUNION	408	585	43.38	333	333	0.00
LIBERIA	3,003	0	-100.00	4,485	0	-100.00
ANGOLA	0	14,332	-	0	7,767	-
NIGERIA	0	165	-	0	308	-
DJIBOUTI	273,000	0	-100.00	37,674	0	-100.00
SOUTH AFRICA	973,524	287,173	-70.50	784,850	36,867	-95.30
MAURITIUS	441,044	20,000	-95.47	177,274	4,000	-97.74
AUSTRALIA	11,687,637	8,811,370	-24.61	1,557,135	1,150,044	-26.14
NEW ZEALAND	21,488	2,531	-88.22	3,987	1,249	-68.67
NEW CALEDONIA	17,040	6,961	-59.15	20,701	4,046	-80.46
SAINT VINCENT AND THE GRENAD	10,771	0	-100.00	3,687	0	-100.00
VANUATU	0	895	-	0	1,133	-
COOK ISLANDS	0	15,975	-	0	8,623	-
FIJI	80	1,200	1,400.00	392	675	72.19
SOLOMON ISLANDS	77	0	-100.00	206	0	-100.00
EAST TIMOR	341,000	357,960	4.97	201,244	210,872	4.78
UNITED STATES	214,359	680,237	217.34	110,452	376,540	240.91
CANADA	4,998	65,059	1,201.70	4,559	19,238	321.98
PANAMA	1,653	0	-100.00	3,106	0	-100.00
CHILE	2,150	0	-100.00	13,681	0	-100.00
BRAZIL	35,374	72,289	104.36	20,992	21,123	0.62
DOMINICAN REPUBLIC	49	0	-100.00	422	0	-100.00
COSTA RICA	8,948	0	-100.00	2,848	0	-100.00
ANGUILLA	0	506	-	0	2,067	-
FRENCH POLYNESIA	3,937	547	-86.11	3,392	803	-76.33
NETHERLANDS ANTILLES	0	168	-	0	201	-
UNITED KINGDOM	94,687	145,087	53.23	20,387	27,202	33.43
NETHERLANDS	166,858	119,232	-28.54	74,289	97,607	31.39
FRANCE	25,014	346,614	1,285.68	24,949	203,025	713.76
GERMANY, FED. REP. OF	89,953	336,679	274.28	292,441	60,154	-79.43
AUSTRIA	278	51	-81.65	397	126	-68.26
BELGIUM	1,798	148,274	8,146.61	2,238,217	69,503	-96.89
SWITZERLAND	342,928,866	25	-100.00	6,407,584	24,158	-99.62
DENMARK	0	39,927	-	0	27,131	-
NORWAY	40,845	19,938	-51.19	20,650	12,540	-39.27
SWEDEN	1,083	1,841	69.99	3,309	59,575	1,700.39
FINLAND	0	1	-	0	4	-
IRELAND	45,597	0	-100.00	29,212	0	-100.00
ITALY	338,821	58,161	-82.83	88,656	21,652	-75.58
SPAIN	4,883	129,776	2,557.71	7,110	61,923	770.93
GREECE	3,181	872	-72.59	2,019	1,443	-28.53
POLAND	4,756	16,644	249.96	3,971	10,871	173.76
LITHUANIA	7,236	0	-100.00	2,700	0	-100.00
SLOVAKIA	0	253	-	0	378	-
SLOVENIA	0	284	-	0	542	-
RUSSIA FEDERATION	101,155	15,346	-84.83	43,320	3,071	-92.91
<b>BARANG-BARANG SENI</b>	<b>1,748,985</b>	<b>1,499,771</b>	<b>-14.25</b>	<b>6,863,220</b>	<b>6,260,646</b>	<b>-8.78</b>
JAPAN	92,725	116,082	25.19	541,006	243,556	-54.98
HONG KONG	7,541	5,777	-23.39	83,877	72,763	-13.25
KOREA, REPUBLIC OF	13,767	50,118	264.04	142,965	107,085	-25.10
TAIWAN	25,131	12,788	-49.11	458,448	340,248	-25.78
CHINA	7,459	11,491	54.06	32,241	46,291	43.58
MACAU	6,377	891	-86.03	42,511	185	-99.56
PAPUA NEW GUINEA	0	157	-	0	142	-
THAILAND	3,831	14,161	269.64	9,104	10,320	13.36
SINGAPORE	97,172	70,453	-27.50	1,030,864	1,707,183	65.61
PHILIPPINES	2,073	2,529	22.00	13,671	2,546	-81.38
MALAYSIA	43,343	79,113	82.53	154,366	130,378	-15.54
CAMBODIA	248	0	-100.00	332	0	-100.00
BRUNEI DARUSSALAM	936	18,274	1,852.35	7,090	8,549	20.58
VIET NAM	65	272	318.46	65	2,400	3,592.31
MALDIVES	455	157	-65.49	1,396	3,004	115.19
INDIA	9,280	2,618	-71.79	22,532	16,100	-28.55
PAKISTAN	0	80	-	0	70	-
SRI LANKA	951	893	-6.10	831	480	-42.24
IRAN (ISLAMIC REPUBLIC OF)	5,662	11,711	106.84	13,630	37,900	178.06
SAUDI ARABIA	51,713	8,709	-83.16	43,092	14,741	-65.79
ISRAEL	530	347	-34.53	1,393	1,166	-16.30
KUWAIT	4,935	642	-86.99	29,764	5,950	-80.01
LEBANON	420	1,890	350.00	488	10,174	1,984.84
YEMEN	156	0	-100.00	257	0	-100.00
OMAN	0	77	-	0	510	-
SYRIA ARAB REPUBLIC	140	0	-100.00	900	0	-100.00
TURKEY	129,672	53,520	-58.73	190,681	106,862	-43.96
UNITED ARAB EMIRATES	9,074	2,627	-71.05	46,625	15,545	-66.66

TABEL 5. PERKEMBANGAN EKSPOR INDONESIA MENURUT KOMODITI DAN NEGARA TUJUAN

JENIS BARANG	BERAT BERSIH (KG)		PERUB	NILAI FOB (US \$)		PERUB
	JAN-AGT 2008	JAN-AGT 2009	%	JAN-AGT 2008	JAN-AGT 2009	%
	(1)	(2)	(3)	(4)	(5)	(6)
QATAR	16	0	-100.00	22	0	-100.00
BAHRAIN	472	140	-70.34	1,353	201	-85.14
CYPRUS	21,347	0	-100.00	7,743	0	-100.00
EGYPT	1,124	2,743	144.04	10,507	38,665	267.99
MOROCCO	791	1,686	113.15	771	2,761	258.11
TUNISIA	20,000	925	-95.38	10,000	7,350	-26.50
SUDAN	10,125	0	-100.00	24,920	0	-100.00
NAMIBIA	11	0	-100.00	100	0	-100.00
TANZANIA, UNITED REPUBLIC OF	172	0	-100.00	117	0	-100.00
MADAGASCAR	239	565	136.40	1,126	1,158	2.84
KENYA	107	44	-58.88	53	84	58.49
REUNION	6,866	9,866	43.69	13,155	18,248	38.72
MOZAMBIQUE	36	3,795	10,441.67	92	9,635	10,372.83
ANGOLA	0	1,967	-	0	1,899	-
CONGO	0	643	-	0	4,182	-
NIGERIA	0	3	-	0	18	-
GABON	275	1,554	465.09	1,401	3,341	138.47
COTE D'IVOIRE	261	20	-92.34	409	62	-84.84
SENEGAL	22,316	0	-100.00	20,000	0	-100.00
BENIN	0	55	-	0	290	-
SEYCHELLES	245	345	40.82	477	408	-14.47
SOUTH AFRICA	21,243	7,558	-64.42	25,914	12,052	-53.49
MAURITIUS	10,860	10,517	-3.16	31,370	32,141	2.46
VIRGIN ISLANDS (BRITISH)	1,301	32	-97.54	1,194	216	-81.91
AUSTRALIA	152,919	106,482	-30.37	338,347	243,418	-28.06
NEW ZEALAND	26,202	5,543	-78.85	39,679	11,866	-70.10
GUAM	1,076	1,490	38.48	2,328	3,097	33.03
PALAU	87	0	-100.00	147	0	-100.00
NEW CALEDONIA	10,950	13,415	22.51	21,776	31,459	44.47
SAINT VINCENT AND THE GRENAD	0	371	-	0	387	-
VANUATU	2,604	221	-91.51	2,089	268	-87.17
WALLIS AND FUTUNA ISLANDS	580	22	-96.21	2,030	41	-97.98
COOK ISLANDS	0	206	-	0	586	-
FIJI	1,597	1,158	-27.49	1,931	1,358	-29.67
SAMOA	737	1,154	56.58	1,476	299	-79.74
SOLOMON ISLANDS	3,115	23	-99.26	8,307	704	-91.53
TONGA	554	0	-100.00	590	0	-100.00
EAST TIMOR	525	3,825	628.57	700	1,955	179.29
UNITED STATES	136,195	170,701	25.34	519,132	534,987	3.05
CANADA	19,866	23,395	17.76	50,782	64,897	27.80
MEXICO	2,774	732	-73.61	2,240	2,020	-9.82
GUATEMALA	2,061	0	-100.00	5,439	0	-100.00
NICARAGUA	297	0	-100.00	403	0	-100.00
PANAMA	2,300	145	-93.70	4,251	116	-97.27
CHILE	1,806	759	-57.97	1,698	1,076	-36.63
VENEZUELA	243	1,239	409.88	932	2,844	205.15
ARGENTINA	939	83	-91.16	2,369	3,348	41.33
BRAZIL	2,574	3,309	28.55	184,766	250,251	35.44
COLOMBIA	3,625	7,925	118.62	5,480	8,351	52.39
URUGUAY	197	0	-100.00	293	0	-100.00
PERU	0	1,485	-	0	944	-
TRINIDAD AND TOBAGO	629	236	-62.48	1,148	1,333	16.11
BAHAMAS	23	0	-100.00	17	0	-100.00
JAMAICA	34	472	1,288.24	50	573	1,046.00
PUERTO RICO	2,102	149	-92.91	2,210	835	-62.22
DOMINICAN REPUBLIC	6,851	843	-87.70	35,670	1,256	-96.48
COSTA RICA	400	5	-98.75	485	22	-95.46
HAITI	0	2,341	-	0	4,469	-
BARBADOS	0	70	-	0	95	-
ANTIGUA AND BARBUDA	0	118	-	0	140	-
ARUBA	33	34	3.03	950	80	-91.58
BERMUDA	0	70	-	0	300	-
CAYMAN ISLANDS	1,043	0	-100.00	401	0	-100.00
DOMINICA	0	437	-	0	817	-
FRENCH GUIANA	1,751	933	-46.72	3,644	1,048	-71.24
FRENCH POLYNESIA	14,128	7,370	-47.83	19,039	9,539	-49.90
GRENADA	133	0	-100.00	893	0	-100.00
MARTINIQUE	219	1,300	493.61	1,089	1,879	72.54
NETHERLANDS ANTILLES	1,451	1,264	-12.89	3,731	3,173	-14.96
TURKS AND CAICOS ISLANDS	0	39	-	0	10	-
GUADELOUPE	1,512	3,389	124.14	3,536	10,058	184.45
SAINT KITTS AND NEVIS	244	0	-100.00	363	0	-100.00
UNITED KINGDOM	20,104	17,244	-14.23	67,580	187,827	177.93
NETHERLANDS	175,610	143,822	-18.10	599,885	532,397	-11.25
FRANCE	112,180	91,753	-18.21	420,310	319,701	-23.94
GERMANY, FED. REP. OF	42,815	47,955	12.01	157,059	114,569	-27.05
AUSTRIA	3,765	5,664	50.44	6,799	21,086	210.13

TABEL 5. PERKEMBANGAN EKSPOR INDONESIA MENURUT KOMODITI DAN NEGARA TUJUAN

JENIS BARANG	BERAT BERSIH (KG)		PERUB	NILAI FOB (US \$)		PERUB
	JAN-AGT 2008	JAN-AGT 2009	%	JAN-AGT 2008	JAN-AGT 2009	%
	(1)	(2)	(3)	(4)	(5)	(6)
BELGIUM	47,420	61,440	29.57	127,615	122,914	-3.68
SWITZERLAND	2,612	4,207	61.06	13,301	8,880	-33.24
MONACO	94	0	-100.00	330	0	-100.00
DENMARK	2,878	6,861	138.39	3,597	23,869	563.58
NORWAY	773	124	-83.96	455,497	1,926	-99.58
SWEDEN	1,585	2,142	35.14	9,965	3,908	-60.78
FINLAND	524	118	-77.48	1,124	192	-82.92
IRELAND	13,912	689	-95.05	47,835	385	-99.20
ITALY	136,898	114,185	-16.59	351,449	290,958	-17.21
SPAIN	107,619	91,077	-15.37	217,223	297,484	36.95
PORTUGAL	12,597	6,571	-47.84	21,677	3,117	-85.62
GREECE	4,498	5,353	19.01	17,391	9,974	-42.65
ANDORRA	15	0	-100.00	7	0	-100.00
DEMOCRATIC REPUBLIC OF THE C	0	193	-	0	614	-
HUNGARY	4,801	6,567	36.78	7,650	6,287	-17.82
POLAND	3,200	1,346	-57.94	5,537	11,183	101.97
ROMANIA	1,512	3,249	114.88	14,053	15,030	6.95
BULGARIA	57	0	-100.00	56	0	-100.00
YUGOSLAVIA	6,417	0	-100.00	856	0	-100.00
ALBANIA	286	0	-100.00	430	0	-100.00
UKRAINE	377	1,178	212.47	537	1,740	224.02
LITHUANIA	3	306	10,100.00	2	908	45,300.00
LATVIA	0	6,194	-	0	45,680	-
ESTONIA	273	44	-83.88	2,137	195	-90.88
CROATIA	4,967	5,641	13.57	11,075	13,276	19.87
MALTA	897	10	-98.89	2,878	130	-95.48
SLOVAKIA	314	0	-100.00	591	0	-100.00
SLOVENIA	249	2,108	746.59	209	3,110	1,388.04
CZECH REPUBLIC	305	2,674	776.72	2,641	5,199	96.86
SOUTH GEORGIA AND THE SOUTH	312	0	-100.00	267	0	-100.00
RUSSIA FEDERATION	3,277	468	-85.72	6,393	1,349	-78.90
<b>LAINNYA</b>	<b>3,096</b>	<b>2,059</b>	<b>-33.49</b>	<b>11,555</b>	<b>1,260</b>	<b>-89.10</b>
CHINA	2,073	226	-89.10	7,250	677	-90.66
SINGAPORE	910	0	-100.00	4,300	0	-100.00
MALAYSIA	113	0	-100.00	5	0	-100.00
EAST TIMOR	0	1,833	-	0	583	-
<b>TOTAL EKSPOR</b>	<b>245,033,754,663</b>	<b>221,291,780,634</b>	<b>-9.69</b>	<b>95,391,125,608</b>	<b>70,301,288,748</b>	<b>-26.30</b>